LASER CLASS. 3170/3175 LASER CLASS. 3175MS PARTS CATALOG

REVISION 0

LASER CLASS 3170	H12-1612	120V	US
LASER CLASS 3175	H12-1622	120V	US
LASER CLASS 3175MS	H12-1682	120V	US
VERIFICATION STAMP UNIT1	H12-3162		
YELLOW INK TO REFILL	H12-3372		
FOR VERIFICATION STAMP			58
HANDSET KIT L7	H12-3472		
OPTION MEMORY VII (4MB)	H11-4721		
DUAL-LINE UPGRADE KIT II	H11-5502		
PRINTER BOARD I	H11-5512		
Adobe PostScript 3 Module I	H11-5532		
DUPLEX UNIT DU-52	R73-5004		
ENVELOPE FEEDER EF-52	R73-5005		
PAPER FEED UNIT PF-52	R73-5006		



HY8-39AM-000

SEPT. 1999

CANON LASER CLASS 3170/3175/3175MS SEPT. 1999 PRINTED IN JAPAN (IMPRIME AU JAPON)

COPYRIGHT © 1999 CANON INC.

Application

This manual has been issued by Canon Inc. for qualified persons to learn technical theory, installation, maintenance, and repair of products. This manual covers all localities where the products are sold. For this reason, there may be information in this manual that does not apply to your locality.

Corrections

This manual may contain technical inaccuracies or typographical errors due to improvements or changes in products. When changes occur in applicable products or in the content of this manual, Canon will release technical information as the need arises. In the event of major changes in the contents of this manual over a long or short period, Canon will issue a new editions of this manual.

The following paragraph does not apply to any countries where such provisions are inconsistent with local law.

Trademarks

The product names and company names described in this manual are the registered trademarks of the individual companies.

Copyright

This manual is copyrighted with all rights reserved. Under the copyright laws, this manual may not be copied, reproduced or translated into another language, in whole or in part, without the written consent of Canon Inc.

Copyright © 1999 by Canon Inc. CANON INC. Consumer Imaging Products Quality Assurance Dept. 1 5-1 Hakusan 7-Chome, Toride-city, Ibaraki 302-8501, Japan

DTP System

The data contained on this manual were created using Apple Macintosh[®] computers. Document creation and page layout were performed using Adobe[®] PageMaker[®] 6.5J. Logos and illustrations were created using Macromedia[®] FreeHand 8.0J.

PARTS CATALOG OUTLINE

In addition to the main facsimile body, the LASER CLASS 3170/3175/3175MS has options which are used especially for facsimile and options which are used in common with LBP. Because of this, this parts catalog is divided as shown below.

Part 1: Facsimile and Special Facsimile Options

These are listed in the LASER CLASS 3170/3175/3175MS and Special Options parts catalog. They are product whose product numbers begin with the letter "H."

Part 2: Options Common to LBP

These are appended for reference to the options parts catalog for LBP products which can be used with the LASER CLASS 3170/3175/3175MS.


They are products whose product numbers begin with the letter "R."


The Product No.'s are listed on a table. Please check the Product No., and refer to that particular part.





Part 1 Facsimile and Special Facsimile Options





I. CONTENTS

- 1. ILLUSTRATION INDEX
- 2. PARTS'LAYOUT & PARTS LIST
- 3. TOOL
- 4, LUBRICATIONS
- 5. GUIDE TO REPLACEMENT
- 6. NUMERICAL INDEX

II. ABOUT THIS MANUAL

1. ILLUSTRATION INDEX

For illustration index, the parts layout illustrations in this parts catalog are listed in abbreviated form in order of illustration number to identify the pages they appear on. To find an illustration of a part, see the ILLUSTRATION INDEX.

2. PARTS LAYOUT & PARTS LIST

Parts layout illustration

a) Parts search

Find a part from the parts layout illustration and find its key number from the parts list to identify the part number and name.

Further, screws, nuts, washers, grip rings, pins and spacers are mentioned in the parts list.

Note: If parts have the same or similar shape but different specifications, their key number is assigned to several part numbers and names in the parts list.

b) Parts replacement procedure

The parts layout illustrations are arranged according to the disassembly procedure of the product. When a unit in the illustration can be disassemble further, a reference illustration page of the disassembly will be included.

Parts where grease is to be applied are displayed as "Lubrication". When replacing parts, or if grease has accidentally been wiped off, refer to "4". (Lubrications), and reapply the grease.

The parts require carefully work are marked "See page 5-x". So refer to the corresponded page "5". (GUIDE TO REPLACEMENT).

The letters (A , B etc.) in the illustration indicate the connection locations of cables and screws.

Parts list

a) FIGURE & KEY No.

The FIGURE & KEY No. column corresponds to the key numbers assigned to the parts in the parts layout illustration.

It also corresponds to the part locations printed on the PC board.

b) PART NUMBER

The PART NUMBER column gives the part numbers corresponding to the key numbers. To order a part, indicate the part number clearly, Note: Parts marked NPN are not service parts.

c) RANK

The service parts with N in the RANK column are order parts.

d) QTY

The QTY column gives the number of parts in the corresponding components layout illustration.

e) DESCRIPTION

The DESCRIPTION column gives the part names in English. To order a part, indicate the part name, too.

3. TOOL

This is a list of tools used for servicing products.

4. LUBRICATIONS

Where grease is to be applied in order to allow moving parts to work smoothly, and to increase conductivity, the type and amount of grease to be used will be mentioned.

5. GUIDE TO REPLACEMENT

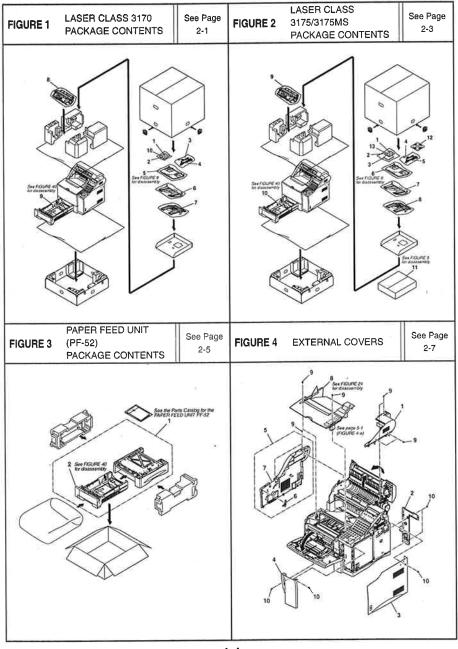
Explains the special cares and cautions for the parts replacement.

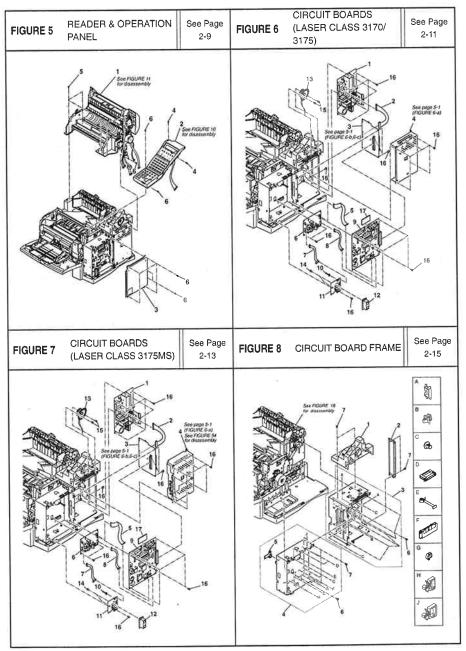
6. NUMERICAL INDEX

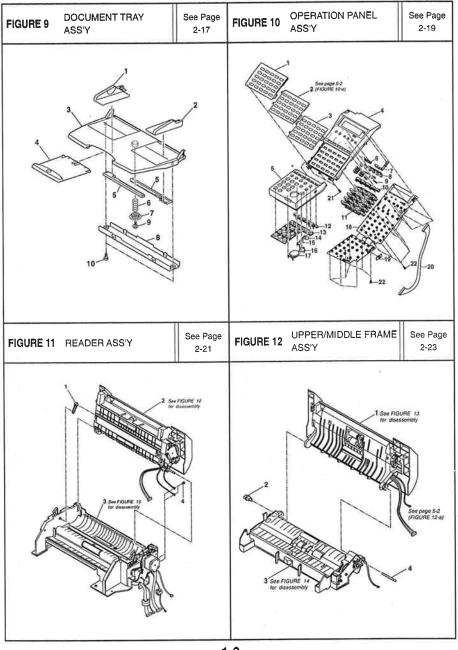
All the parts listed in this parts catalog are arranged in order of part number. You can identify part locations and names from the NUMERICAL INDEX.

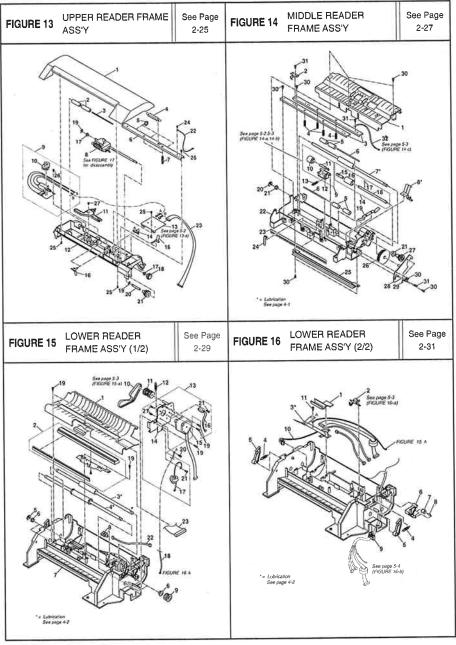
This page intentionally left blank

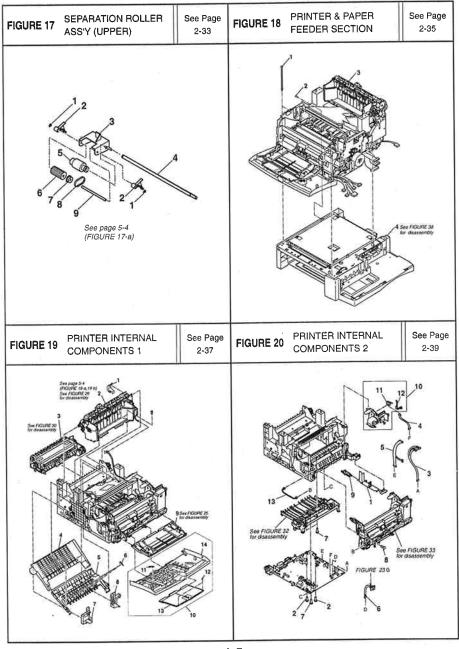
1. ILLUSTRATION INDEX

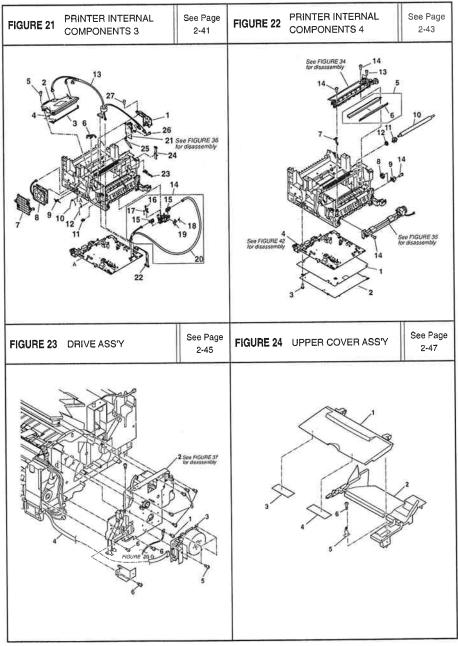


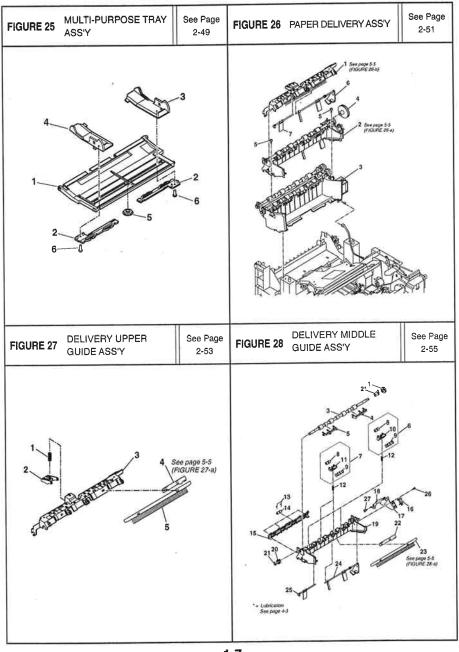


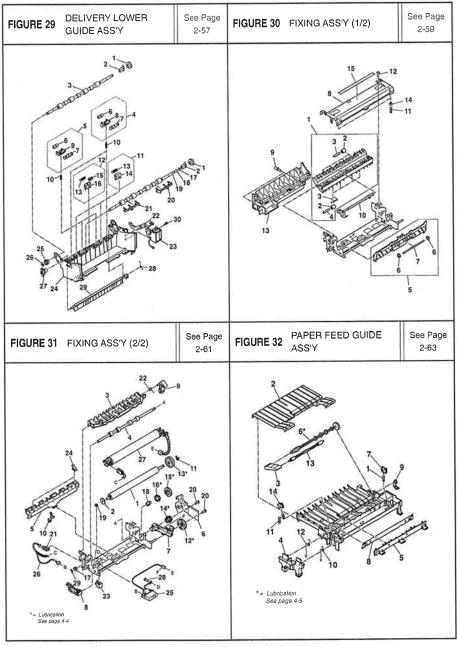


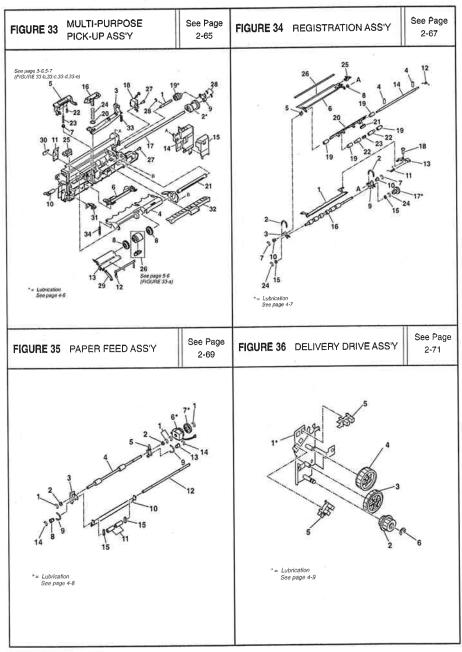


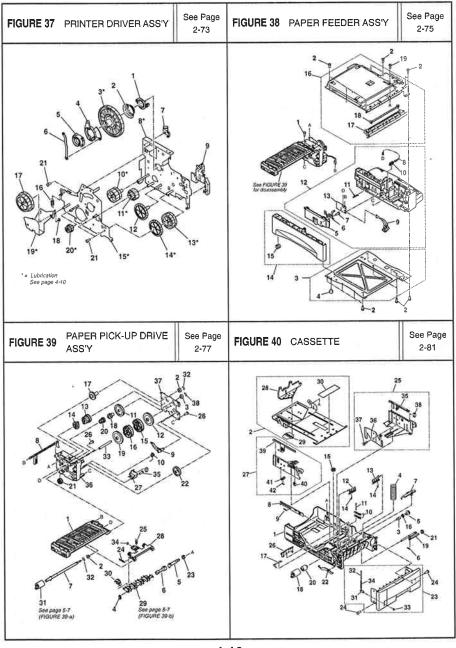




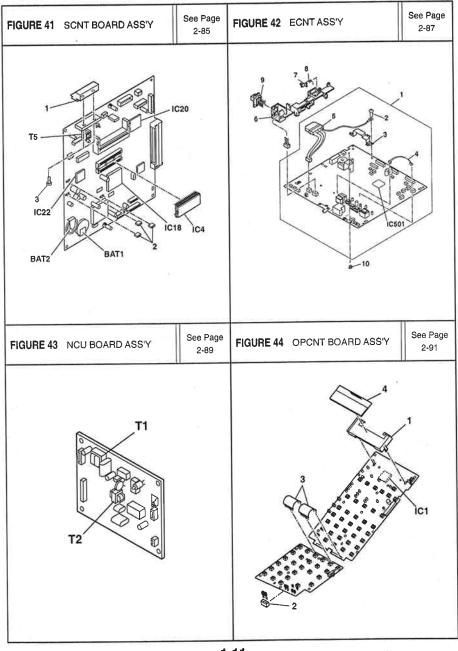


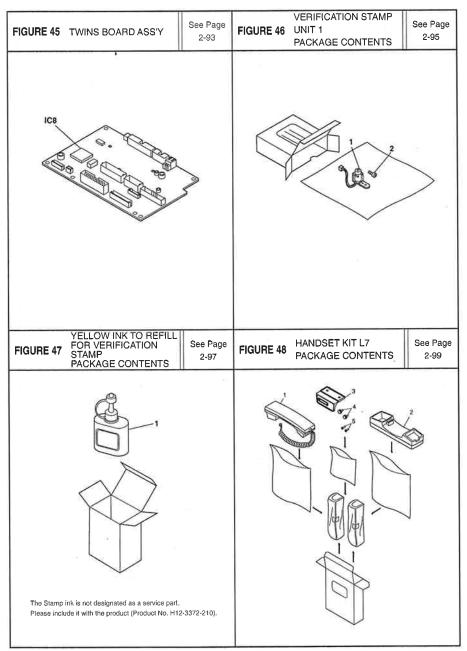


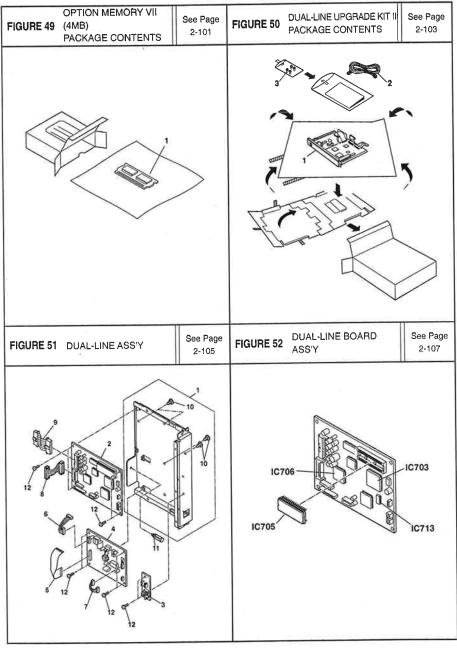




٠







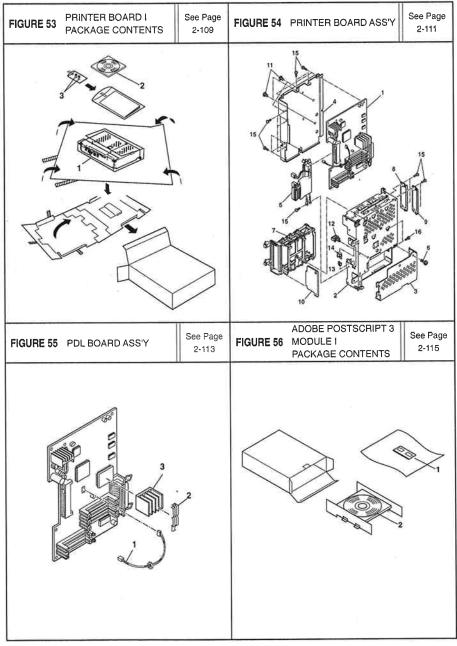
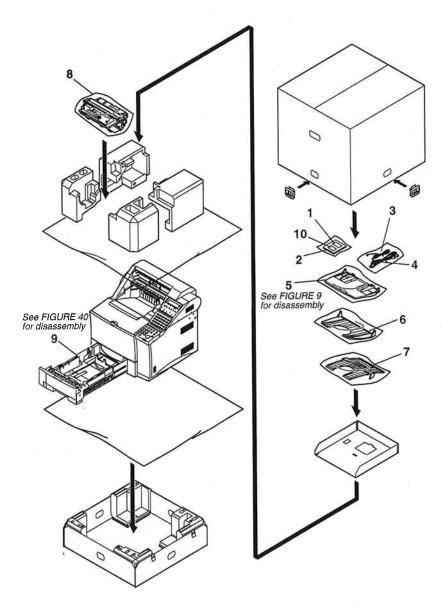


FIGURE 57 TOOLS	See Page 3-1	
	72	
AOR. GEFTA	75	
) '	
*		

This page intentionally left blank

2. PARTS LAYOUT & PARTS LIST

FIGURE 1 LASER CLASS 3170 PACKAGE CONTENTS



LASER CLASS 3170/3175/3175MS 2.PARTS LAYOUT & PARTS LIST

FIGURE & KEY No.	PART No.	RANK	Q T Y	DESCRIPTION	REMARKS
1 - 1	HB1-4357-000		2	LABEL, DESTINATION	
2	HT1-2134-000	N	1	USER'S GUIDE, FACSIMILE (ENG)	
3	HH2-2830-000			CORD, MODULAR, 2W	
4	RH2-5263-000			CORD, POWER	
5	HG5-1932-000		1	DOCUMENT TRAY ASS'Y	
6	HB1-3856-000		1	TRAY, DOCUMENT EXIT	
7	HG5-1915-000		1	RECORDING PAPER TRAY ASS'Y	
8	NPN		1	FX6 TONER CARTRIDGE	
9	NPN		1	CASSETTE	
10	HB1-3957-000		1	LABEL, TRAY	

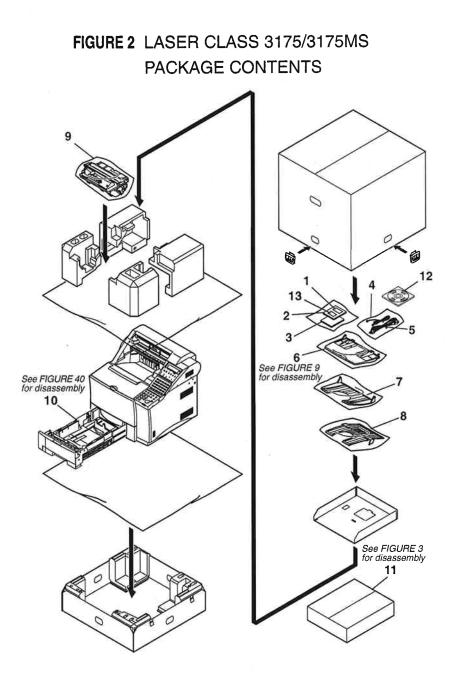


FIGURE & KEY No.	PART No.	R A N K	Q T Y	DESCRIPTION	REMARKS
2 • 1	HB1-4357-000			LABEL, DESTINATION	
2	HT1-2134-000	N	1	USER'S GUIDE, FACSIMILE (ENG)	
3	HT1-2135-000	N	1	USER'S GUIDE, PRINTER(ENG)	LASER CLASS 3175MS
4	HH2-2830-000		1	CORD, MODULAR, 2W	
5	RH2-5263-000		1	CORD, POWER	
6	HG5-1932-000		1	DOCUMENT TRAY ASS'Y	
7	HB1-3856-000		1	TRAY, DOCUMENT EXIT	
8	HG5-1915-000		1	RECORDING PAPER TRAY ASS'Y	
9	NPN		1	FX6 TONER CARTRIDGE	
10	NPN		1	CASSETTE	
	NPN		1	PAPER FEED UNIT (PF-52)	
12	HH4-3313-000	N	1	CD-ROM, DRIVER SOFTWARE	LASER CLASS 3175MS
13	HB1-3957-000		1	LABEL, TRAY	

LASER CLASS 3170/3175/3175MS 2.PARTS LAYOUT & PARTS LIST

FIGURE 3 PAPER FEED UNIT (PF-52) PACKAGE CONTENTS

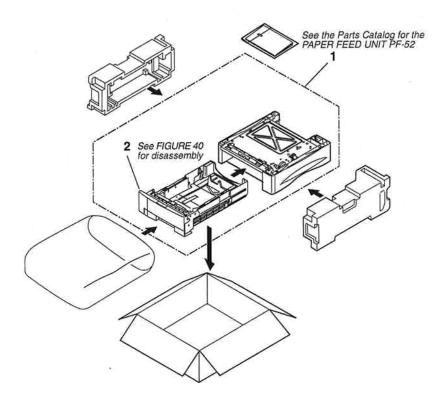


FIGURE & KEY No.	PART No.	R A N K	Q T Y	DESCRIPTION	REMARKS
3 - 1	NPN			PAPER FEED UNIT (PF-52)	
2	NPN		1	CASSETTE	
	1				
~					
			-		

FIGURE 4 EXTERNAL COVERS

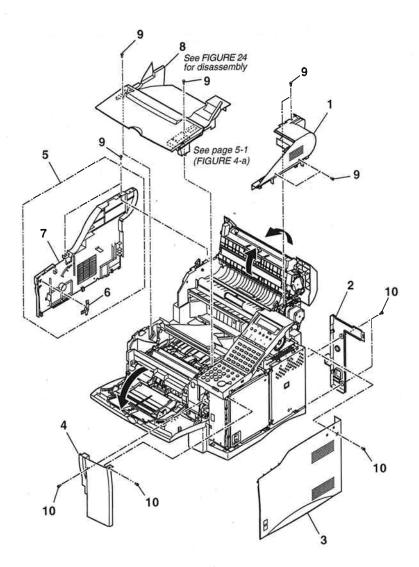


FIGURE & KEY No.	PART No.	R A N K	Q T Y	DESCRIPTION	REMARKS
4 - 1	HB1-3824-000		1	COVER, READ MOTER	
2	HB1-3820-000		1	COVER, REAR	
3	HB1-3818-000		াৰ	COVER, RIGHT	
4	HB1-3768-000		1	COVER, FRONT RIGHT	LASER CLASS 3170/3175
	HB1-3952-000		1	COVER, FRONT RIGHT	LASER CLASS 3175MS
5	HG5-1922-000		1	LEFT COVER ASS'Y	
6	HB1-3823-000		1	LOCK, PLATE	
7	NPN		1	COVER, LEFT	
8	HG5-1921-000		1	UPPER COVER ASS'Y	
9	XA9-0780-000		8	SCREW, M4X12	
10	XB1-2300-607		5	SCREW, BH3X6(S)	
		•			
					,

FIGURE 5 READER & OPERATION PANEL

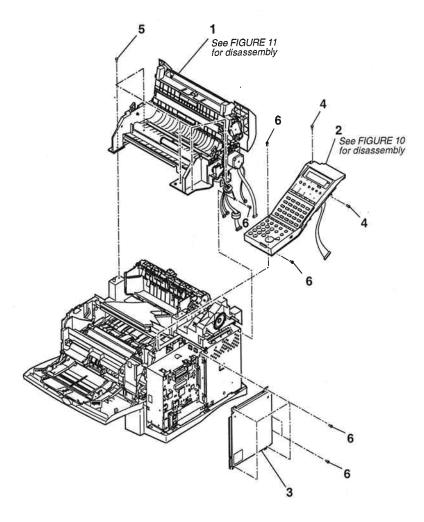


FIGURE & KEY No.	PART No.	R A N K	Q T Y	DESCRIPTION	REMARKS
5 - 1	NPN	1	1	READER ASS'Y	
2	HG5-1923-000			OPERATION PANEL ASS'Y	
3	NPN		1	COVER, SCNT SHIELD	
4	XA9-0780-000		2	SCREW, M4X12	
5	XA9-0870-000		5	SCREW, M4X10	
6	XB1-2300-607		9	SCREW, BH3X6(S)	
					0
	10				
	22				
		-			
	_				

FIGURE 6 CIRCUIT BOARDS (LASER CLASS 3170/3175)

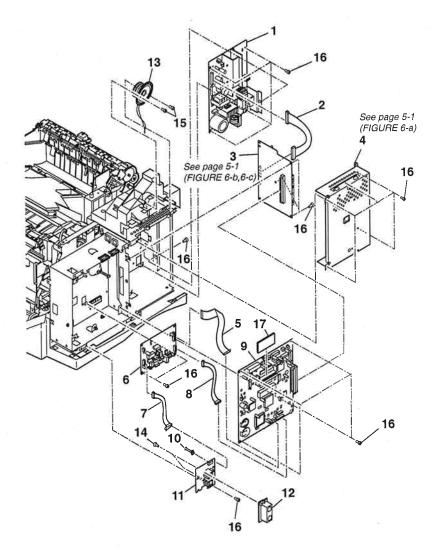


FIGURE & KEY No.	PART No.	RANK	Q T Y	DESCRIPTION	REMARKS
6 - 1	HH3-5343-000		1	POWER SUPPLY UNIT	
2	HH2-2892-000		1	CABLE WITH CONNECTOR, 15P	
3	HG5-1946-000		- 1	TWINS BOARD ASS'Y	
4	NPN		1	COVER, SHIELD 1	
5	HH2-2905-000		1	CABLE, FLAT, 23P	
6	HG5-2042-000		1	NCU BOARD ASS'Y	
7	HH2-2907-000		1	CABLE WITH CONNECTOR, 5P	
8	HH2-2906-000		1	CABLE WITH CONNECTOR, 6P	
9	HG5-1952-000		1	SCNT BOARD ASS'Y	
10	VT2-5167-018		1	SPACER	
	HG5-1947-000		1	MODULAR BOARD ASS'Y	
12	HB1-3780-000		1	HOLDER, MODULAR	
13	HH7-2378-000		1	SPEAKER UNIT	
14	XA9-0591-000		2	SCREW, M3X8	
15	XA9-0476-000		2	SCREW, TP M3X8	
	XB1-2300-607		20	SCREW, BH3X6(S)	
17	HG5-1851-000	N		DRAM BOARD ASS'Y (4M-BYTE)	LASER CLASS 3175
	·				
	, ,				

FIGURE 7 CIRCUIT BOARDS (LASER CLASS 3175MS)

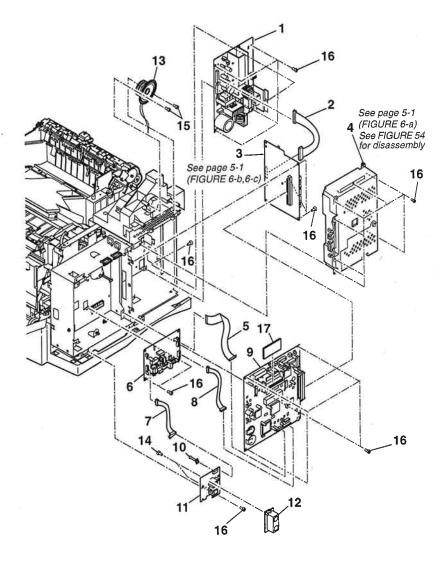
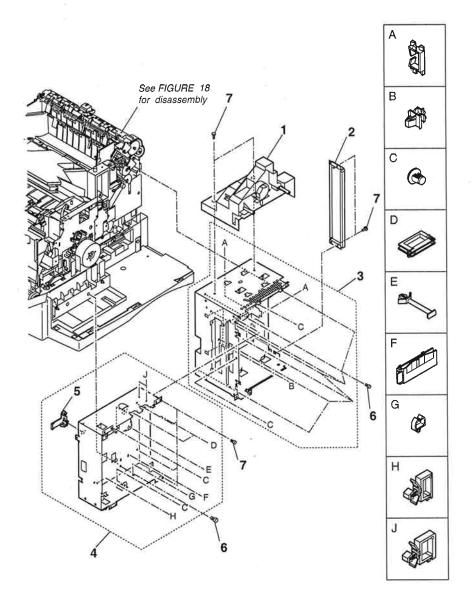


FIGURE & KEY No.	PART No.	RANK	Q T Y	DESCRIPTION	REMARKS
7 - 1	HH3-5343-000		1	POWER SUPPLY UNIT	
2	HH2-2892-000		1	CABLE WITH CONNECTOR, 15P	
3	HG5-1946-000		া	TWINS BOARD ASS'Y	
4	NPN		<u>a</u>	PRINTER BOARD ASS'Y	
5	HH2-2905-000		1	CABLE, FLAT, 23P	
6	HG5-2042-000		1	NCU BOARD ASS'Y	
7	HH2-2907-000		1	CABLE WITH CONNECTOR, 5P	
8	HH2-2906-000		1	CABLE WITH CONNECTOR, 6P	
9	HG5-1952-000		1	SCNT BOARD ASS'Y	
10	VT2-5167-018		1	SPACER	
	HG5-1947-000		1	MODULAR BOARD ASS'Y	
12	HB1-3780-000		1	HOLDER, MODULAR	
13	HH7-2378-000		1	SPEAKER UNIT	
14	XA9-0591-000		2	SCREW, M3X8	
15	XA9-0476-000		2	SCREW, TP M3X8	
16	XB1-2300-607		22	SCREW, BH3X6(S)	
17	HG5-1851-000	N	1	DRAM BOARD ASS'Y (4M-BYTE)	
				*	
			1		
			L .		
		1			
	Č				

FIGURE 8 CIRCUIT BOARD FRAME



LASER CLASS 3170/3175/3175MS 2.PARTS LAYOUT & PARTS LIST

FIGURE & KEY No.	PART No.	R A N K	Q T Y	DESCRIPTION	REMARKS
8 - 1	HB1-3767-000		1	MOUNT, READ MOTOR	
2	NPN		31	COVER, SHIELD 2	
3	NPN		1	METAL FRAME ASS'Y	
4	NPN		1	METAL FRAME ASS'Y	
5	HB1-3821-000		1	LOCK, COVER	
6	XA9-0870-000		8	SCREW, M4X10	
7	XB1-2300-607		8	SCREW, BH3X6(S)	
A	WT2-5070-000		2	CLIP, CABLE	
В	WT2-5632-000		2	HOLDER, PCB	
С	VT2-5027-006		4	SPACER	
D	WT2-5031-000		2	CLIP, CABLE	
Е	VT2-5167-018		1	SPACER	
F	WT2-5633-000		1	CLIP, FLAT CABLE	
G	WT2-5026-000	1	1	CLIP, CABLE	
н	WT2-0317-000		1	CLIP, CABLE	
	WT2-5018-000		2	CLIP, CABLE	
				-	

FIGURE 9 DOCUMENT TRAY ASS'Y

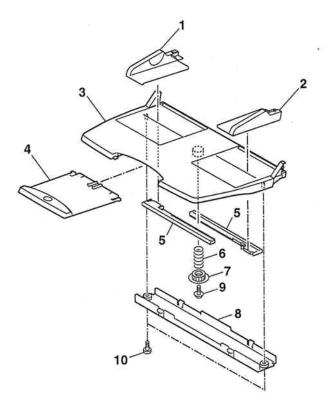


FIGURE & KEY No.	PART No.	RANK	Q T Y	DESCRIPTION	REMARKS
9 • 1	NPN	1	1	GUIDE, DOCUMENT, LEFT	
2	NPN		1	GUIDE, DOCUMENT, RIGHT	
3	NPN		1	TRAY, DOCUMENT	-
4	HB1-3878-000		1	TRAY, EXTENSION	
5	NPN		2	PLATE, RACK, DOCUMENT GUIDE	
6	NPN		1	SPRING	
7	NPN		1	PINION, 16T	12.
8	NPN		1	COVER, DOCUMENT GUIDE	
9	NPN		- 1	SCREW, TP, PH3X6	
10	NPN		2	SCREW, M3X8	

FIGURE 10 OPERATION PANEL ASS'Y

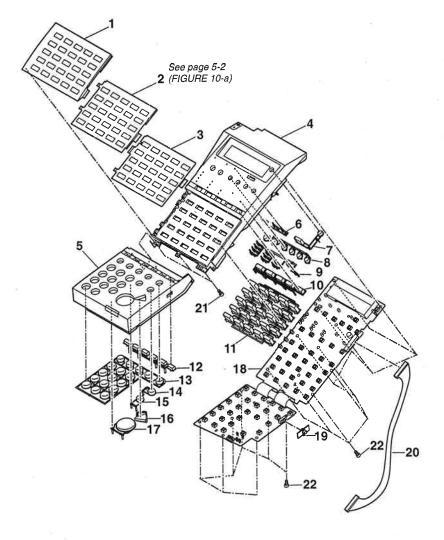


FIGURE & KEY No.	PART No.	R A N K	Q T Y	DESCRIPTION	REMARKS
10-1	HB1-3834-000		1	COVER, "ONE-TOUCH DIAL 1"	
2	HB1-3835-000		1	COVER, "ONE-TOUCH DIAL 2"	
3	HB1-3836-000		1	COVER, "ONE-TOUCH DIAL 3"	
4	NPN		1	COVER, OPERATION PANEL 1	
5	NPN		1	COVER, OPERATION PANEL 2	
6	HB1-3848-000		1	COVER, INDICATOR 2	
7	HB1-3845-000		1	KEY TOP, "ESS"	
8	HB1-3846-000		1	KEY TOP, "PRINTER"	
9	HB1-3847-000		1	COVER, INDICATOR 1	
10	HB1-3841-000		1	KEY TOP, "FUNCTION 1"	
	HB1-3837-000		1	KEY TOP, "ONE-TOUCH DIAL"	
12	HB1-3842-000		1	KEY TOP, "FUNCTION 2"	
13	HB1-3838-000		1	KEY TOP, "DIAL"	
14	HB1-3843-000		1	KEY TOP, "COPY"	~
15	HB1-3844-000		1	KEY TOP, "CLEAR"	
16	HB1-3840-000		1	KEY TOP, "STOP"	
17	HB1-3839-000		1	KEY TOP, "START"	
18	HG5-1907-000		1	OPCNT BOARD ASS'Y	
19	HB1-3849-000		1	COVER, VOLUME	
20	HH2-2903-000		1	CABLE WITH CONNECTOR, 18P	
21	XB4-7300-807		3	SCREW, TAP TIGHT, BINDING HEAD	
22	XB4-7260-609		18	SCREW, TAP, BH2.6X6	
	4				
				-	
			+		

FIGURE 11 READER ASS'Y

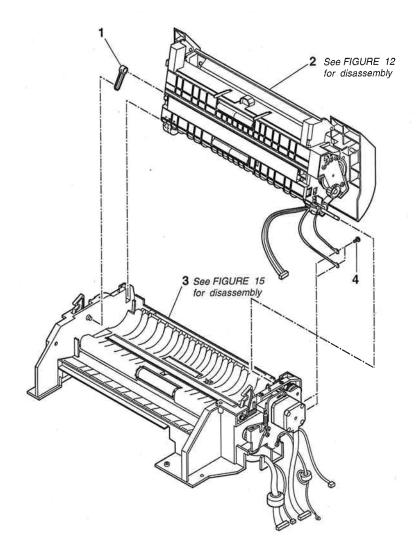


FIGURE & KEY No.	PART No.	RANK	Q T Y	DESCRIPTION	REMARKS
11+1	HB1-0882-000		1	STOPPER, OPERATION PANEL	
2	NPN		1	UPPER/MIDDLE FRAME ASS'Y	
3	NPN		1	LOWER READER FRAME ASS'Y	
4	XB1-2300-607		2	SCREW, BH3X6(S)	
	L				
			-		
°.					
				+	
			1		

FIGURE 12 UPPER/MIDDLE FRAME ASS'Y

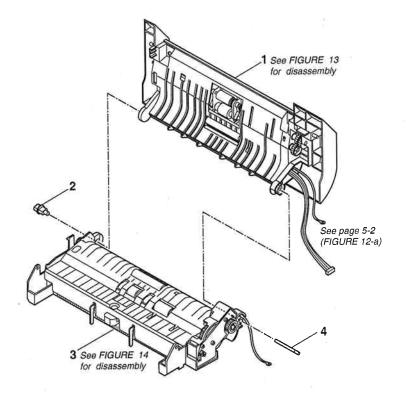


FIGURE & KEY No.	PART No.	R A N K	Q T Y	DESCRIPTION	REMARKS
12 - 1	NPN		1	UPPER READER FRAME ASS'Y	
2	HB1-3868-000		1	SHAFT, LEFT	
3	NPN		1	MIDDLE READER FRAME ASS'Y	
4	HB1-3867-000		1	SHAFT, RIGHT	

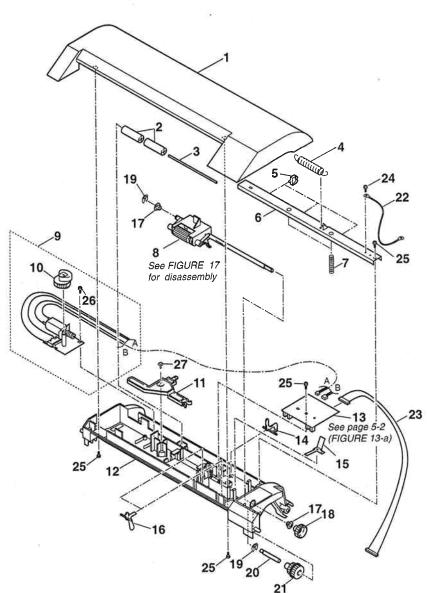
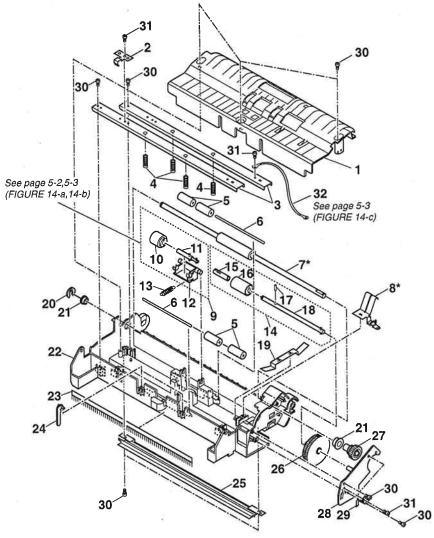


FIGURE 13 UPPER READER FRAME ASS'Y

FIGURE & KEY No.	PART No.	RANK	Q T Y	DESCRIPTION	REMARKS
13 - 1	HB1-3903-000		1	COVER, READER, UPPER	
2	HS5-6025-040		2	ROLLER, BACK UP	
3	NPN		1	SHAFT	
4	HS5-2184-000		1	SPRING	
5	WT2-5026-000		3	CLIP, CABLE	
6	NPN		1	STAY, PRESSURE	
7	HS5-2185-000		2	SPRING	
8	NPN		3	SEPARATION ROLLER ASS'Y(UPPER)	
9	HG5-1938-000		1	SEPARATION MOTOR ASS'Y	
10	HS5-0298-000		1	GEAR, CAM, 50T	
11	HB1-3907-000		1	ARM, SEPARATION ROLLER	
12	HB1-3902-000		1	FRAME, READER, UPPER	
13	HG5-1939-000		1	SENSOR BOARD ASS'Y	
14	HB1-3910-000		1	ARM, DETECTION (DFS)	
15	HB1-3905-000		3	PLATE, GROUNDING	
16	HB1-3904-000		2	ARM, DETECTION (DS/DWS)	
17	FS1-1205-000		2	BUSHING	<u>^</u>
18	H\$5-0299-000		1	GEAR, 25T	
19	FA3-8727-000		2	RETAINING RING	
20	NPN		1	SHAFT	
21	HS5-0300-000	1		GEAR, 21T/22T	
22	HH2-2918-000		1	WIRE, GROUNDING	
23	HH2-2915-000		1	CABLE WITH CONNECTOR, 10P	
24	XB1-2300-607		1	SCREW, BH3X6(S)	
25	XA9-0591-000		4	SCREW, M3X8	
26	XA9-0592-000			SCREW, M4X6	
27	XA9-0476-000			SCREW, TP M3X8	

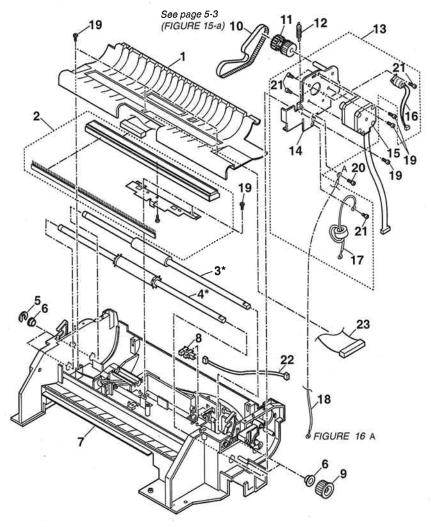
FIGURE 14 MIDDLE READER FRAME ASS'Y



* = Lubrication See page 4-1

FIGURE & KEY No.	PART No.	R A N K	Q T Y	DESCRIPTION	REMARKS
14 - 1	HB1-3883-000		٦	COVER, READER, MIDDLE	
2	HB1-3889-000		1	PLATE, GROUNDING 2	
3	NPN		2	STAY, PRESSURE	
4	HS5-2181-000		4	SPRING	
5	HS5-6025-040		4	ROLLER, BACK UP	11
6	NPN		2	SHAFT	
7	HB1-3884-000		1	ROLLER, DOCUMENT FEED	17. A
8	HB1-3888-000		1	PLATE, GROUNDING 1	
9	HG5-1935-000		3	SEPARATION ROLLER ASS'Y(LOWER)	
10	HB1-3899-000		1	ROLLER, SEPARATION (LOWER)	
11	NPN	22	1	SHAFT, SEPARATION ROLLER	
12	NPN		1	HOLDER, SEPARATION ROLLER	
13	H\$5-2183-000		1	SPRING	
14	HG5-1934-000		1	ADF CONNECTION SHAFT ASS'Y	
15	NPN		1	JOINT	
16	NPN		1	TORQUE LIMITTER	
17	NPN		1	PIN, PARALLEL	· · · · · ·
18	NPN		1	SHAFT, ADF CONNECTION	
19	HB1-3890-000		1	PLATE, GROUNDING 3	
20	FA4-1159-000		1	RETAINING RING	
21	F\$1-1202-000		2	BUSHING, 8MM, NYLON (R), OL-10	
22	HB1-3882-000		្	FRAME, READER, MIDDLE	
23	HB1-3885-000		្រា	ELIMINATOR, STATIC CHARGE	
24	HB1-3887-000		2	ARM, DOCUMENT PRESSURE	
25	HF5-0522-000		1	WHITE SHEET UNIT	
26	HS5-0296-000			GEAR, 431/61T	
27	HS5-0295-000		1	GEAR, 17T	-
28	NPN		1	MOUNT, MIDDLE FRAME GEAR	
29	HB1-3891-000		1	PLATE, GROUNDING 4	
30	XA9-0591-000		10	SCREW, M3X8	
31	XB1-2300-607			SCREW, BH3X6(S)	
32	HH2-2919-000		1	WIRE, GROUNDING	

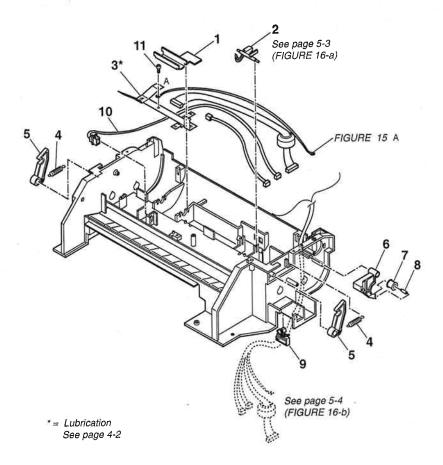
FIGURE 15 LOWER READER FRAME ASS'Y (1/2)



= Lubrication See page 4-2

FIGURE & KEY No.	PART No.	R A N K	Q T Y	DESCRIPTION	REMARKS
15 - 1	HB1-3858-000		1	COVER, READER, LOWER	
2	HG5-1928-000		- 1	CONTACT SENSOR UNIT	J.
3	HB1-3859-000		1	ROLLER, DOCUMENT FEED	
4	HB1-3860-000		1	ROLLER, DOCUMENT EJECT	
5	FA4-1159-000		2	RETAINING RING	
6	FS1-1202-000		4	BUSHING, 8MM, NYLON (R), OL-10	
7	HB1-3857-000		1	FRAME, READER, LOWER	
8	WG8-5362-000		1	PHOTO-INTERRUPTER TLP1241	
9	HS5-3027-000		2	GEAR, 38T	
10	XF2-1616-540		1	BELT, COGGED	
	HS5-0294-000			GEAR, 18T/36T	
12	HS5-2179-000		8	SPRING, BELT TENSION ARM	
13	HG5-1929-000			READ MOTOR ASS'Y	
14	NPN			MOUNT, READ MOTOR	
15	NPN			MOTOR, STEPPING, READER	
				THERMOSTAT	
16	HH7-2377-000			WIRE, GROUNDING	
17	HH2-2921-000		1.3 1	WIRE, GROUNDING	
18	HH2-2920-000		- 8	SCREW, M3X8	
19	XA9-0591-000		- 8		
20	XB1-2300-607			SCREW, BH3X6(S)	
21	XB1-2300-407			SCREW, BH3X4 (S)	
22	HH2-2916-000			CABLE WITH CONNECTOR, 3P	
23	HH2-2914-000		1	CABLE WITH CONNECTOR, 11P	
		177			
	1				
		1			
		_			

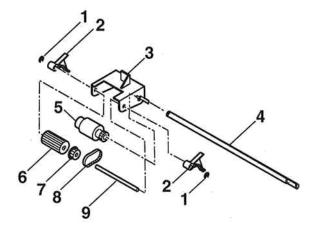
FIGURE 16 LOWER READER FRAME ASS'Y (2/2)



LASER CLASS 3170/3175/3175MS 2.PARTS LAYOUT & PARTS LIST

FIGURE & KEY No.	PART No.	RANK	Q T Y	DESCRIPTION	-	REMARKS
16 - 1	HB1-3865-000		1	HOLDER, CABLE		
2	HB1-3864-000		1	ARM, DETECTION (DES)		
3	HB1-3866-000		1	PLATE, GROUNDING		
4	H\$5-2180-000			SPRING, HOOK		
5	HB1-3863-000		2	ARM, HOOK		
6	HB1-3861-000		1	ARM, BELT TENSION		
7	HS5-6064-000		1	COLLAR, BELT TENSION ARM		
8	HB1-3862-000		1	SHAFT, BELT TENSION ARM		
9	WT2-5018-000		1	CLIP, CABLE		
10	HH2-2917-000		1	CABLE WITH CONNECTOR, 2P		
	XA9-0591-000			SCREW, M3X8		

FIGURE 17 SEPARATION ROLLER ASS'Y (UPPER)



See page 5-4 (FIGURE 17-a)

FIGURE & KEY No.	PART No.	RANK	Q T Y	DESCRIPTION	REMARKS
17 - 1	NPN			RETAINING RING (E-TYPE)	
2	NPN			STOPPER, DOCUMENT	
3	NPN			HOLDER, SEPARATION ROLLER	
4	NPN			SHAFT, SEPARATION ROLLER	
5	HB1-3912-000		1	ROLLER, SEPARATION (UPPER)	
6	HB1-3911-000		1	ROLLER, PICK-UP	
7	NPN		1	PULLEY	
8	NPN		1	BELT, COGGED	
9	NPN		1	SHAFT, PICK-UP ROLLER	
	-	26			
		122	F		
		1			
			1	-	1

FIGURE 18 PRINTER & PAPER FEEDER SECTION

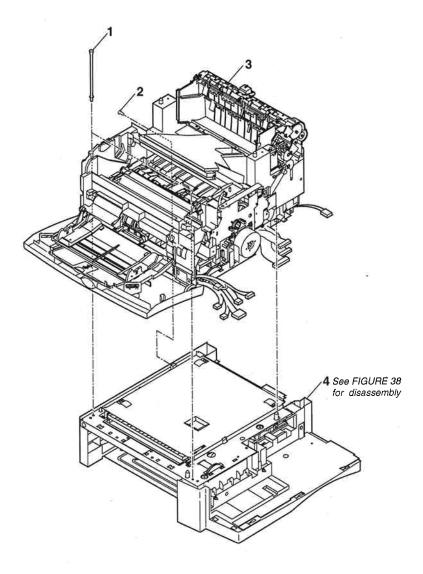


FIGURE & KEY No.	PART No.	R A N K	Q T Y	DESCRIPTION	REMARKS
18-1	RB1-8703-000			SCREW, M4X8.3	
2	XA9-0870-000			SCREW, M4X10	
3	NPN			PRINTER ASS'Y	
4	NPN		1	PAPER FEEDER ASS'Y	
	1				

FIGURE 19 PRINTER INTERNAL COMPONENTS 1

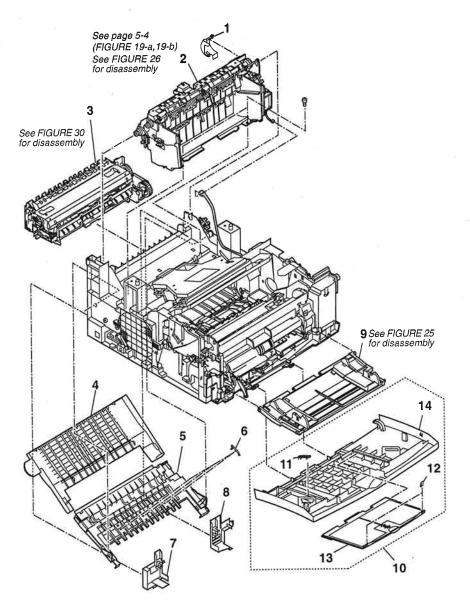
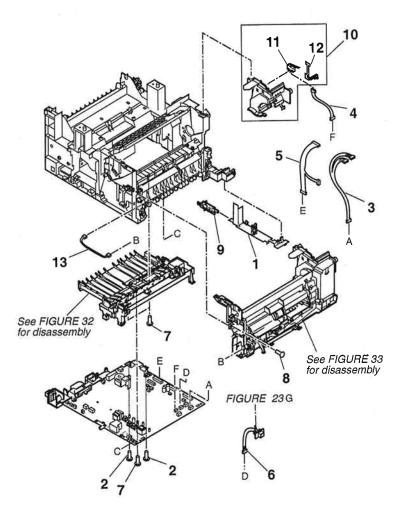


FIGURE & KEY No.	PART No.	RANK	Q T Y	DESCRIPTION	REMARKS
19 - 1	HB1-3806-000		1	COVER, GEAR	
2	NPN		1	PAPER DELIVERY ASS'Y	
3	RG5-2657-000		1	FIXING ASS'Y	
4	HB1-3798-000		1	TRAY, EXTENSION, FACE-UP	
5	HB1-3797-000		- 1	TRAY, FACE-UP	
6	RB1-8990-000		3	RIB, TRAY	
7	RB2-2750-000		1	COVER, REAR, LEFT	
8	RB2-2751-000		1	COVER, REAR, RIGHT	
9	RG5-4537-000		1	MULTI-PURPOSE TRAY ASS'Y	
10	HG5-1920-000		1	FRONT COVER ASS'Y	LASER CLASS 3170
	HG5-1970-000		1	FRONT COVER ASS'Y	LASER CLASS 3175
	HG5-1971-000		1	FRONT COVER ASS'Y	LASER CLASS 3175MS
11	RB1-8764-000		1	DAMPER	
12	RB2-2753-000		2	BLOCK, TRAY	
13	R82-2739-000		3	TRAY, EXTENSION	
14	NPN			COVER, FRONT	

FIGURE 20 PRINTER INTERNAL COMPONENTS 2

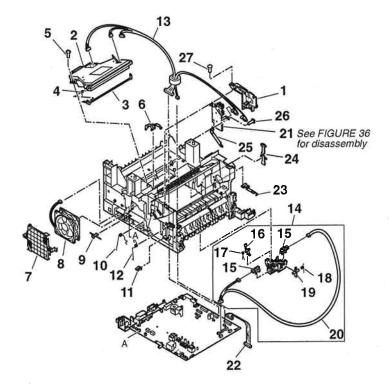


2-39

LASER CLASS 3170/3175/3175MS 2.PARTS LAYOUT & PARTS LIST

FIGURE & KEY No.	PART No.	R A N K	Q T Y	DESCRIPTION	REMARKS
20 - 1	RB1-8704-030		1	HOLDER, CABLE	
2	XA9-0904-000		3	SCREW, M3X6	
3	RG5-3703-000		1	CLUTCH/SOLENOID CABLE	
4	RG5-3705-000		1	DOOR SWITCH CABLE	
5	HH2-2891-000		1	CABLE WITH CONNECTOR, 11P	i
6	RG5-3704-000		1	ENVELOPE FEEDER CABLE	
7	XA9-0870-000		3	SCREW, M4X10	
8	XA9-0780-000		5	SCREW, M4X12	
9	RB1-8712-000		1	HOLDER, CABLE	
10	RG5-2645-000		1	FRONT INNER COVER ASS'Y	
11	WC4-5139-000		1	MICROSWITCH	
12	RB1-8694-000		1	PLATE, GROUNDING	
13	RG5-3700-000		1	MP TRAY PAPER SENSOR CABLE	
	1		6	2 · · · ·	
			- 1		
1					
				-	
		1.			
				+	
				-2	
			1		

FIGURE 21 PRINTER INTERNAL COMPONENTS 3



KEY No.	PART No.	RANK	T Y	DESCRIPTIÓN	REMARKS
21 - 1	RB1-8671-000		1	COVER, FRONT INNER, LEFT	
2	RG9-1371-000		1	LASER/SCANNER ASS'Y	
3	RB1-8699-000		1	SHUTTER, LASER	
4	RB1-8702-000		1	SPRING, TORSION	
5	XA9-0780-000		4	SCREW, M4X12	
6	RB1-8700-000		1	LEVER	
7	RB1-8706-000		1	FILTER, DUST	
8	RH7-1335-000		1	FAN	
9	RB1-8688-000		1	BUTTON, TEST PRINT	
10	RB1-8693-000		1	SPRING, TORSION	
11	RB1-8690-000		1	HOLDER, ANTENNA	
12	RB1+8695-000		1	SPRING, TORSION	
13	RG5-3876-000		1	LASER/SCANNER UNIT CABLE	
14	RG5-2642-000		1	SENSOR ASS'Y	
15	WG8-5382-000		2	PHOTO INTERRUPTER TLP 1242	
16	RB1-8678-000		1	LEVER, SENSOR	
17	RB1-8680-000		1	SPRING, TORSION	
18	RB1-8681-000		1	SPRING, TORSION	
19	RB1-8687-000		1	LEVER, SENSOR	
20	RG5-3706-000		1	PRE-FEED/TOP SENSOR CABLE	
21	HG5-1916-000		- 1	DELIVERY DRIVE ASS'Y	
22	RG5-3710-000		1	PAPER PICK-UP CABLE	
23	RB1-8708-000		1	SPRING, LEAF	
24	RB1-8689-000		1	HOLDER, CABLE	
25	RB1-8827-000		1	SPRING, LEAF	
26	XA9-0870-000			SCREW, M4X10	
27	XA9-0780-000		2	SCREW, M4X12	

FIGURE 22 PRINTER INTERNAL COMPONENTS 4

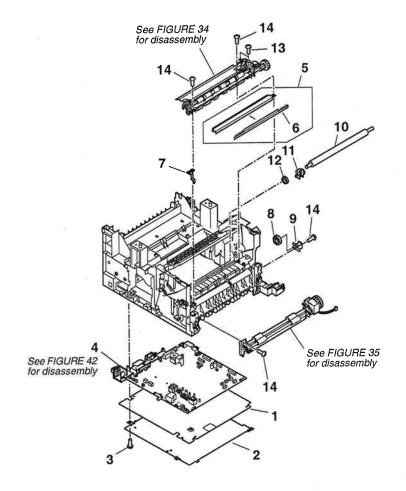
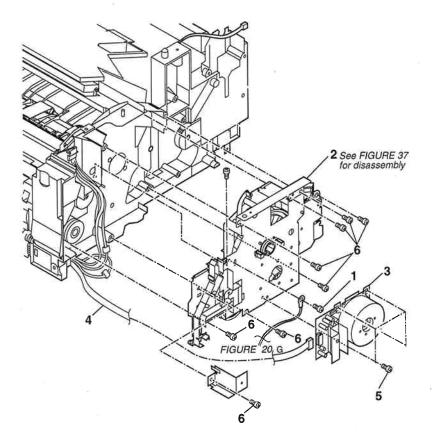


FIGURE & KEY No.	PART No.	RANK	Q T Y	DESCRIPTION	REMARKS
22 - 1	RB1-8838-000		1	SHEET, INSULATION	
2	RB2-2404-000			PLATE, COVER	
3	XA9-0606-000		1	SCREW, M4X10	
4	NPN		1	ECNT ASS'Y	
5	RF5-1867-000		1	GUIDE, TRANSFER	
6	RB1-8677-000		1	BRUSH, STATIC ELIMINATOR	
7	RB1-8747-000		1	SPRING, LEAF	ul
8	RS5-0911-000		1	GEAR, 19T	
9	RF5-2496-000		1	PLATE	
10	RB1-8667-000		1	TR ROLLER	
	RB1-8713-000			BUSHING	
12	RS5-0948-000		1	GEAR, 18T	
13	FA9-1449-000		2	CAPTIVE SCREW M3X6	
14	XA9-0870-000		7	SCREW, M4X10	
				h in the second s	
			8		
	1	1			

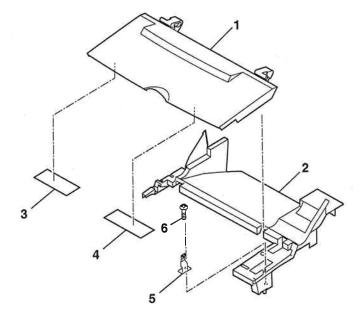
FIGURE 23 DRIVE ASS'Y



LASER CLASS 3170/3175/3175MS 2.PARTS LAYOUT & PARTS LIST

FIGURE & KEY No.	PART No.	R A N K	Q T Y	DESCRIPTION	REMARKS
23 - 1	FA9-1449-000		1	CAPTIVE SCREW M3X6	
2	HG5-1897-000		1	PRINTER DRIVER ASS'Y	
3	RH7-1331-000		1	MAIN MOTOR ASSY	
4	RG5-3709-000		1	MAIN MOTOR CABLE	
5	XA9-0434-000		4	SCREW, TP, M3X4	
6	XA9-0870-000		8	SCREW, M4X10	
		-			

FIGURE 24 UPPER COVER ASS'Y



,

FIGURE & KEY No.	PART No.	R A N K	Q T Y	DESCRIPTION	REMARKS
24 - 1	NPN			COVER, CARTRIDGE	
2	NPN			COVER, TOP	
3	HB1-3825-000			LABEL, RECORDING PAPER JAM 1	
4	HB1-3826-000			LABEL, RECORDING PAPER JAM 2	
5	HB1-3822-000		1	LOCK, PLATE	
6	XA9-0614-000		1	SCREW, M3X8	
			-		
			[
			1		

FIGURE 25 MULTI-PURPOSE TRAY ASS'Y

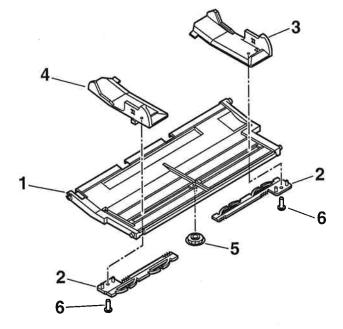


FIGURE & KEY No.	PART No.	R A N K	Q T Y	DESCRIPTION	REMARKS
25 - 1	RB2-2743-000		1	TRAY, MULTI-PURPOSE	
2	RB1-8767-000			RACK	
3	RB2-2744-000	E I		PLATE, PAPER GUIDE, RIGHT	
4	RB2-2745-000		1	PLATE, PAPER GUIDE, LEFT	
5	RB1-8781-000		1	GEAR, 16T	
6	XA9-0591-000		2	SCREW, M3X8	8
				4	
		-			
			1		

2-50

FIGURE 26 PAPER DELIVERY ASS'Y

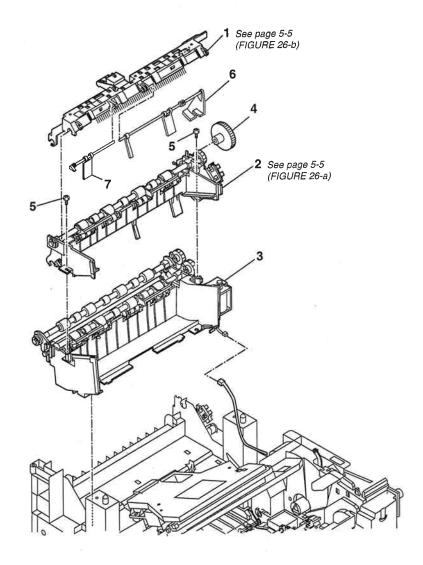


FIGURE & KEY No.	PART No.	RANK	Q T Y	DESCRIPTION	REMARKS
26 • 1	HG5-1911-000		1	DELIVERY UPPER GUIDE ASS'Y	•
2	HG5-1912-000		1	DELIVERY MIDDLE GUIDE ASS'Y	
3	HG5-1913-000		1	DELIVERY LOWER GUIDE ASS'Y	
4	HS5-0293-000		1	GEAR, 38T	
5	XA9-0870-000		2	SCREW, M4X10	
6	HB1-3790-000		1	LEVER, SENSOR	
7	HB1-3791-000			LEVER	
	+				
				-	
	1				
			L		

FIGURE 27 DELIVERY UPPER GUIDE ASS'Y

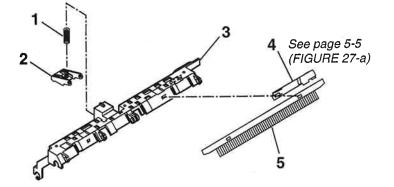


FIGURE & KEY No.	PART No.	R A N K	Q T Y	DESCRIPTION	REMARKS
27 - 1	RB1-8847-000		1	SPRING, COMPRESSION	
2	HB1-3787-000		1	ARM, LOCK, TRAY	
3	NPN		1	FRAME, DELIVERY UPPER GUIDE	
4	HB1-3804-000		1	PLATE, GROUNDING	
5	RB1-2309-000		1	ELIMINATOR, STATIC CHARGE	
				-	
	1				
				e .	
		-			
					and want and want and want and want and want and want and and and and and
				20	

FIGURE 28 DELIVERY MIDDLE GUIDE ASS'Y

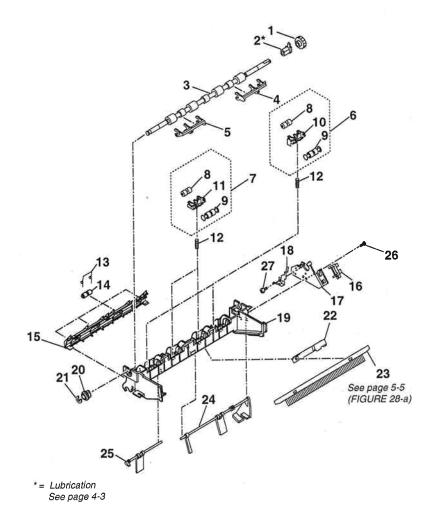


FIGURE & KEY No.	PART No.	R A N K	Q T Y	DESCRIPTION	REMARKS
28 - 1	R\$5-0929-000		1	GEAR, 18T	
2	RS5-1416-000		1	BUSHING	
3	HB1-3807-000		1	ROLLER, DELIVERY	
4	RB2-4628-000		1	LEVER, RIGHT	
5	RB2-4629-000		3	LEVER, LEFT	
6	RG5-2726-000		2	DELIVERY ROLLER ASS'Y	
7	RG5-2649-000		2	DELIVERY ROLLER ASS'Y	
8	RB1-8727-000		4	ROLLER	8
9	RB1-8728-000		4	ROLLER	
10	NPN		2	HOLDER, DELIVERY ROLLER	
	NPN		2	HOLDER, DELIVERY ROLLER	
12	RS5-2639-000		4	SPRING, COMPRESSION	
13	HS5-2177-000		1 i i	SPRING, PRESSURE	
14	H\$5-6063-000		4	ROLLER	
15	HB1-3789-000		1	HOLDER, RELAY ROLLER	<i>1</i> 2
	WG8-5362-000			PHOTO-INTERRUPTER TLP1241	
17	HF5-0519-000			PLATE, DRIVE	
18	HB1-3805-000			PLATE, GROUNDING	
19	NPN	1		FRAME, DELIVERY MIDDLE GUIDE	
20	HS5-1087-000		1 0	BUSHING	
21	XD9-0192-000		,	RING, E	
22	HB1-3804-000		1 1	PLATE, GROUNDING	
23	RB1-2309-000			ELIMINATOR, STATIC CHARGE	
24	HB1-3790-000			LEVER, SENSOR	
25	HB1-3791-000			LEVER	
	XA9-0870-000			SCREW, M4X10	
26 27	XB1-2300-607		1 3	SCREW, BH3X6(S)	
21	XB1-2300-007				

FIGURE 29 DELIVERY LOWER GUIDE ASS'Y

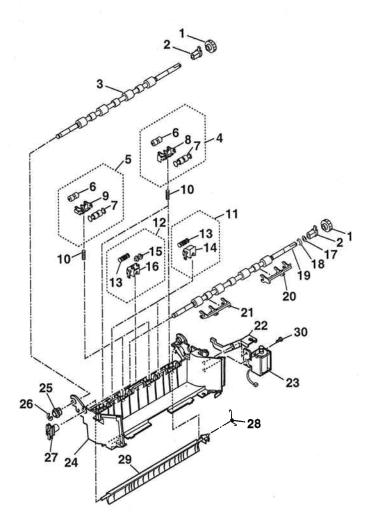


FIGURE & KEY No.	PART No.	RANK	Q T Y	DESCRIPTION	REMARKS
29 - 1	RS5-0929-000		2	GEAR, 18T	
2	RS5-1416-000		2	BUSHING	
3	HB1-3794-000		1	ROLLER, TRANSFER	
4	RG5-2726-000		2	DELIVERY ROLLER ASS'Y	
5	RG5-2649-000		2	DELIVERY ROLLER ASS'Y	
6	RB1-8727-000		4	ROLLER	
7	RB1-8728-000		4	ROLLER	
8	NPN		2	HOLDER, DELIVERY ROLLER	
9	NPN		2	HOLDER, DELIVERY ROLLER	
10	RS5-2639-000		4	SPRING, COMPRESSION	
	RG5-2705-000		2	MIDDLE DELIVERY ROLLER ASS'Y	
12	RG5-5005-000		া	MIDDLE DELIVERY ROLLER ASS'Y 2	
13	RB1-8828-000		3	ROLLER	
14	NPN		2	HOLDER, DELIVERY ROLLER	
15	NPN		1	ROLLER	
16	NPN		1	HOLDER, DELIVERY ROLLER	
17	XD1-1106-232		1	SHIM, CIRCULAR	
18	XD9-0136-000		1	RING, E	
19	HB1-3807-000		1	ROLLER, DELIVERY	
20	RB2-4628-000		1	LEVER, RIGHT	
21	RB2-4629-000			LEVER, LEFT	and
22	HB1-3796-000		1	ARM, FLAPPER	
23	HH7-2374-000		1	SOLENOID, FLAPPER	
24	NPN		1	FRAME, DELIVERY LOWER GUIDE	
25	HS5-1087-000		1	BUSHING	-
26	XD9-0192-000		1	RING, E	
27	HB1-3808-000		1	BUSHING	
28	H\$5-2178-000		1	SPRING, FLAPPER	
29	HB1-3795-000		1 1	FLAPPER	
30	XA9-0870-000		1	SCREW, M4X10	
					~

FIGURE 30 FIXING ASS'Y (1/2)

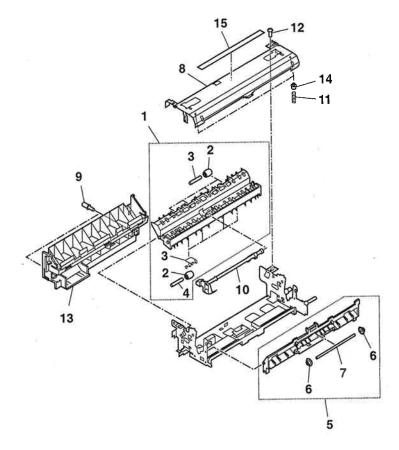
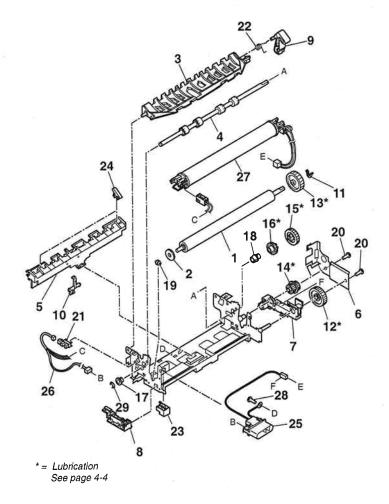


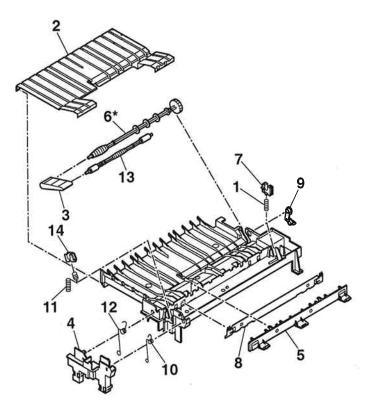
FIGURE & KEY No.	PART No.	R A N K	Q T Y	DESCRIPTION	REMARKS
30 - 1	RG5-2722-000		1	UPPER PAPER GUIDE ASS'Y	
2	RB1-8806-000		8	ROLLER, DELIVERY	
3	RB1-8816-000		4	SPRING, TORSION	
4	RB1-8824-000		8	PIN, DOWEL	
5	RG5-2721-000		া	ENTRANCE PAPER GUIDE ASS'Y	
6	RF5-1495-000		2	SPUR	
7	RB1-8822-000		1	SHAFT, ROLLER	
8	RB1-8804-020		1	CROSSMEMBER, UPPER	
9	RB1-8819-000		2	SCREW, M4	
10	RB1-8813-020		1	LEVER, DELIVERY SENSOR	
	RS5-2635-000		2	SPRING, COMPRESSION	
12	XA9-0326-000		2	SCREW, TP, M3X4	
13	RB2-2747-000		1	COVER, DELIVERY, FIXING	
14	RB1-8810-000		2	SUPPORT, SPRING	
15	RS5-8380-000		1	LABEL, "CAUTION"	
	*.				

FIGURE 31 FIXING ASS'Y (2/2)



31-1 RB1-8794-040 1 ROLLER 2 RB1-8796-000 1 ROLLER 3 RB1-8797-030 1 DEFLECTOR 4 RB1-8798-020 1 ROLLER, DELIVERY, FIXING 5 RB1-8807-000 1 GUDE, PAPER, DELIVERY, LOWER 6 RB1-8807-000 1 GUDE, APER, DELIVERY, LOWER 7 RB1-8807-000 1 GUDE, CABLE 8 RF5-1874-000 1 GUDE, CABLE 9 RB1-8811-000 1 GUDE, CABLE 9 RB1-8812-000 1 LEVER, DELIVERY SENSOR 1 11 RS5-1310-020 1 BUSHING 12 RS5-0821-000 1 GEAR, 33T 13 RS5-0922-000 1 GEAR, 34T 14 RS5-0925-000 1 GEAR, 21T 16 RS5-1297-000 1 BUSHING 19 RS5-1297-000 1 BUSHING 20 XA9-0328-000 2 SCREW, TP, M3X4 21 WG8-5382-000 1 PHOTO INTERRUPTER TLP 1242 2	FIGURE & KEY No.	PART No.	RANK	Q T Y	DESCRIPTION	REMARKS
3 RB1-8797-030 1 DEFLECTOR 4 RB1-8798-020 1 ROLLER, DELIVERY, FIXING 5 RB1-8801-000 1 GUIDE, PAPER, DELIVERY, LOWER 6 RB1-8807-000 1 PLATE, SUPPORT 7 RB1-8807-000 1 GUIDE, AC CABLE 8 RF5-1874-000 1 GUIDE, DC CABLE 9 RB1-8811-000 1 CAM, DEFLECTOR 10 RB1-8812-000 1 LEVER, DELIVERY SENSOR 1 11 RS5-1310-020 1 BUSHING 12 RS5-0921-000 1 GEAR, 34T 13 RS5-0922-000 1 GEAR, 21T 16 RS5-1295-000 1 GEAR, 26T 17 RS5-1295-000 1 BUSHING 18 RS5-1296-000 1 BUSHING 20 XA9-0326-000 2 SCREW, TP, M3X4 21 WG6-5382-000 1 PHOTO INTERRUPTER TLP 1242 22 RB1-8817-000 1 SPRING, TORSION 23 RB1-8817-000 1 SPACER, CONNECTOR	31 - 1	RB1-8794-040		1	ROLLER, PRESSURE	
4 RB1-8798-020 1 ROLLER, DELIVERY, FIXING 5 RB1-8807-000 1 GUIDE, PAPER, DELIVERY, LOWER 6 RB1-8807-000 1 PLATE, SUPPORT 7 RB1-8808-000 1 GUIDE, AC CABLE 8 RF5-1874-000 1 GUIDE, OC CABLE 9 RB1-8812-000 1 LEVER, DELIVERY SENSOR 1 10 RB1-8812-000 1 BUSHING 12 RS5-0921-000 1 GEAR, 33T 13 RS5-0922-000 1 GEAR, 34T 14 RS5-0923-000 1 GEAR, 21T 16 RS5-1295-000 1 GEAR, 26T 17 RS5-1295-000 1 BUSHING 18 RS5-1296-000 1 BUSHING 20 XA9-0326-000 2 SCREW, TP, M3X4 21 WG8-5382-000 1 PHOTO INTERRUPTER TLP 1242 22 RB1-8817-000 1 SPRING, TORSION 23 RB1-8817-000 1 SPACER, CONNECTOR 24 RB1-8823-000 2 BLOCK, GUIDE	2	RB1-8796-000		1	ROLLER	
5 RB1-8801-000 1 GUIDE, PAPER, DELIVERY, LOWER 6 RB1-8807-000 1 PLATE, SUPPORT 7 RB1-8808-000 1 GUIDE, AC CABLE 8 RF5-1874-000 1 GUIDE, DC CABLE 9 RB1-881-000 1 CAM, DEFLECTOR 10 RB1-8812-000 1 LEVER, DELIVERY SENSOR 1 11 RS5-1310-020 1 BUSHING 12 RS5-0921-000 1 GEAR, 33T 13 RS5-0922-000 1 GEAR, 34T 14 RS5-0922-000 1 GEAR, 21T 16 RS5-0925-000 1 GEAR, 26T 17 RS5-1295-000 1 GEAR, 26T 18 RS5-1296-000 1 BUSHING 19 RS5-1297-000 1 BUSHING 20 XA9-0326-000 2 SCREW, TP, M3X4 21 WG8-5382-000 1 PHOTO INTERRUPTER TLP 1242 22 RB1-8817-000 1 SPACER, CONNECTOR	3	RB1+8797-030		1	DEFLECTOR	
6 RB1-8807-000 1 PLATE, SUPPORT 7 RB1-8808-000 1 GUIDE, AC CABLE 8 RF5-1874-000 1 GUIDE, DC CABLE 9 RB1-881-000 1 CAM, DEFLECTOR 10 RB1-8812-000 1 LEVER, DELIVERY SENSOR 1 11 RS5-1310-020 1 BUSHING 12 RS5-0921-000 1 GEAR, 33T 13 RS5-0922-000 1 GEAR, 34T 14 RS5-0923-000 1 GEAR, 26T 15 RS5-0925-000 1 GEAR, 26T 16 RS5-1295-000 1 GEAR, 26T 17 RS5-1295-000 1 BUSHING 18 RS5-1297-000 1 BUSHING 19 RS5-1297-000 1 BUSHING 20 XA9-0326-000 2 SCREW, TP, M3X4 21 WG8-5382-000 1 PHOTO INTERRUPTER TLP 1242 22 RB1-8817-000 1 SPRING, TORSION 23	4	RB1-8798-020		1	ROLLER, DELIVERY, FIXING	
7 RB1-8808-000 1 GUIDE, AC CABLE 8 RF5-1874-000 1 GUIDE, DC CABLE 9 RB1-8811-000 1 LEVER, DELIVERY SENSOR 1 10 RB1-8812-000 1 BUSHING 12 RS5-0921-000 1 BUSHING 13 RS5-0922-000 1 GEAR, 33T 13 RS5-0922-000 1 GEAR, 34T 14 RS5-0923-000 1 GEAR, 24T 14 RS5-0925-000 1 GEAR, 26T 15 RS5-0925-000 1 GEAR, 26T 16 RS5-1295-000 1 BUSHING 18 RS5-1295-000 1 BUSHING 19 RS5-1297-000 1 BUSHING 20 XA9-0326-000 2 SCREW, TP, M3X4 21 WG8-5382-000 1 PHOTO INTERRUPTER TLP 1242 22 RB1-8814-000 1 SPRING, TORSION 23 RB1-8817-000 1 SPACER, CONNECTOR 24 RB1-8823-000 2 BLOCK, GUIDE 25 RG5-3409-000	5	RB1-8801-000		1	GUIDE, PAPER, DELIVERY, LOWER	
8 RF5-1874-000 1 GUIDE, DC CABLE 9 RB1-8811-000 1 CAM, DEFLECTOR 10 RB1-8812-000 1 LEVER, DELIVERY SENSOR 1 11 RS5-1310-020 1 BUSHING 12 RS5-0921-000 1 GEAR, 33T 13 RS5-0922-000 1 GEAR, 34T 14 RS5-0923-000 1 GEAR, 16T/18T 15 RS5-0924-000 1 GEAR, 26T 17 RS5-1295-000 1 GEAR, 26T 17 RS5-1295-000 1 BUSHING 18 RS5-1296-000 1 BUSHING 19 RS5-1297-000 1 BUSHING 20 XA9-0326-000 2 SCREW, TP, M3X4 21 WG8-5382-000 1 PHOTO INTERRUPTER TLP 1242 22 RB1-8814-000 1 SPRING, TORSION 23 RB1-8817-000 1 SPACER, CONNECTOR 24 RB1-8823-000 2 BLOCK, GUIDE 25 RG5-3409-000 1 FIXING CABLE 26 RG5-3411	6	RB1-8807-000		1	PLATE, SUPPORT	
9 RB1-8811-000 1 CAM, DEFLECTOR 10 RB1-8812-000 1 LEVER, DELIVERY SENSOR 1 11 RS5-1310-020 1 BUSHING 12 RS5-0921-000 1 GEAR, 33T 13 RS5-0922-000 1 GEAR, 34T 14 RS5-0923-000 1 GEAR, 24T 14 RS5-0924-000 1 GEAR, 26T 15 RS5-0925-000 1 GEAR, 26T 16 RS5-1295-000 1 BUSHING 18 RS5-1296-000 1 BUSHING 19 RS5-1297-000 1 BUSHING 20 XA9-0326-000 2 SCREW, TP, M3X4 21 WG8-5382-000 1 PHOTO INTERRUPTER TLP 1242 22 RB1-8817-000 1 SPACER, CONNECTOR 23 RB1-8817-000 1 SPACER, CONNECTOR 24 RB1-882-000 2 BLOCK, GUIDE 25 RG5-3411-000 1 FIXING DC CABLE 26 RG5-3411-000 1 FIXING FILM ASS'Y 28 XA9-0	7	RB1-8808-000		3	GUIDE, AC CABLE	
10 RB1-8812-000 1 LEVER, DELIVERY SENSOR 1 11 RS5-1310-020 1 BUSHING 12 RS5-0921-000 1 GEAR, 33T 13 RS5-0922-000 1 GEAR, 34T 14 RS5-0923-000 1 GEAR, 16T/18T 15 RS5-0925-000 1 GEAR, 26T 16 RS5-1295-000 1 GEAR, 26T 17 RS5-1295-000 1 BUSHING 18 RS5-1296-000 1 BUSHING 19 RS5-1297-000 1 BUSHING 20 XA9-0326-000 2 SCREW, TP, M3X4 21 WG8-5382-000 1 PHOTO INTERRUPTER TLP 1242 22 RB1-8817-000 1 SPACER, CONNECTOR 24 RB1-8823-000 2 BLOCK, GUIDE 25 RG5-3411-000 1 FIXING CABLE 26 RG5-3411-000 1 FIXING CABLE 27 RG5-4290-080 1 FIXING FILM ASS'Y 28 XA9-0872-000 1 SCREW, W/WASHER, M3X8	8	RF5-1874-000		1	GUIDE, DC CABLE	
11 RS5-1310-020 1 BUSHING 12 RS5-0921-000 1 GEAR, 33T 13 RS5-0922-000 1 GEAR, 34T 14 RS5-0923-000 1 GEAR, 34T 15 RS5-0925-000 1 GEAR, 26T 16 RS5-1295-000 1 GEAR, 26T 17 RS5-1295-000 1 BUSHING 18 RS5-1296-000 1 BUSHING 19 RS5-1297-000 1 BUSHING 20 XA9-0326-000 2 SCREW, TP, M3X4 21 WG8-5382-000 1 PHOTO INTERRUPTER TLP 1242 22 RB1-8817-000 1 SPACER, CONNECTOR 23 RB1-8817-000 1 SPACER, CONNECTOR 24 RB1-8823-000 2 BLOCK, GUIDE 25 RG5-3411-000 1 FIXING CABLE 26 RG5-3411-000 1 FIXING CABLE 27 RG5-4290-080 1 FIXING FILM ASS'Y 28 XA9-0872-000 1 SCREW, W/WASHER, M3X8	9	RB1-8811-000		1	CAM, DEFLECTOR	
12 RS5-0921-000 1 GEAR, 33T 13 RS5-0922-000 1 GEAR, 34T 14 RS5-0923-000 1 GEAR, 16T/18T 15 RS5-0925-000 1 GEAR, 21T 16 RS5-0925-000 1 GEAR, 26T 17 RS5-1295-000 1 BUSHING 18 RS5-1296-000 1 BUSHING 19 RS5-1297-000 1 BUSHING 20 XA9-0326-000 2 SCREW, TP, M3X4 21 WG8-5382-000 1 PHOTO INTERRUPTER TLP 1242 22 RB1-8817-000 1 SPACER, CONNECTOR 23 RB1-8817-000 1 SPACER, CONNECTOR 24 RB1-8823-000 2 BLOCK, GUIDE 25 RG5-3411-000 1 FIXING CABLE 26 RG5-3411-000 1 FIXING DC CABLE 27 RG5-4290-080 1 FIXING FILM ASS'Y 28 XA9-0872-000 1 SCREW, W/WASHER, M3X8	10	RB1-8812-000		1	LEVER, DELIVERY SENSOR 1	
13 RS5-0922-000 1 GEAR, 34T 14 RS5-0923-000 1 GEAR, 16T/18T 15 RS5-0924-000 1 GEAR, 21T 16 RS5-0925-000 1 GEAR, 26T 17 RS5-1295-000 1 BUSHING 18 RS5-1296-000 1 BUSHING 19 RS5-1297-000 1 BUSHING 20 XA9-0326-000 2 SCREW, TP, M3X4 21 WG8-5382-000 1 PHOTO INTERRUPTER TLP 1242 22 RB1-8817-000 1 SPACER, CONNECTOR 23 RB1-8817-000 1 SPACER, CONNECTOR 24 RB1-8823-000 2 BLOCK, GUIDE 25 RG5-3411-000 1 FIXING CABLE 26 RG5-3411-000 1 FIXING DC CABLE 27 RG5-4290-080 1 FIXING FILM ASS'Y 28 XA9-0872-000 1 SCREW, W/WASHER, M3X8	11	R\$5-1310-020		1	BUSHING	
14 RS5-0923-000 1 GEAR, 16T/18T 15 RS5-0924-000 1 GEAR, 21T 16 RS5-0925-000 1 GEAR, 26T 17 RS5-1295-000 1 BUSHING 18 RS5-1296-000 1 BUSHING 19 RS5-1297-000 1 BUSHING 20 XA9-0326-000 2 SCREW, TP, M3X4 21 WG8-5382-000 1 PHOTO INTERRUPTER TLP 1242 22 RB1-8817-000 1 SPRING, TORSION 23 RB1-8817-000 1 SPACER, CONNECTOR 24 RB1-8823-000 2 BLOCK, GUIDE 25 RG5-3411-000 1 FIXING CABLE 26 RG5-3411-000 1 FIXING DC CABLE 27 RG5-4290-080 1 FIXING FILM ASS'Y 28 XA9-0872-000 1 SCREW, W/WASHER, M3X8	12	RS5-0921-000		1	GEAR, 33T	
15 RS5-0924-000 1 GEAR, 21T 16 RS5-0925-000 1 GEAR, 28T 17 RS5-1295-000 1 BUSHING 18 RS5-1296-000 1 BUSHING 19 RS5-1297-000 1 BUSHING 20 XA9-0326-000 2 SCREW, TP, M3X4 21 WG8-5382-000 1 PHOTO INTERRUPTER TLP 1242 22 RB1-8817-000 1 SPRING, TORSION 23 RB1-8817-000 1 SPACER, CONNECTOR 24 RB1-8823-000 2 BLOCK, GUIDE 25 RG5-3419-000 1 FIXING CABLE 26 RG5-3411-000 1 FIXING DC CABLE 27 RG5-4290-080 1 FIXING FILM ASS'Y 28 XA9-0872-000 1 SCREW, W/WASHER, M3X8	13	RS5-0922-000		1	GEAR, 34T	
16 RS5-0925-000 1 GEAR, 26T 17 RS5-1295-000 1 BUSHING 18 RS5-1296-000 1 BUSHING 19 RS5-1297-000 1 BUSHING 20 XA9-0326-000 2 SCREW, TP, M3X4 21 WG8-5382-000 1 PHOTO INTERRUPTER TLP 1242 22 RB1-8814-000 1 SPRING, TORSION 23 RB1-8817-000 1 SPACER, CONNECTOR 24 RB1-8823-000 2 BLOCK, GUIDE 25 RG5-3409-000 1 FIXING CABLE 26 RG5-3411-000 1 FIXING DC CABLE 27 RG5-4290-080 1 FIXING FILM ASS'Y 28 XA9-0872-000 1 SCREW, WWASHER, M3X8	14	RS5-0923-000		1	GEAR, 16T/18T	-
17 RS5-1295-000 1 BUSHING 18 RS5-1296-000 1 BUSHING 19 RS5-1297-000 1 BUSHING 20 XA9-0326-000 2 SCREW, TP, M3X4 21 WG8-5382-000 1 PHOTO INTERRUPTER TLP 1242 22 RB1-8814-000 1 SPRING, TORSION 23 RB1-8817-000 1 SPACER, CONNECTOR 24 RB1-8823-000 2 BLOCK, GUIDE 25 RG5-3419-000 1 FIXING CABLE 26 RG5-3411-000 1 FIXING DC CABLE 27 RG5-4290-080 1 FIXING FILM ASS'Y 28 XA9-0872-000 1 SCREW, W/WASHER, M3X8	15	R\$5-0924-000		1	GEAR, 21T	
18 RS5-1296-000 1 BUSHING 19 RS5-1297-000 1 BUSHING 20 XA9-0326-000 2 SCREW, TP, M3X4 21 WG8-5382-000 1 PHOTO INTERRUPTER TLP 1242 22 RB1-8814-000 1 SPRING, TORSION 23 RB1-8817-000 1 SPACER, CONNECTOR 24 RB1-8823-000 2 BLOCK, GUIDE 25 RG5-3409-000 1 FIXING CABLE 26 RG5-3411-000 1 FIXING DC CABLE 27 RG5-4290-080 1 FIXING FILM ASS'Y 28 XA9-0872-000 1 SCREW, W/WASHER, M3X8	16	RS5-0925-000		1	GEAR, 26T	
19 RS5-1297-000 1 BUSHING 20 XA9-0326-000 2 SCREW, TP, M3X4 21 WG8-5382-000 1 PHOTO INTERRUPTER TLP 1242 22 RB1-8814-000 1 SPRING, TORSION 23 RB1-8817-000 1 SPACER, CONNECTOR 24 RB1-8823-000 2 BLOCK, GUIDE 25 RG5-3409-000 1 FIXING CABLE 26 RG5-3411-000 1 FIXING DC CABLE 27 RG5-4290-080 1 FIXING FILM ASS'Y 28 XA9-0872-000 1 SCREW, W/WASHER, M3X8	17	R\$5-1295-000		1	BUSHING	
20 XA9-0326-000 2 SCREW, TP, M3X4 21 WG8-5382-000 1 PHOTO INTERRUPTER TLP 1242 22 RB1-8814-000 1 SPRING, TORSION 23 RB1-8817-000 1 SPACER, CONNECTOR 24 RB1-8823-000 2 BLOCK, GUIDE 25 RG5-3409-000 1 FIXING CABLE 26 RG5-3411-000 1 FIXING DC CABLE 27 RG5-4290-080 1 FIXING FILM ASS'Y 28 XA9-0872-000 1 SCREW, W/WASHER, M3X8	18	RS5-1296-000		1	BUSHING	
21 WG8-5382-000 1 PHOTO INTERRUPTER TLP 1242 22 RB1-8814-000 1 SPRING, TORSION 23 RB1-8817-000 1 SPACER, CONNECTOR 24 RB1-8823-000 2 BLOCK, GUIDE 25 RG5-3409-000 1 FIXING CABLE 26 RG5-3411-000 1 FIXING DC CABLE 27 RG5-4290-080 1 FIXING FILM ASS'Y 28 XA9-0872-000 1 SCREW, WWASHER, M3X8	19	RS5-1297-000		1	BUSHING	
22 RB1-8814-000 1 SPRING, TORSION 23 RB1-8817-000 1 SPACER, CONNECTOR 24 RB1-8823-000 2 BLOCK, GUIDE 25 RG5-3409-000 1 FIXING CABLE 26 RG5-3411-000 1 FIXING DC CABLE 27 RG5-4290-080 1 FIXING FILM ASS'Y 28 XA9-0872-000 1 SCREW, W/WASHER, M3X8	20	XA9-0326-000		2	SCREW, TP, M3X4	
23 RB1-8817-000 1 SPACER, CONNECTOR 24 RB1-8823-000 2 BLOCK, GUIDE 25 RG5-3409-000 1 FIXING CABLE 26 RG5-3411-000 1 FIXING DC CABLE 27 RG5-4290-080 1 FIXING FILM ASS'Y 28 XA9-0872-000 1 SCREW, W/WASHER, M3X8	21	WG8-5382-000			PHOTO INTERRUPTER TLP 1242	
24 RB1-8823-000 2 BLOCK, GUIDE 25 RG5-3409-000 1 FIXING CABLE 26 RG5-3411-000 1 FIXING DC CABLE 27 RG5-4290-080 1 FIXING FILM ASS'Y 28 XA9-0872-000 1 SCREW, W/WASHER, M3X8	22	RB1-8814-000		1	SPRING, TORSION	
25 RG5-3409-000 1 FIXING CABLE 26 RG5-3411-000 1 FIXING DC CABLE 27 RG5-4290-080 1 FIXING FILM ASS'Y 28 XA9-0872-000 1 SCREW, W/WASHER, M3X8	23	RB1-8817-000		1	SPACER, CONNECTOR	
26 RG5-3411-000 1 FIXING DC CABLE 27 RG5-4290-080 1 FIXING FILM ASS'Y 28 XA9-0872-000 1 SCREW, W/WASHER, M3X8	24	RB1-8823-000		2	BLOCK, GUIDE	
27 RG5-4290-080 1 FIXING FILM ASS'Y 28 XA9-0872-000 1 SCREW, W/WASHER, M3X8	25	RG5-3409-000		1	FIXING CABLE	
27 RG5-4290-080 1 FIXING FILM ASS'Y 28 XA9-0872-000 1 SCREW, W/WASHER, M3X8	26	RG5-3411-000			FIXING DC CABLE	
28 XA9-0872-000 1 SCREW, W/WASHER, M3X8				,	FIXING FILM ASS'Y	
		1		,	SCREW, W/WASHER, M3X8	
					RING, E	S¥ 1
			1.		1	

FIGURE 32 PAPER FEED GUIDE ASS'Y



*= Lubrication See page 4-5

FIGURE & KEY No.	PART No.	RANK	Q T Y	DESCRIPTION	REMARKS
32 • 1	R\$5-2630-000		1	SPRING, COMPRESSION	
2	RB1-8682-000		1	PLATE, PAPER FEED	
3	RB1-8668-000		1	BELT, PAPER FEED	
4	RB1-8672-000		1	COVER, CONTACT	
5	RB1-8673-000		1	HOLDER, ELMINATOR, STATIC CHARGE	
6	RB1-8674-000		1	SHAFT, BELT	
7	RB1-8685-000		1	HOLDER, TRANSFER SHAFT	
8	RB1-8686-000		1	ELMINATOR, STATIC CHARGE	
9	RB1-8692-000		1	JOINT	
10	RB1-8696-000		1	SPRING, TORSION	
	RB1-8697-000		1	SPRING, COMPRESSION	
12	RB1-8701-000		1	SPRING, TORSION	
13	RF5-2495-020		1	ROLLER, PAPER FEED	
14	RB1-8684-000		1	BUSHING	
	1				
			1		
	-				
		1			
	· · ·				
		1			
	1				
			1		

FIGURE 33 MULTI-PURPOSE PICK-UP ASS'Y

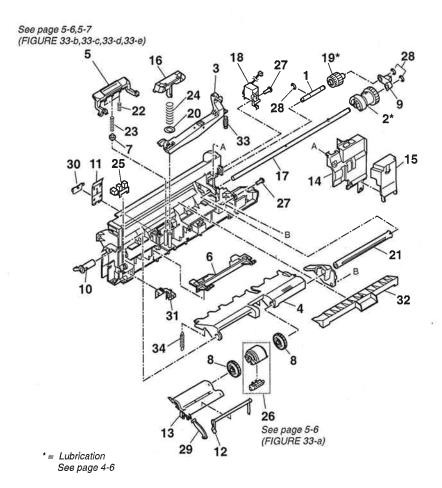
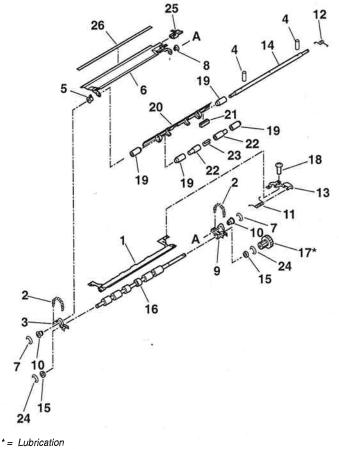


FIGURE & KEY No.	PART No.	RANK	Q T Y	DESCRIPTION	REMARKS
33 - 1	RB1-8763-000		1	SHAFT, IDLER	
2	RB1-8765-000		1	CLUTCH, MULTI-PURPOSE	
3	RB1-8766-000		1	LEVER, PAPER LIFT	
4	RB1-8771-020		1	GUIDE, MULTI-PURPOSE	
5	RB1-8773-000		1	PAD, SEPARATION	
6	RB1-8779-000		1	SUPPORT, COVER	
7	RB1-8780-000		1	HOLDER, SPRING	
8	RB1-8782-000		2	ROLLER, SUPPORT	
9	RB1-8783-000		1	PLATE, LINK	
10	RB1-8784-000		1	HOLDER, SHAFT	
	RB1-8785-000		1	SPRING, LEAF	
12	RB1-8787-000		1	LEVER, SENSOR	
13	RB1-8788-020		1	COVER, SENSOR LEVER	
14	RB1-8789-000		1	COVER, SENSOR LEVER	
15	RB2-2386-000		1	COVER, GEAR, ENVELOPE FEEDER	
16	RF5-1870-000		1	PLATE, PAPER LIFT	
17	RF5-1873-000		1	SHAFT, PAPER FEED	
18	RH7-5172-000		1	SOLENOID	
19	RS5-0959-000		-1	GEAR, 14T/19T	
20	RB2-4121-000		1	DAMPER	
21	RS5-1303-020		1	BUSHING	
22	RS5-2636-000		2	SPRING, COMPRESSION	
23	RS5-2637-000		1	SPRING, COMPRESSION	
24	R\$5-2638-000		1	SPRING, COMPRESSION	
25	WG8-5362-000		1	PHOTO-INTERRUPTER TLP1241	
26	RG5-3718-000		1	MP TRAY PICK-UP ROLLER ASS'Y	
27	XA9-0605-000		2	SCREW, M4X8	
28	XD9-0136-000		3	RING, E	
29	RB2+2387-000		1 3	JOINT	
30	RB2-2411-000			MOUNT, SPRING	
31	RB2-2389-000		1-1	PLATE, GROUNDING	
32	RB2-2390-030		1	COVER, ENTRANCE	
33	RB2-2399-000		1	DAMPER, AIR	
34	RS6-2146-000		8	SPRING, TENSION	

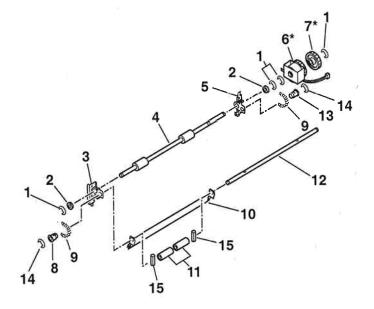
FIGURE 34 REGISTRATION ASS'Y



* = Lubrication See page 4-7

FIGURE & KEY No.	PART No.	RANK	Q T Y	DESCRIPTION	REMARKS
34 • 1	RB1-8739-020		1	GUIDE	
2	R\$5-2628-000		2	SPRING, TENSION	1
3	RB1-8733-020		1	PLATE, SHAFT HOLDER, LEFT	
4	XD9-0103-000		2	PIN, DOWEL	
5	RB2-2393-000		1	CAM, LIFTER, LEFT	
6	RF5-2661-000		1	GUIDE, TRANSFER, UPPER	
7	XD9-0135-000		2	RING, E	
8	RB2-2394-000		1	CAM, LIFTER, RIGHT	
9	RB1-8734-020		1	PLATE, SHAFT HOLDER, RIGHT	
10	RS5-1290-000		2	BUSHING	
	RB2-2395-000		1	SPRING, TORSION	
12	RB1-8746-030		1	SPRING, TORSION	
13	RB1-8698-000		1	PLATE, GROUNDING	
14	RB1-8737-000		1	SHAFT, ROLLER	
15	R\$5-1286-020		2	BUSHING	
	RB1-8731-000			ROLLER, PRE-TRANSFER	
17	RS5-0910-000			GEAR, 12T/30T	
18	FA9-1449-000			CAPTIVE SCREW M3X6	
19	RB1-8742-000			ROLLER	
20	RB1-8730-020		1	ARM, REGISTRATION	
21	RB1-8748-000			PAD, SAFTY	
22	RB1-8741-000			ROLLER	
23	RB1-8740-000		10	ROLLER	
24	XD9-0137-000		2	RING, E	
25	RB2-2396-000		1	ARM, GUIDE, TRANSFER	
26	RB2-2414-000		1	SHEET	

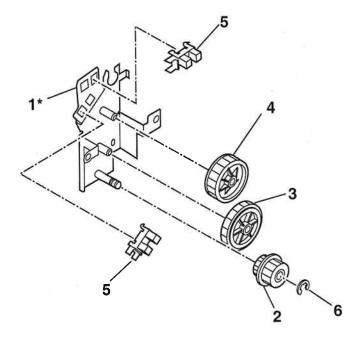
FIGURE 35 PAPER FEED ASS'Y



*= Lubrication See page 4-8

FIGURE & KEY No.	PART No.	RANK	Q T Y	DESCRIPTION	REMARKS
35 - 1	XD9-0137-000		4	RING, E	
2	R\$5-1286-020		2	BUSHING	
3	RB1-8735-000		1	PLATE, SHAFT HOLDER, LEFT	
4	RB1-8732-000		1	ROLLER, FEED	
5	RB1-8736-000		1	PLATE, SHAFT HOLDER, RIGHT	
6	RH7-5171-000	-	1	CLUTCH	
7	R\$5-0909-000		1	GEAR, 31T	
8	RS5-1291-000		1	BUSHING	
9	RS5-2627-000		2	SPRING, TENSION	
10	RB1-8745-020		1	GUIDE	
11	RB1-8743-000		2	ROLLER	
12	RB1-8744-000		1	SHAFT, ROLLER	
13	RS5-1292-000		1	BUSHING	24
14	XD9-0136-000		2	RING, E	
15	XD3-1160-102		2	PIN, SPRING, D=1.6, L=10	
				,	

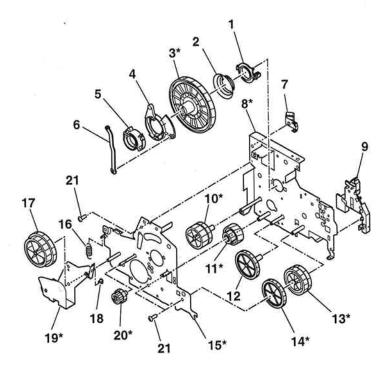
FIGURE 36 DELIVERY DRIVE ASS'Y



* = Lubrication See page 4-9

FIGURE & KEY No.	PART No.	RANK	Q T Y	DESCRIPTION	REMARKS
36 - 1	HF5-0518-000		1	PLATE, DRIVE	
2	R\$5-0926-000		1	GEAR, 14T/14T	
3	R\$5-0927-000		1	GEAR, 31T	
4	RS5-0928-000		1	GEAR, 30T	
5	WG8-5362-000		2	PHOTO-INTERRUPTER TLP1241	
6	XD9-0135-000		1	RING, E	
				,	•
	1				r T

FIGURE 37 PRINTER DRIVER ASS'Y



* = Lubrication See page 4-10

FIGURE & KEY No.	PART No.	RANK	Q T Y	DESCRIPTION	REMARKS
37 - 1	RB1-8753-000		1	BUSHING	
2	R\$5-2631-000		1	SPRING, COMPRESSION	
3	R\$5-0908-000		1	GEAR, 193T	
4	RB1-8755-000		1	CAM	
5	RB1-8754-000		1	CAM	
6	RB1-8756-000		1	ROD, RELEASE	and the set in the set of
7	RB1-8760-000		1	SPRING, GROUNDING	
8	HF5-0517-000		1	PLATE, DRIVE	
9	RB1-8757-000		1	HOLDER, CABLES	
10	RS5-0916-000		1	GEAR, 39T	
	R\$5-0915-000			GEAR, 19T/63T	
12	RS5-0914-000		1	GEAR, 51T	
13	RS5-0912-000		1	GEAR, 37T/48T	
14	RS5-0913-000		1	GEAR, 49T	
15	HF5-0526-000		1	PLATE, DRIVE	
16	RS5-2629-000		1	SPRING, TENSION	
17	RS5-0917-000		1	GEAR, 53T/61T	
18	RB1-8986-000		1	CHIP, SWING	
19	HF5-0527-000		1	PLATE, SWING ARM	
20	RS5-0919-000		1	GEAR, 22T/23T	
21	XA9-0267-000		3	SCREW, TP, M3X6	

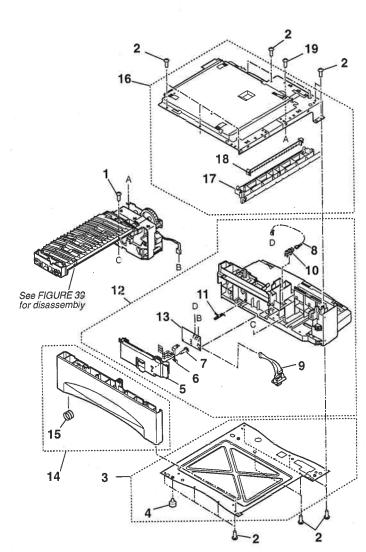


FIGURE 38 PAPER FEEDER ASS'Y

FIGURE & KEY No.	PART No.	R A N K	Q T Y	DESCRIPTION	REMARKS
38 - 1	XA9-0917-000		1	SCREW, M3X16	
2	XA9-0870-000		16	SCREW, M4X10	
3	RG5-2670-000		1	LOWER FRAME ASS'Y	
4	RB1-8107-000		2	FOOT	
5	RB1-8886-020		1	COVER, PCB	-
6	RB1-8887-000		1	SPRING, LEAF	
7	XA9-0915-000		1	SCREW, M3X6	
8	RG5-3711-000		1	PAPER SENSOR CABLE	
9	RG5-3712-000		1	PAPER FEEDER CABLE	
10	WG8-5362-000		1	PHOTO-INTERRUPTER TLP1241	
	RB1-8979-000		1	SPRING, GROUNDING, 1	
12	HG5-1899-000		1	RIGHT FRAME ASS'Y	
13	RG5-2673-000		1	PAPER SIZE DETECTION PCB ASS'Y	
14	RG5-4545-000		1	LEFT FRAME ASS'Y	
15	R\$5-2652-000		ા	SPRING, COMPRESSION	
16	RG5-2671-000		1	UPPER FRAME ASS'Y	
17	RB1-8873-000		1	GUIDE, PAPER	
18	RB1-8890-000		1	GUIDE, PAPER	
19	XB5-2300-609		2	SCREW, BH, M3X6 (S)	
					1
				2.	
		1			

FIGURE 39 PAPER PICK-UP DRIVE ASS'Y

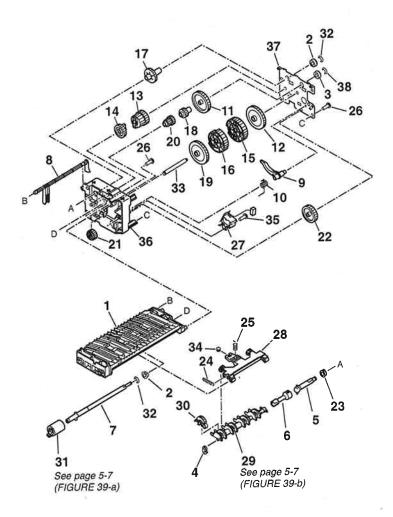


FIGURE & KEY No.	PART No.	R A N K	Q T Y	DESCRIPTION	REMARKS
39 - 1	RB1-8869-000		1	GUIDE	
2	RS5-1307-000		2	BUSHING	
3	R\$5-1308-000		1	BUSHING	
4	RB1-2190-000		1	COLLAR, SPRING	
5	RB1-8868-000		1	SHAFT, DRIVE	
6	RB1-8877-000		1	JOINT	
7	RF5-2491-000		1	SHAFT, PAPER FEED	
8	RB1-8879-000		1	LEVER, SENSOR	
9	RB1-8880-000		1	LEVER	
10	RB1-8881-000		1	SPRING, TORSION	
	RS5-0930-000			GEAR, 17T/38T	
12	RS5-0931-000		1	GEAR, 41T	
13	RS5-0932-000		1	GEAR, 23T/27T	
14	RS5-0933-000		1	GEAR, 27T	
15	RS5-0934-000		1	GEAR, 49T	
	R\$5-0935-000		1	GEAR, 31T/39T	
17	RS5-0936-000		্ৰ	GEAR, 31T	
18	RS5-0937-000		্ৰ	GEAR, 18T	
19	RS5-0938-000		1	GEAR, 53T	
20	RS5-0939-000		1	GEAR, 14T/18T	
21	RS5-0940-000		1	GEAR, 20T	
22	RS5-0941-000		1	GEAR, 29T	
23	RB1-8955-000		1	SPACER	
24	RS5-2632-000		1	SPRING, TENSION	
25	RS5-2633-000		1	SPRING, COMPRESSION	
26	XA9-0870-000		6	SCREW, M4X10	
27	RH7-5174-000		1	SOLENOID	
28	RB1-8866-000		1	ARM	
29	RB1-8867-000		1	SHAFT, ROLLER	
30	RB1-8957-000		4	ROLLER	
31	RF5-1885-000		1	ROLLER	
32	XD9-0136-000		2	RING, E	
33	RB1-8891-000		1	SHAFT	
34	RB1-8883-000		1	DAMPER	
35	XA9-0640-000		1	SCREW, W/WASHER, M3X12	

FIGURE & KEY No.	PART No.	R A N K	Q T Y	DESCRIPTION	REMARKS
39 - 36 37 38	RB1-8871-050 RB1-8872-000 XD9-0134-000	N	1	FRAME, DRIVE FRAME RING, E	
200000					
				e e	

This page intentionally left blank

FIGURE 40 CASSETTE

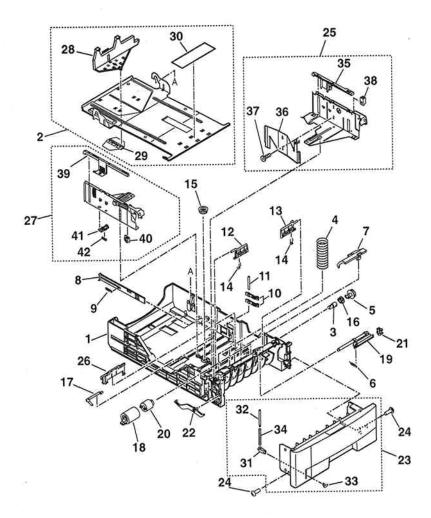


FIGURE & KEY No.	PART No.	R A N K	Q T Y	DESCRIPTION	REMARKS
40 - 1	RB2-2776-000	N	1	BODY, CASSETTE	
2	RF5-2485-040		1	PLATE, PAPER LIFTING	
3	RB1-8945-000		1	JOINT	
4	RS5-2621-000		3	SPRING, COMPRESSION	
5	RB1-8948-000		1	GEAR, 22T	
6	RS5-2622-020		1	SPRING, TENSION	
7	RB2-2775-000		1	COVER	
8	RB1-8965-000		9	PLATE, SIZE	
9	R\$5-2624-000		1	SPRING, TENSION	
10	RB1-8963-000		2	ARM, SIZE	
	RB1-8964-000		1	SHAFT, SIZE ARM	
12	RB1-8961-000		1	ARM, LIFTER, LEFT	
13	RB1-8962-000		1	ARM, LIFTER, RIGHT	
14	RB1-8973-000		2	SPRING, TORSION	
15	RB1-8970-000		1	GEAR, 20T	
16	RB1-8946-000		1	BUSHING	
17	RB1-8972-000		1	SPRING, LEAF	
18	RF5-1885-000		1	ROLLER	
19	RF5-2489-000	ł -	- 3	HOLDER	
20	RB1-8974-000		1	LIMITER, TORQUE	
21	RB1-8956-000			STOPPER, REAR	
22	RB1-8966-000		1	ARM, SENSOR	
23	RG5-4546-000		्व	CASSETTE FRONT COVER ASS'Y	
24	XA9-0606-000		2	SCREW, M4X10	
25	RG5-4401-000		1	RIGHT SIDE PLATE ASS'Y	
26	RB2-2754-000			HOLDER, REAR	
27	RG5-2699-000		1	LEFT SIDE PLATE ASS'Y	
28	RF5-2760-000		,	PLATE, LENGTH ADJUSTMENT	
29	RB1-8951-000			SPRING, LEAF	
30	RB1-8971-020		1	SHEET, SEPARATION	
31	RB1-8967-000			HOLDER, BLOCK	
32	RB1-8968-000		. 1	SHAFT, SENSOR ARM	
33	RB2-2773-000		1	BLOCK, SENSOR	
34	RS5-2625-000			SPRING, COMPRESSION	
35	RB1-8954-000			COVER, SIDE, RIGHT	

23

FIGURE & KEY No.	PART No.	RANK	Q T Y	DESCRIPTION	REMARKS
40 - 36	RB1-9379-000		1	SPRING, LÉAF	
37	XA9-0903-000		2	SCREW, M3X5	
38	RB1-8893-000		1	HOLDER, CLAW	
39	RB1-8953-000			COVER, SIDE, LEFT	
40	RB1-8892-000		1	HOLDER, CLAW	9
41	RB1-8952-000		1	BLOCK, SIDE CLICK	
42	RS5-2623-000		1	SPRING, COMPRESSION	
				•	
				_	
	-				
			1		
	1				

This page intentionally left blank

FIGURE 41 SCNT BOARD ASS'Y

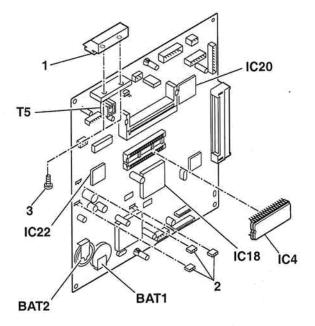


FIGURE & KEY No.	PART No.	R A N K	Q T Y	DESCRIPTION	REMARKS
41 - 1	HB1-2248-000		1	HEATSINK	
́2	WS1-5397-000	N	3	PLUG, JUMPER	
3	XA9-0664-000		2	SCREW, W/WASHERS, M3X8	
BAT1	WK1-5117-000		1	BATTERY, LITHIUM, CR2450THE	
BAT2	WK1-5101-000		1	LITHIUM BATTERY, VL2330/G1A	
IC4	HH4-3250-000		1	IC, LH537N, MASK-ROM	and the set of
IC18	HH4-2642-000		1	IC, M66364FP: CMOS, MITSUBISHI	
1C20	HH4-2687-000		1	IC, CM700L, CMOS, CANON	
IC22	HH4-2484-000		1	IC, UPD94111GJ-201-3EB, C-MOS	
Τ5	FH3-0778-000		1	CHOKE COIL	
	1				

FIGURE 42 ECNT ASS'Y

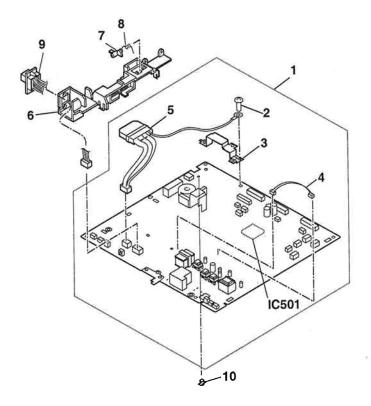


FIGURE & KEY No.	PART No.	RANK	Q T Y	DESCRIPTION	REMARKS
42 • 1	HG5-1951-000		1	ECNT BOARD ASS'Y	
2	FA9-1449-000		1	CAPTIVE SCREW M3X6	
3	HB1-3779-000		1	STAY, SWITCH	
4	HH2-2888-000		1	CABLE WITH CONNECTOR, 2P	
5	RG5-3697-000		1	FIXING CABLE	a
6	RB1-8834-000		1	GUIDE, CABLE	
7	RB1-8854-020		1	ARM, SENSOR	
8	RB1-8855-000		1	SPRING, TORSION	
9	RG5-3698-000		1	DUPLEXING UNIT CABLE	
10	RH7-8059-000		1	SPACER, PCB	
IC501	HH4-3245-000		1	IC, UPD1605, MPU	

FIGURE 43 NCU BOARD ASS'Y

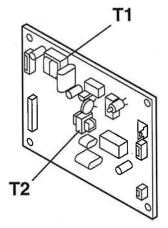


FIGURE & KEY No.	PART No.	RANK	Q T Y	DESCRIPTION	REMARKS
43 • T1	HH7-2120-000		1	AUDIO TRANSFORMER	
Τ2	HH7-2112-000		1	HYBRID TRANSFORMER	
				2 I I I	
					-

FIGURE 44 OPCNT BOARD ASS'Y

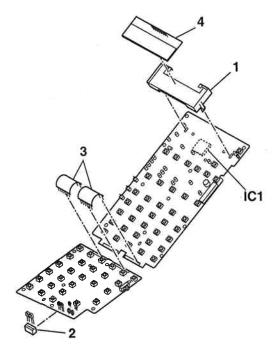


FIGURE & KEY No.	PART No.	RANK	Q T Y	DESCRIPTION	REMARKS
44 - 1	HB1-3850-000		1	HOLDER, LCD	
2	HB1-3851-000			SPACER, LED	
3	HH2-2904-000		2	CABLE, FLAT, 10P	
4	HH7-2174-000			MODULE, LCD	
IC1	HH4-3198-000		1	IC, BU12306-04, C-MOS	
	-	1			
				+	
				24	
					-
			1		

FIGURE 45 TWINS BOARD ASS'Y

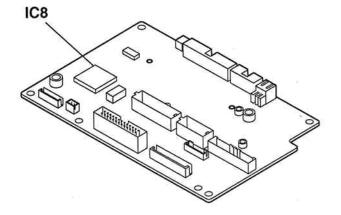


FIGURE & KEY No.	PART No.	RANK	Q T Y	DESCRIPTIÓN	REMARKS
45 - IC8	HH4-2688-000		1	IC, UPD65802GJ-117-3EN	

			2		

FIGURE 46 VERIFICATION STAMP UNIT 1 PACKAGE CONTENS

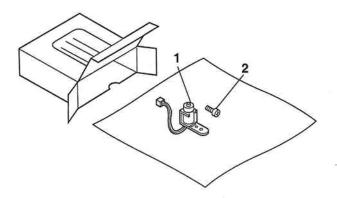
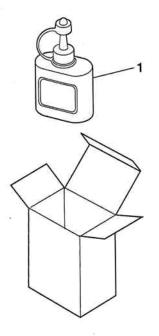


FIGURE & KEY No.	PART No.	RANK	Q T Y	DESCRIPTION	REMARKS
46 - 1	HH7-2212-000			STAMP UNIT	
- 2	XB4-7300-607		1	SCREW, TAP TIGHT, BINDING HEAD	
	*				
	-	-			

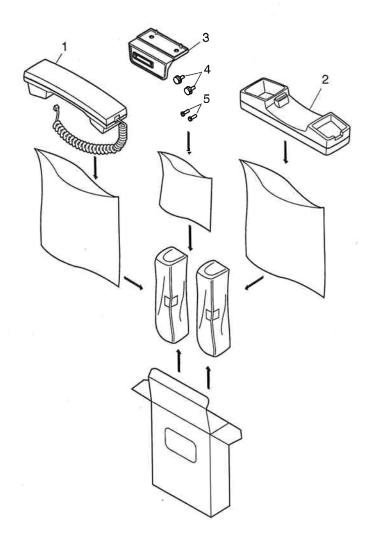
FIGURE 47 YELLOW INK TO REFILL FOR VERIFICATION STAMP PACKAGE CONTENTS



The Stamp ink is not designated as a service part. Please include it with the product (Product No. H12-3372-210).

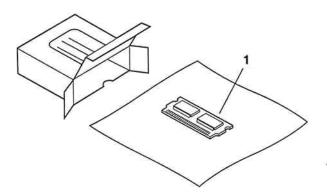
FIGURE & KEY No.	PART No.	R A N K	Q T Y	DESCRIPTION	REMARKS
47 - 1	NPN		1	YELLOW INK	

FIGURE 48 HANDSET KIT L7 PACKAGE CONTENTS



48-1 HH7-2104-000 1 HANDSET ASSY (USA, AG) 2 HG1-8794-000 1 HANDSET REST UNIT 3 HB1-1881-020 1 STAY, HANDSET HOLDER 4 XA9-0429-000 2 SCREW (W) 5 XA9-0772-000 2 SCREW, M3X10	FIGURE & KEY No.	PART No.	RANK	Q T Y	DESCRIPTION	REMARKS
3 HB1-1381-020 1 STAY, HANDSET HOLDER 4 XA9-0429-000 2 SCREW (W)	48 - 1	HH7-2104-000				
4 XA9-0429-000 2 SCREW (W)	2	HG1-8794-000		1	HANDSET REST UNIT	
	3	HB1-1381-020				
5 XA9-0772-000 2 SCREW, M3X10	4	XA9-0429-000		2	SCREW (W)	
	5	XA9-0772-000	ļ.,	2	SCREW, M3X10	
						12
		÷.				
				L		
						4
						· · · ·

FIGURE 49 OPTION MEMORY VII (4MB) PACKAGE CONTENTS



•

FIGURE & KEY No.	PART No.	R A N K	Q T Y	DESCRIPTION	REMARKS
49-1	HG5-1851-000	N	1	DRAM BOARD ASS'Y (4M-BYTE)	
	L				
					-
				÷	
				-	
					~
					-

FIGURE 50 DUAL-LINE UPGRADE KIT II PACKAGE CONTENTS

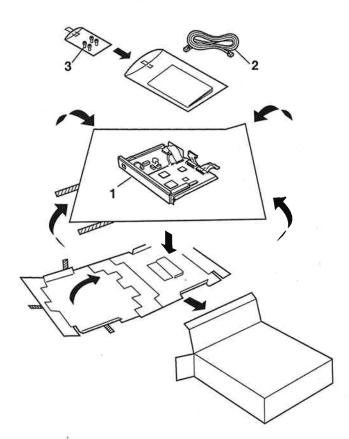


FIGURE & KEY No.	PART No.	RANK	Q T Y	DESCRIPTION	REMARKS
50 - 1	NPN			DUAL-LINE ASS'Y	
2	HH2-2830-000			CORD, MODULAR, 2W	
3	XB1-2300-607		4	SCREW, BH3X6(S)	
				P	
					101
				-	
	1				
				245	
		1			
			1		
			1		

FIGURE 51 DUAL-LINE ASS'Y

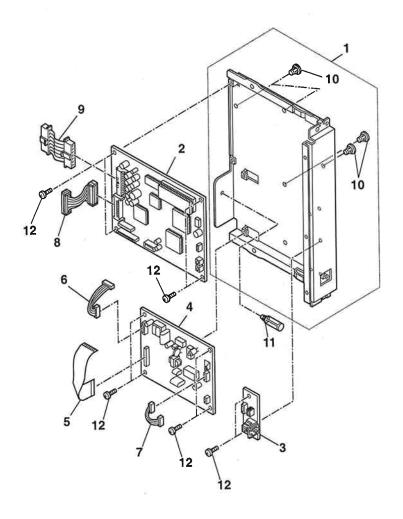
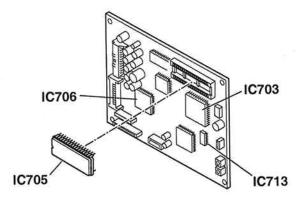


FIGURE & KEY No.	PART No.	RANK	Q T Y	DESCRIPTION	REMARKS
51 - 1	HG5-1943-000	N	1	FLAME ASS'Y	
2	HG5-1944-000		1	DUAL-LINE BOARD ASS'Y	
3	HG5-1945-000		1	MODULAR BOARD ASS'Y	
4	HG5-2042-000		t	NCU BOARD ASS'Y	
5	HH2-2908-000		1	CABLE, FLAT, 23P	
6	HH2-2909-000		1	CABLE WITH CONNECTOR, 6P	
7	HH2+2910-000		1	CABLE WITH CONNECTOR, 5P	
8	HH2-2911-000		1	CABLE WITH CONNECTOR, 40P	
9	HH2-2912-000		1	CABLE WITH CONNECTOR, 14P	
10	VT2-5027-006		4	SPACER	
	VT2-5167-018			SPACER	-
12	XB1-2300-607			SCREW, BH3X6(S)	

LASER CLASS 3170/3175/3175MS 2.PARTS LAYOUT & PARTS LIST

FIGURE 52 DUAL-LINE BOARD ASS'Y



LASER CLASS 3170/3175/3175MS 2.PARTS LAYOUT & PARTS LIST

FIGURE & KEY No.	PART No.	R A N K	Q T Y	DESCRIPTION	REMARKS
52 · IC703	HH4-2642-000			IC, M66364FP. CMOS, MITSUBISHI	
IC705	HH4-3273-000			IC, M27C800-100F1, EP-ROM	
IC706	HH4-2688-000			IC, UPD65802GJ-117-3EN	
IC713	HH4-3216-000		1	IC, UPD7757GT-717-E2, C-MOS	
	· .				
	1				
	1				

LASER CLASS 3170/3175/3175MS 2.PARTS LAYOUT & PARTS LIST

FIGURE 53 PRINTER BOARD I PACKAGE CONTENTS

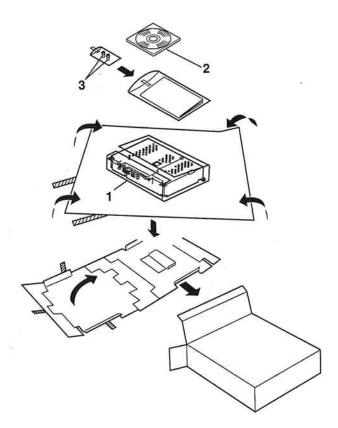
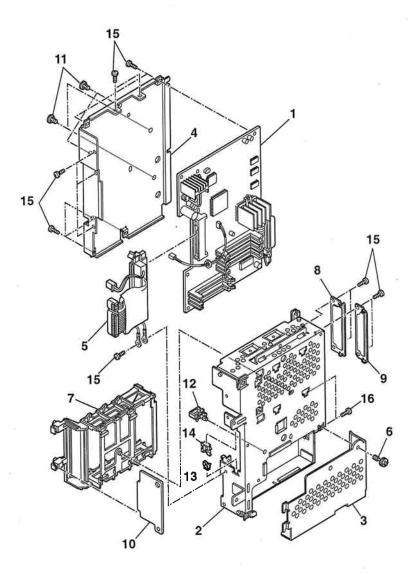


FIGURE & KEY No.	PART No.	RANK	Q T Y	DESCRIPTION	REMARKS
53 - 1	NPN			PRINTER BOARD ASS'Y	
2	HH4-3313-000	N	1	CD-ROM, DRIVER SOFTWARE	
3	XB1-2300-607		2	SCREW, BH3X6(S)	
		-			
					= "
	L L L				
					1.15
			1		
			1		
	1		1		

FIGURE 54 PRINTER BOARD ASS'Y



2-111

FIGURE & KEY No.	PART No.	R A N K	Q T Y	DESCRIPTION	REMARKS
54 - 1	HG5-1956-000		1	PDL BOARD ASS'Y	
2	HB1-3930-000	N	1	COVER, SHIELD	
3	HB1-3931-000		1	COVER, MEMORY	
4	HB1-3932-000	N	1	PLATE, SHIELD	
5	HH2-2901-000		1	CABLE WITH CONNECTOR, 38P	
6	RB2-2759-000		1	SCREW, M4	
7	RB2-2764-000		1	RAIL, GUIDE	
8	RB2-2767-000		1	COVER	
9	RB2-2768-000		1	COVER	
10	RG1-3801-000		1	ADAPTER PCB ASS'Y	
11	VT2-5027-006		4	SPACER	
12	WT2-0317-000		1	CLIP, CABLE	*
13	WT2-5035-000		1	CLIP, CORD	
14	WT2-5070-000		1	CLIP, CABLE	
15	XA9-0258-000		15	SCREW, BINDING HEAD MACHINE	
16	XB1-1300-607		2	SCREW, PH3X10 (S)	

FIGURE 55 PDL BOARD ASS'Y

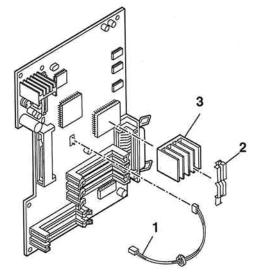
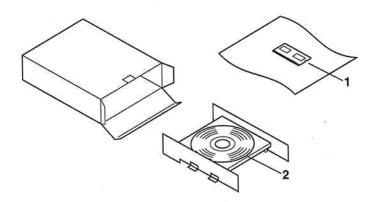


FIGURE & KEY No.	PART No.	RANK	Q T Y	DESCRIPTION	REMARKS
55 · 1	HH2-2902-000			CABLE WITH CONNECTOR, 2P	
2	RB2-2760-000			SPRING, LEAF	
3	RH7-8063-000		1	HEATSINK	
	÷				
			1.11.11		
=					
				-	

FIGURE 56 ADOBE POSTSCRIPT 3 MODULE I PACKAGE CONTENTS



2-115

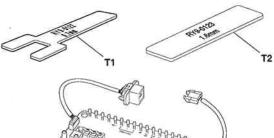
.

FIGURE & KEY No.	PART No.	R A N K	Q T Y	DESCRIPTION	REMARKS
56 - 1	HG1-4346-000			DIMM, ASS'Y	
2	HH4-3314-000	N	1	CD-ROM, DRIVER SOFTWARE	

LASER CLASS 3170/3175/3175MS 3.TOOL



FIGURE 57 TOOLS









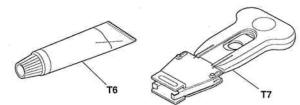
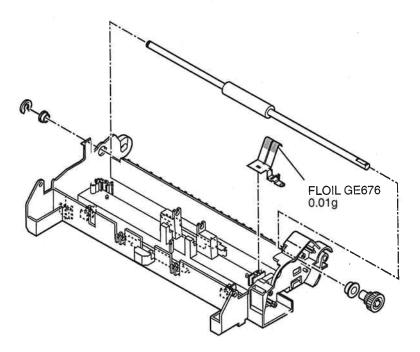


FIGURE & KEY No.	PART No.	RANK	Q T Y	DESCRIPTION	REMARKS
57 - T1	RY9-0122-000		1	GAUGE, GAP, 0.7MM	
T2	RY9-0123-000		1	GAUGE, GAP, 1.6MM	
Т3	RY9-0124-000		া	PRINTER DRIVER TESTER	
Τ4	CK-0544-000		1	GREASE, FLOIL GE-676 (20G)	
Τ5	CK-8003-000		1	LUBE, TELLUS OIL 68 (100ML)	
 T6	HY9-0007-000		1	LUBE, MOLYKOTE EM-50L, GREASE	
Τ7	HY9-0022-000		1	IC-REMOVING TOOL (24-64P)	
		1			
	141				

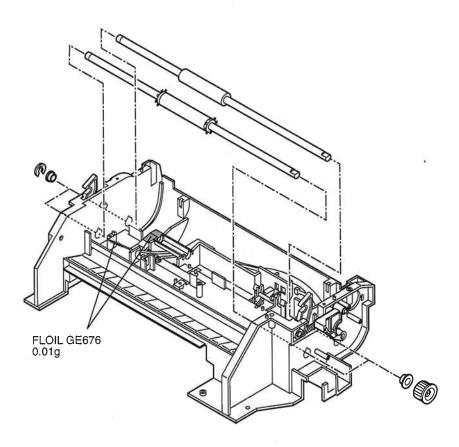
4. LUBRICATIONS

4.1 Locations

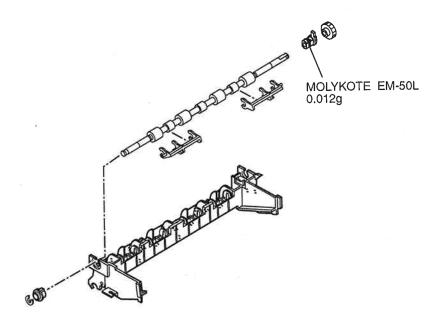
Some parts are lubricated with grease to ensure smooth operation and to increase conductivity. If lubricated parts are replaced or grease is removed, grease must be reapplied.



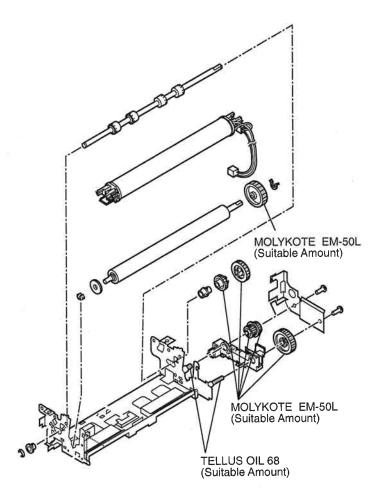
See FIGURE 14 for the disassembly



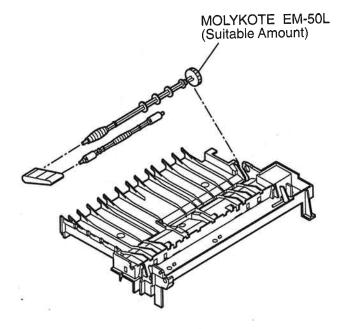
See FIGURE 15 and 16 for the disassembly



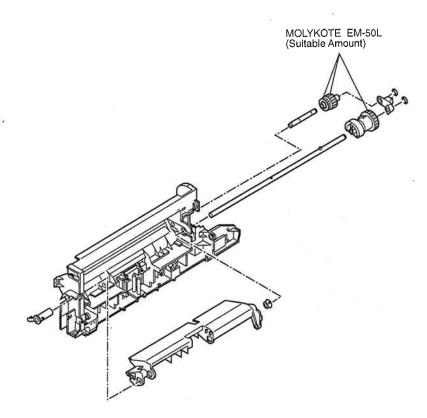
See FIGURE 28 for the disassembly



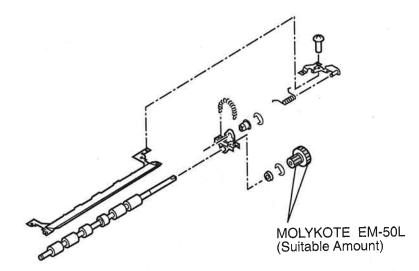
See FIGURE 31 for the disassembly



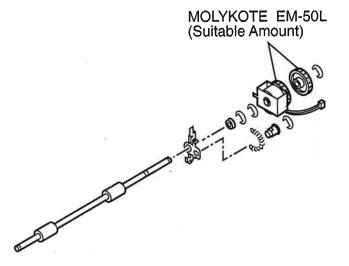
See FIGURE 32 for the disassembly



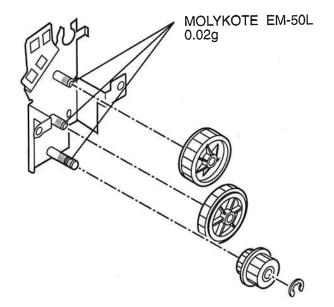
See FIGURE 33 for the disassembly



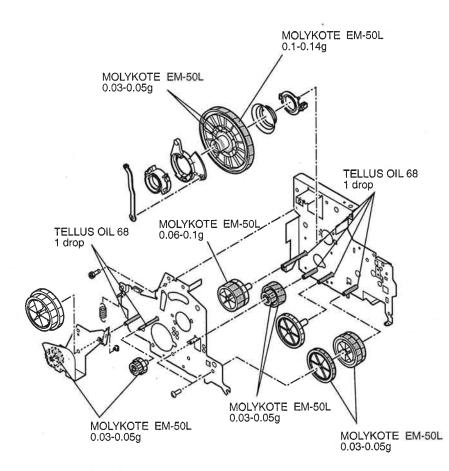
See FIGURE 34 for the disassembly



See FIGURE 35 for the disassembly

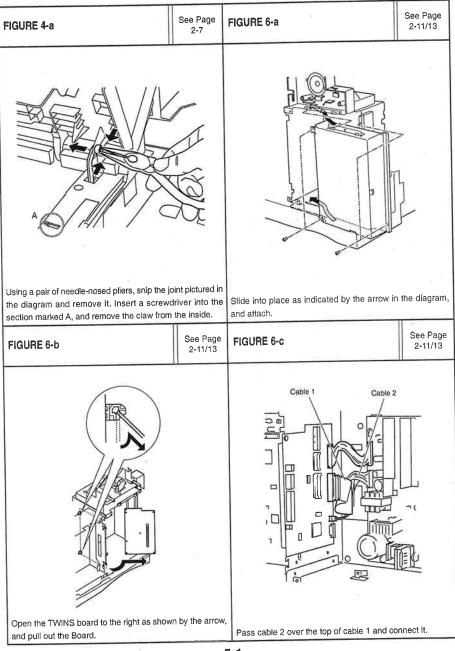


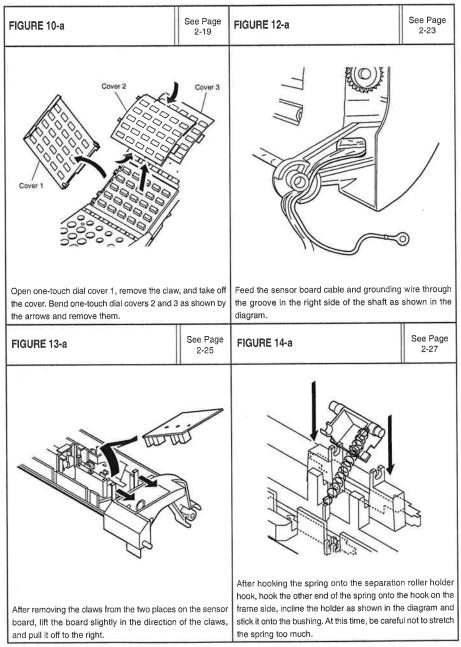
See FIGURE 36 for the disassembly

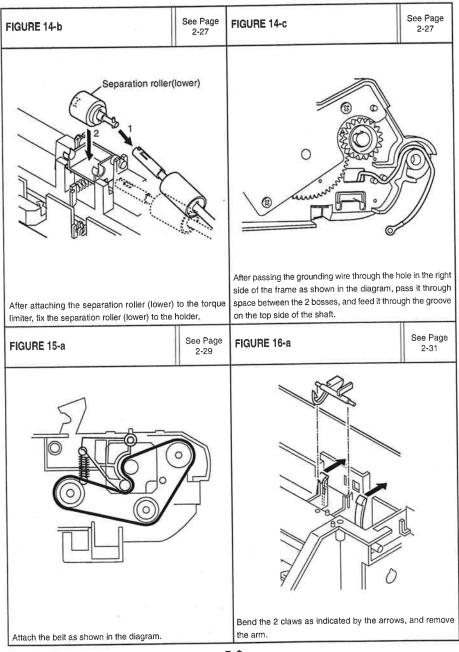


See FIGURE 37 for the disassembly

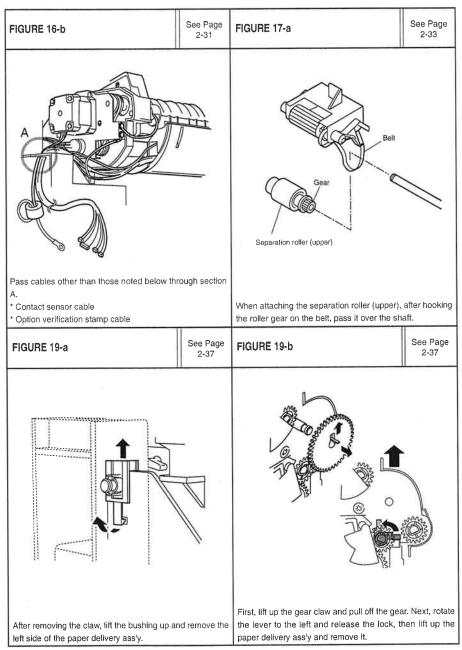
5. GUIDE TO REPLACEMENT

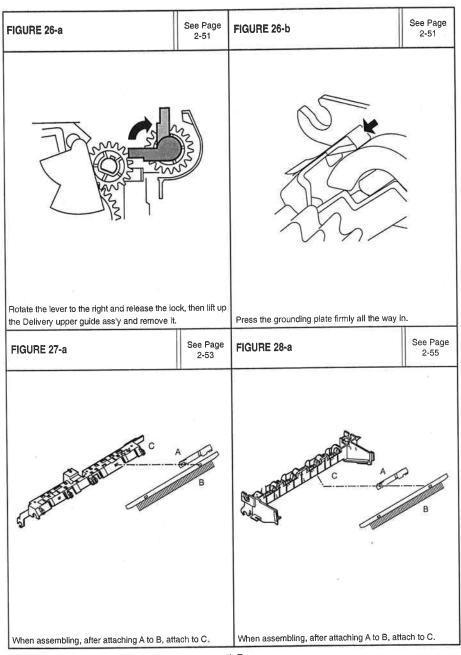


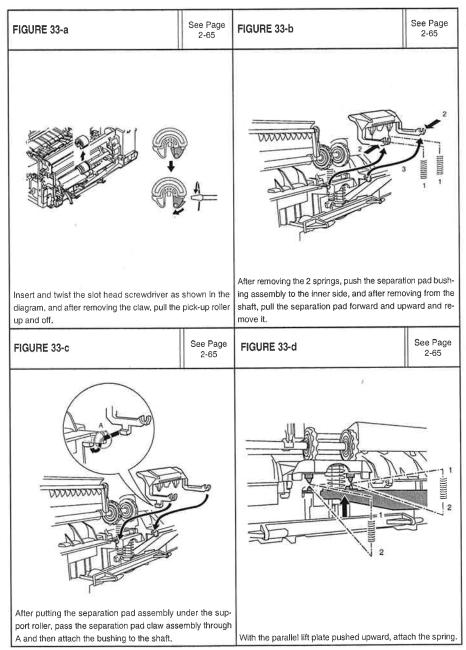


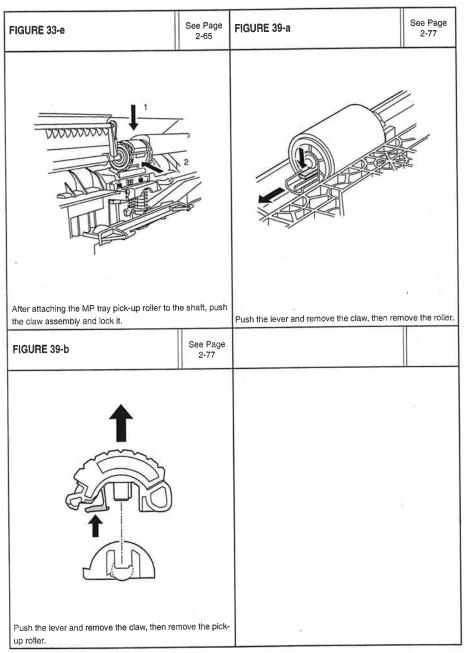


5-3









This page intentionally left blank

6. NUMERICAL INDEX

PART FIGURE & NUMBER KEY NO.		DESCRIPTION	PART NUMBER	FIGURE & KEY NO.	DESCRIPTION			
CK-0544-000	57 · T4	GREASE, FLOIL GE-676 (20G)	HB1-3840-000	10 - 16	KEY TOP, "STOP"			
CK-8003-000	57 - T5	LUBE, TELLUS OIL 68 (100ML)	HB1-3841-000	10 - 10	KEY TOP, "FUNCTION 1"			
A3-8727-000	13 - 19	RETAINING RING	HB1-3842-000	10 - 12	KEY TOP, "FUNCTION 2"			
FA4-1159-000	14 - 20	RETAINING RING	HB1-3843-000	10 - 14	KEY TOP, "COPY"			
	15 - 5		HB1-3844-000	10 - 15	KEY TOP, "CLEAR"			
A9-1449-000	22 - 13	CAPTIVE SCREW M3X6	HB1-3845-000	10 - 7	KEY TOP, "ESS"			
10 110 000	23 - 1	on the conen moto	HB1-3846-000	10 - 8	KEY TOP, "PRINTER"			
	34 - 18		HB1-3847-000	10 - 9	COVER, INDICATOR 1			
	42 • 2		HB1-3848-000	10 - 6	COVER, INDICATOR 2			
FH3-0778-000	41 - T5	CHOKE COIL	HB1-3849-000	10 - 19	COVER, VOLUME			
FS1-1202-000	14 - 21	BUSHING, 8MM, NYLON (R), OL-10	HB1-3850-000	44 - 1	HOLDER, LCD			
101-1202-000	15 - 6	Booring, anim, Micola (1), Ocho	HB1-3851-000	44 - 2	SPACER, LED			
FS1-1205-000	13 - 17	BUSHING	HB1-3856-000	1 - 6	TRAY, DOCUMENT EXIT			
HB1-0882-000	11-1	STOPPER, OPERATION PANEL		2 - 7				
HB1-0882-000 HB1-1381-020	48 - 3	STAY, HANDSET HOLDER	HB1-3857-000	15 - 7	FRAME, READER, LOWER			
HB1-1381-020	40 - 3	HEATSINK	HB1-3858-000	15 - 1	COVER, READER, LOWER			
HB1-2248-000 HB1-3767-000	41 - 1 8 - 1	MOUNT, READ MOTOR	HB1-3859-000	15 - 3	ROLLER, DOCUMENT FEED			
NEA 25 20 111/	4 - 4	COVER, FRONT RIGHT	HB1-3860-000	15 - 4	ROLLER, DOCUMENT EJECT			
HB1-3768-000	4 - 4		HB1-3861-000	16 - 6	ARM, BELT TENSION			
HB1-3779-000	42 - 3	STAY, SWITCH	HB1-3862-000	16 - 8	SHAFT, BELT TENSION ARM			
HB1-3780-000	6 · 12 7 · 12	HOLDER, MODULAR	HB1-3863-000	16 - 5	ARM, HOOK			
104 0707 000	=		HB1-3864-000	16 - 2	ARM, DETECTION (DES)			
HB1-3787-000	27 - 2	ARM, LOCK, TRAY	HB1-3865-000	16 • 1	HOLDER, CABLE			
HB1-3789-000	28 - 15	HOLDER, RELAY ROLLER	HB1-3866-000	16 - 3	PLATE, GROUNDING			
HB1-3790-000	26 - 6	LEVER, SENSOR	HB1-3867-000	12 - 4	SHAFT, RIGHT			
	28 - 24	1 Constant of	HB1-3868-000	12 - 2	SHAFT, LEFT			
HB1-3791-000	26 • 7	LEVER	HB1-3878-000	9 - 4	TRAY, EXTENSION			
	28 - 25		HB1-3882-000	14 - 22	FRAME, READER, MIDDLE			
HB1-3794-000	29 - 3	ROLLER, TRANSFER	HB1-3883-000	14 - 1	COVER, READER, MIDDLE			
HB1-3795-000	29 - 29	FLAPPER	HB1-3884-000	14 - 7	ROLLER, DOCUMENT FEED			
HB1-3796-000	29 - 22	ARM, FLAPPER	HB1-3885-000	14 - 23	ELIMINATOR, STATIC CHARGE			
HB1-3797-000	19 - 5	TRAY, FACE-UP	HB1-3887-000	14 - 23	ARM. DOCUMENT PRESSURE			
HB1-3798-000	19 - 4	TRAY, EXTENSION, FACE-UP		14 - 24	a second s			
HB1-3804-000	27 - 4	PLATE, GROUNDING	HB1-3888-000	14 - 0	PLATE, GROUNDING 1			
	28 - 22		HB1-3889-000	14 • 19	PLATE, GROUNDING 2			
HB1-3805-000	28 • 18	PLATE, GROUNDING	HB1-3890-000	14 • 19	PLATE, GROUNDING 3			
HB1-3806-000	19 - 1	COVER, GEAR	HB1-3891-000	14 - 29	PLATE, GROUNDING 4			
HB1-3807-000	28 - 3	ROLLER, DELIVERY	HB1-3899-000		ROLLER, SEPARATION (LOWER)			
	29 - 19		HB1-3902-000	13 - 12 13 - 1	FRAME, READER, UPPER			
HB1-3808-000	29 - 27	BUSHING	HB1-3903-000	13 - 1	COVER, READER, UPPER			
HB1-3818-000	4 - 3	COVER, RIGHT	HB1-3904-000	10 12	ARM, DETECTION (DS/DWS)			
HB1-3820-000	4 · 2	COVER, REAR	HB1-3905-000	13 - 15	PLATE, GROUNDING			
HB1-3821-000	8-5	LOCK, COVER	HB1-3907-000	13 - 11	ARM, SEPARATION ROLLER			
HB1-3822-000	24 · 5	LOCK, PLATE	HB1-3910-000	13 - 14	ARM, DETECTION (DFS)			
HB1-3823-000	4 · 6	LOCK, PLATE	HB1-3911-000	17 - 6	ROLLER, PICK-UP			
HB1-3824-000	4 - 1	COVER, READ MOTER	HB1-3912-000	17 - 5	ROLLER, SEPARATION (UPPER)			
HB1-3825-000	24 - 3	LABEL, RECORDING PAPER JAM 1	HB1-3930-000	54 - 2	COVER, SHIELD			
HB1-3826-000	24 - 4	LABEL, RECORDING PAPER JAM 2	HB1-3931-000	54 - 3	COVER, MEMORY			
HB1-3834-000	10 - 1	COVER, "ONE-TOUCH DIAL 1"	HB1-3932-000	54 - 4	PLATE, SHIELD			
HB1-3835-000	10 - 2	COVER, "ONE-TOUCH DIAL 2"	HB1-3952-000	4 - 4	COVER, FRONT RIGHT			
HB1-3836-000	10 - 3	COVER, "ONE-TOUCH DIAL 3"	HB1-3957-000	1 - 10	LABEL, TRAY			
HB1-3837-000	10 - 11	KEY TOP, "ONE-TOUCH DIAL"		2 - 13				
HB1-3838-000	10 - 13	KEY TOP, "DIAL"	HB1-4357-000	1 - 1	LABEL, DESTINATION			
HB1-3839-000	10 - 17	KEY TOP, "START"		2 - 1				

PART NUMBER	FIGURE & KEY NO.	DESCRIPTION	PART NUMBER	FIGURE & KEY NO.	DESCRIPTION		
HF5-0517-000	37 - 8	PLATE, DRIVE	HH2-2892-000	6 - 2	CABLE WITH CONNECTOR, 15P		
HF5-0518-000	36 - 1	PLATE, DRIVE		7 • 2			
HF5-0519-000	28 - 17	PLATE, DRIVE	HH2-2901-000	54 - 5	CABLE WITH CONNECTOR, 38P		
HF5-0522-000	14 - 25	WHITE SHEET UNIT	HH2-2902-000	55 - 1	CABLE WITH CONNECTOR, 2P		
HF5-0526-000	37 - 15	PLATE, DRIVE	HH2-2903-000	10 - 20	CABLE WITH CONNECTOR, 18P		
HF5-0527-000	37 - 19	PLATE, SWING ARM	HH2-2904-000	44 - 3	CABLE, FLAT, 10P		
HG1-4346-000	56 - 1	DIMM, ASS'Y	HH2-2905-000	6 - 5	CABLE, FLAT, 23P		
HG1-8794-000	48 - 2	HANDSET REST UNIT		7 - 5			
HG5-1851-000	6 - 17	DRAM BOARD ASS'Y (4M-BYTE)	HH2-2906-000	6 - 8	CABLE WITH CONNECTOR, 6P		
	7 - 17		1 1	7 - 8			
	49 - 1		HH2-2907-000	6 - 7	CABLE WITH CONNECTOR, 5P		
HG5-1897-000	23 - 2	PRINTER DRIVER ASS'Y		7 - 7			
HG5-1899-000	38 - 12	RIGHT FRAME ASS'Y	HH2-2908-000	51 - 5	CABLE, FLAT, 23P		
HG5-1907-000	10 - 18	OPCNT BOARD ASS'Y	HH2-2909-000	51 - 6	CABLE WITH CONNECTOR, 6P		
HG5-1911-000	26 - 1	DELIVERY UPPER GUIDE ASS'Y	HH2-2910-000	51 - 7	CABLE WITH CONNECTOR, 5P		
HG5-1912-000	26 - 2	DELIVERY MIDDLE GUIDE ASS'Y	HH2-2911-000	51 - 8	CABLE WITH CONNECTOR, 40P		
HG5-1913-000	26 - 3	DELIVERY LOWER GUIDE ASS'Y	HH2-2912-000	51 - 9	CABLE WITH CONNECTOR, 14P		
HG5-1915-000	1.7	RECORDING PAPER TRAY ASS'Y	HH2-2914-000	15 - 23	CABLE WITH CONNECTOR, 11P		
	2 - 8		HH2-2915-000	13 - 23	CABLE WITH CONNECTOR, 10P		
HG5-1916-000	21 - 21	DELIVERY DRIVE ASS'Y	HH2-2916-000	15 - 22	CABLE WITH CONNECTOR, 3P		
HG5-1920-000	19 - 10	FRONT COVER ASS'Y	HH2-2917-000	16 - 10	CABLE WITH CONNECTOR, 2P		
HG5-1921-000	4 - 8	UPPER COVER ASS'Y	HH2-2918-000	13 - 22	WIRE, GROUNDING		
HG5-1922-000	4 - 5	LEFT COVER ASS'Y	HH2-2919-000	14 - 32	WIRE, GROUNDING		
HG5-1923-000	5 - 2	OPERATION PANEL ASS'Y	HH2-2920-000	15 - 18	WIRE, GROUNDING		
HG5-1928-000	15 - 2	CONTACT SENSOR UNIT	HH2-2921-000	15 • 17	WIRE, GROUNDING		
HG5-1929-000	15 - 13	READ MOTOR ASS'Y	HH3-5343-000	6 - 1	POWER SUPPLY UNIT		
HG5-1932-000	1 - 5	DOCUMENT TRAY ASS'Y		7 - 1			
	2 - 6	bootiment matrix hoot	HH4-2484-000	41 · IC22	IC, UPD94111GJ-201-3EB, C-MOS		
HG5-1934-000	14 - 14	ADF CONNECTION SHAFT ASS'Y	HH4-2642-000	41 - IC18	IC, M66364FP, CMOS, MITSUBISHI		
HG5-1935-000	14 - 9	SEPARATION ROLLER ASS'Y(LOWER)	1 1	52 - IC703			
HG5-1938-000	13 - 9	SEPARATION MOTOR ASS'Y	HH4-2687-000	41 - IC20	IC, CM700L, CMOS, CANON		
HG5-1939-000	13 - 13	SENSOR BOARD ASS'Y	HH4-2688-000	45 - IC8	IC, UPD65802GJ-117-3EN		
HG5-1943-000	51 - 1	FLAME ASS'Y		52 - 1C706			
HG5-1944-000	51 - 2	DUAL-LINE BOARD ASS'Y	HH4-3198-000	44 - IC1	IC, BU12306-04, C-MOS		
HG5-1945-000	51 - 3	MODULAR BOARD ASS'Y	HH4-3216-000	52 - IC713	IC. UPD7757GT-717-E2. C-MOS		
HG5-1946-000	6-3	TWINS BOARD ASS'Y	HH4-3245-000	42 · IC501	IC, UPD1605, MPU		
	7.3		HH4-3250-000	41 - IC4	IC, LH537N, MASK-ROM		
HG5-1947-000	6 - 11	MODULAR BOARD ASS'Y	HH4-3273-000	52 - IC705	IC, M27C800-100F1, EP-ROM		
	7 - 11		HH4-3313-000	2 - 12	CD-ROM, DRIVER SOFTWARE		
HG5-1951-000	42 - 1	ECNT BOARD ASS'Y		53 - 2			
HG5-1952-000	6 - 9	SCNT BOARD ASS'Y	HH4-3314-000	56 - 2	CD-ROM, DRIVER SOFTWARE		
	7.9		HH7-2104-000	48 - 1	HANDSET ASS'Y (USA, AG)		
HG5-1956-000	54 • 1	PDL BOARD ASS'Y	HH7-2112-000	43 - T2	HYBRID TRANSFORMER		
HG5-1970-000	19 • 10	FRONT COVER ASSY	HH7-2120-000	43 - T1	AUDIO TRANSFORMER		
HG5-1971-000	19 - 10	FRONT COVER ASSY	HH7-2174-000	44 - 4	MODULE, LCD		
HG5-2042-000	6 - 6	NCU BOARD ASS'Y	HH7-2212-000	46 - 1	STAMP UNIT		
	7 - 6		HH7-2374-000	29 - 23	SOLENOID, FLAPPER		
1	51 - 4	1	HH7-2377-000	15 - 16	THERMOSTAT		
HH2-2830-000	1-3	CORD, MODULAR, 2W	HH7-2378-000	6 - 13	SPEAKER UNIT		
	2 - 4	serie, more series an		7 - 13			
	50 - 2	1	H\$5-0293-000	26 - 4	GEAR, 38T		
HH2-2888-000	42 - 4	CABLE WITH CONNECTOR, 2P	HS5-0294-000	15 - 11	GEAR, 18T/36T		
HH2-2891-000	20 - 5	CABLE WITH CONNECTOR, 11P	HS5-0295-000	14 - 27	GEAR, 17T		
		ONDER MITH COMINGCION, TP			Garage (7.1		

LASER CLASS 3170/3175/3175MS 6.NUMERICAL INDEX

NUMBER	FIGURE & KEY NO.	DESCRIPTION		FIGURE & KEY NO.	DESCRIPTION		
155-0296-000	14 . 26	GEAR, 431/611	RB1-8699-000	21 - 3	SHUTTER, LASER		
1\$5-0298-000	13 - 10	GEAR, CAM, 50T	RB1-8700-000	21 - 6	LEVER		
155-0299-000	13 • 18	GEAR, 25T	RB1-8701-000	32 - 12	SPRING, TORSION		
1\$5-0300-000	13 - 21	GEAR, 21T/22T	RB1-8702-000	21 - 4	SPRING, TORSION		
HS5-1087-000	28 - 20	BUSHING	RB1-8703-000	18 - 1	SCREW, M4X8,3		
	29 - 25	booting	RB1-8704-030	20 - 1	HOLDER, CABLE		
HS5-2177-000	28 - 13	SPRING, PRESSURE	RB1-8706-000	21 - 7	FILTER, DUST		
HS5-2178-000	29 - 28	SPRING, FLAPPER	RB1-8708-000	21 - 23	SPRING, LEAF		
HS5-2179-000	15 - 12	SPRING, BELT TENSION ARM	RB1-8712-000	20 - 9	HOLDER, CABLE		
HS5-2180-000	16 - 4	SPRING, HOOK	RB1-8713-000	22 - 11	BUSHING		
HS5-2180-000	14 - 4	SPRING	RB1-8727-000	28 - 8	ROLLER		
HS5-2181-000	14 - 13	SPRING		29 - 6			
HS5-2183-000	13 - 4	SPRING	RB1-8728-000	28 - 9	ROLLER		
	13 - 7			29 · 7			
HS5-2185-000	13 - 7	SPRING	RB1-8730-020	34 - 20	ARM, REGISTRATION		
HS5-3027-000	13 - 2	GEAR, 387	8B1-8731-000	34 - 16	ROLLER, PRE-TRANSFER		
HS5-6025-040		ROLLER, BACK UP	RB1-8732-000	35 - 4	ROLLER, FEED		
1105 0000 000	14 - 5	001150	RB1-8733-020	34 - 3	PLATE, SHAFT HOLDER, LEFT		
HS5-6063-000	28 • 14	ROLLER	RB1-8734-020	34 - 9	PLATE, SHAFT HOLDER, RIGHT		
HS5-6064-000	16 - 7	COLLAR, BELT TENSION ARM	RB1-8735-000	35 - 3	PLATE, SHAFT HOLDER, LEFT		
HT1-2134-000		USER'S GUIDE, FACSIMILE (ENG)	RB1-8736-000	35 - 5	PLATE, SHAFT HOLDER, RIGHT		
	2 · 2		RB1-8737-000	34 - 14	SHAFT, ROLLER		
HT1-2135-000	2 - 3	USER'S GUIDE, PRINTER(ENG)	RB1-8739-020	34 - 1	GUIDE		
HY9-0007-000	57 - T6	LUBE, MOLYKOTE EM-50L, GREASE	RB1-8740-000	34 - 23	ROLLER		
HY9-0022-000	57 · T7	IC-REMOVING TOOL (24-64P)	RB1-8741-000	34 - 22	BOLLER		
RB1-2190-000	39 - 4	COLLAR, SPRING	RB1-8742-000	34 - 19	ROLLER		
RB1-2309-000	27 - 5	ELIMINATOR, STATIC CHARGE	RB1-8743-000	35 - 11	ROLLER		
	28 - 23		RB1-8744-000	35 - 12	SHAFT, ROLLER		
RB1-8107-000	38 - 4 -	FOOT	RB1-8745-020	35 - 10	GUIDE		
RB1-8667-000	22 - 10	TR ROLLER	RB1-8746-030	34 - 12	SPRING, TORSION		
RB1-8668-000	32 - 3	BELT, PAPER FEED	RB1-8746-030	22 - 7	SPRING, LEAF		
RB1-8671-000	21 - 1	COVER, FRONT INNER, LEFT		34 - 21	10 V 200		
RB1-8672-000	32 • 4	COVER, CONTACT	RB1-8748-000	37 - 1	PAD, SAFTY		
RB1-8673-000	32 - 5	HOLDER, ELMINATOR, STATIC CHARGE	RB1-8753-000		BUSHING		
RB1-8674-000	32 - 6	SHAFT, BELT	RB1-8754-000	37 - 5	CAM		
RB1-8677-000	22 - 6	BRUSH, STATIC ELIMINATOR	RB1-8755-000	37 - 4	CAM		
RB1-8678-000	21 - 16	LEVER, SENSOR	RB1-8756-000	37 - 6	ROD, RELEASE		
RB1-8680-000	21 · 17	SPRING, TORSION	RB1-8757-000	37 - 9	HOLDER, CABLES		
RB1-8681-000	21 - 18	SPRING, TORSION	RB1-8760-000	37 - 7	SPRING, GROUNDING		
RB1-8682-000	32 - 2	PLATE, PAPER FEED	R81-8763-000	33 - 1	SHAFT, IDLER		
RB1-8684-000	32 - 14	BUSHING	RB1-8764-000	19 • 11	DAMPER		
RB1-8685-000	32 - 7	HOLDER, TRANSFER SHAFT	RB1-8765-000	33 - 2	CLUTCH, MULTI-PURPOSE		
RB1-8686-000	32 - 8	ELMINATOR, STATIC CHARGE	RB1-8766-000	33 - 3	LEVER, PAPER LIFT		
RB1-8687-000	21 • 19	LEVER, SENSOR	RB1-8767-000	25 • 2	RACK		
RB1-8688-000	21 · 9	BUTTON, TEST PRINT	RB1-8771-020	33 - 4	GUIDE, MULTI-PURPOSE		
RB1-8689-000	21 - 24	HOLDER, CABLE	RB1-8773-000	33 - 5	PAD, SEPARATION		
RB1-8690-000	21 - 11	HOLDER, ANTENNA	RB1-8779-000	33 - 6	SUPPORT, COVER		
RB1-8692-000	32 - 9	JOINT	RB1-8780-000	33 • 7	HOLDER, SPRING		
RB1-8693-000	1	SPRING, TORSION	RB1-8781-000	25 - 5	GEAR, 16T		
RB1-8694-000		PLATE, GROUNDING	RB1-8782-000	33 · 8	ROLLER, SUPPORT		
RB1-8695-000	21 - 12	SPRING, TORSION	RB1-8783-000	33 - 9	PLATE, LINK		
RB1-8696-000		SPRING, TORSION	RB1-8784-000	33 - 10	HOLDER, SHAFT		
RB1-8697-000	1	SPRING, COMPRESSION	RB1-8785-000	33 - 11	SPRING, LEAF		
RB1-8698-000		PLATE, GROUNDING	RB1-8787-000	33 - 12	LEVER, SENSOR		

PART NUMBER	FIGURE & KEY NO.	DESCRIPTION	PART NUMBER	FIGURE & KEY NO.	DESCRIPTION		
RB1-8788-020	33 - 13	COVER, SENSOR LEVER	RB1-8954-000	40 - 35	COVER, SIDE, RIGHT		
RB1-8789-000	33 - 14	COVER, SENSOR LEVER	RB1-8955-000	39 - 23	SPACER		
RB1-8794-040	31 - 1	ROLLER, PRESSURE	RB1-8956-000	40 - 21	STOPPER, REAR		
RB1-8796-000	31 · 2	ROLLER	RB1-8957-000	39 - 30	ROLLER		
RB1-8797-030	31 - 3	DEFLECTOR	RB1-8961-000	40 - 12	ARM, LIFTER, LEFT		
RB1-8798-020	31 - 4	ROLLER, DELIVERY, FIXING	RB1-8962-000	40 - 13	ARM, LIFTER, RIGHT		
RB1-8801-000	31 - 5	GUIDE, PAPER, DELIVERY, LOWER	RB1-8963-000	40 - 10	ARM, SIZE		
RB1-8804-020	30 - 8	CROSSMEMBER, UPPER	RB1-8964-000	40 - 11	SHAFT, SIZE ARM		
RB1-8806-000	30 - 2	ROLLER, DELIVERY	RB1-8965-000	40 - 8	PLATE, SIZE		
RB1-8807-000	31 - 6	PLATE, SUPPORT	RB1-8966-000	40 - 22	ARM, SENSOR		
RB1-8808-000	31 - 7	GUIDE, AC CABLE	RB1-8967-000	40 - 31	HOLDER, BLOCK		
RB1-8810-000	30 - 14	SUPPORT, SPRING	RB1-8968-000	40 - 32	SHAFT, SENSOR ARM		
RB1-8811-000	31 - 9	CAM, DEFLECTOR	RB1-8970-000	40 - 15	GEAR, 20T		
RB1-8812-000	31 - 10	LEVER, DELIVERY SENSOR 1	RB1-8971-020	40 - 30	SHEET, SEPARATION		
RB1-8813-020	30 - 10	LEVER, DELIVERY SENSOR	RB1-8972-000	40 - 17	SPRING, LEAF		
RB1-8814-000	31 · 22	SPRING, TORSION	RB1-8973-000	40 - 14	SPRING, TORSION		
RB1-8816-000	30 - 3	SPRING, TORSION	RB1-8974-000	40 - 20	LIMITER, TORQUE		
RB1-8817-000	31 · 23	SPACER, CONNECTOR	RB1-8979-000	38 - 11	SPRING, GROUNDING, 1		
RB1-8819-000	30 - 9	SCREW, M4	RB1-8986-000	37 - 18	CHIP, SWING		
RB1-8822-000	30 - 7	SHAFT, ROLLER	RB1-8990-000	19 - 6	RIB, TRAY		
RB1-8823-000	31 - 24	BLOCK, GUIDE	RB1-9379-000	40 - 36	SPRING, LEAF		
RB1-8824-000	30 - 4	PIN, DOWEL	RB2-2386-000	33 - 15	COVER, GEAR, ENVELOPE FEEDER		
RB1-8827-000	21 · 25	SPRING, LEAF	RB2-2387-000	33 - 29	JOINT		
RB1-8828-000	29 - 13	ROLLER	RB2-2389-000	33 - 31	PLATE, GROUNDING		
RB1-8834-000	42 - 6	GUIDE, CABLE	RB2-2390-030	33 - 32	COVER, ENTRANCE		
RB1-8838-000	22 - 1	SHEET, INSULATION	RB2-2393-000	34 - 5	CAM, LIFTER, LEFT		
RB1-8847-000	27 - 1	SPRING, COMPRESSION	RB2-2394-000	34 - 8	CAM, LIFTER, RIGHT		
RB1-8854-020	42 - 7	ARM. SENSOR	RB2-2395-000	34 - 11	SPRING, TORSION		
RB1-8855-000	42 - 8	SPRING, TORSION	RB2-2396-000	34 - 25	ARM, GUIDE, TRANSFER		
RB1-8866-000	39 - 28	ARM	RB2-2399-000	33 - 33	DAMPER, AIR		
RB1-8867-000	39 - 29	SHAFT, ROLLER	RB2-2404-000	22 - 2	PLATE, COVER		
RB1-8868-000	39 + 5	SHAFT, DRIVE	RB2-2411-000	33 - 30	MOUNT, SPRING		
RB1-8869-000	39-1	GUIDE	R82-2414-000	34 - 26	SHEET		
RB1-8871-050	39 - 36	FRAME, DRIVE	RB2-2739-000	19-13	TRAY, EXTENSION		
RB1-8872-000	39-37	FRAME	RB2-2743-000	25 - 1	TRAY, MULTI-PURPOSE		
RB1-8873-000	38 - 17		RB2-2744-000	25 - 3	PLATE, PAPER GUIDE, RIGHT		
RB1-8877-000	39 - 6	GUIDE, PAPER	RB2-2745-000	25 - 4			
RB1-8877-000 RB1-8879-000	39.6	JOINT	RB2-2745-000	30 • 13	PLATE, PAPER GUIDE, LEFT		
	39 - 8	LEVER, SENSOR	RB2-2750-000	19-7	COVER, DELIVERY, FIXING		
RB1-8880-000	39 - 9	LEVER	RB2-2751-000	19-8	COVER, REAR, LEFT		
RB1-8881-000		SPRING, TORSION	RB2-2753-000	19- 12	COVER, REAR, RIGHT		
RB1-8883-000	39 - 34 38 - 5	DAMPER	RB2-2753-000	40 - 26	BLOCK, TRAY		
RB1-8886-020		COVER, PCB	RB2-2754-000 RB2-2759-000	40 - 26	HOLDER, REAR		
RB1-8887-000	38 - 6	SPRING, LEAF		55 - 2	SCREW, M4		
RB1-8890-000	38 - 18	GUIDE, PAPER	RB2-2760-000	55 - 2	SPRING, LEAF		
RB1-8891-000	39 - 33	SHAFT	RB2-2764-000	54 - 7	RAIL, GUIDE		
RB1-8892-000	40 - 40	HOLDER, CLAW	RB2-2767-000		COVER		
RB1-8893-000	40 - 38	HOLDER, CLAW	RB2-2768-000	54 - 9	COVER		
RB1-8945-000	40 - 3	JOINT	RB2-2773-000	40 - 33	BLOCK, SENSOR		
RB1-8946-000	40 - 16	BUSHING	RB2-2775-000	40 - 7	COVER		
RB1-8948-000	40 - 5	GEAR, 22T	RB2-2776-000	40 - 1	BODY, CASSETTE		
RB1-8951-000	40 • 29	SPRING, LEAF	RB2-4121-000	33 - 20	DAMPER		
RB1-8952-000	40 - 41	BLOCK, SIDE CLICK	RB2-4628-000	28 - 4	LEVER; RIGHT		
RB1-8953-000	40 • 39	COVER, SIDE, LEFT		29 - 20	1		

PART NUMBER FIGURE & KEY NO. RB2-4629-000 28 · 5 29 · 21		DESCRIPTION	PART NUMBER	FIGURE & KEY NO.	DESCRIPTION CORD, POWER		
		LEVER, LEFT	RH2-5263-000	1 • 4 2 • 5			
RF5-1495-000	30 - 6	SPUB	BH7-1331-000	23 - 3	MAIN MOTOR ASS'Y		
RF5-1867-000	22 • 5	GUIDE, TRANSFER	RH7-1335-000	21 - 8	FAN		
RF5-1870-000	22 · 5 33 · 16	PLATE, PAPER LIFT	RH7-5171-000	35 - 6	CLUTCH		
	33 - 17	SHAFT, PAPER FEED	BH7-5172-000	33 - 18	SOLENOID		
RF5-1873-000	31 - 8	GUIDE, DC CABLE	RH7-5174-000	39 - 27	SOLENOID		
RF5-1874-000	39 - 31		RH7-8059-000	42 - 10	SPACER, PCB		
RF5-1885-000	40 - 18	ROLLER	RH7-8063-000	55 - 3	HEATSINK		
RF5-2485-040	40 - 10	PLATE, PAPER LIFTING	R\$5-0908-000	37 - 3	GEAR, 193T		
	40 - 19	HOLDER	R\$5-0909-000	35 - 7	GEAR, 31T		
RF5-2489-000	40 - 19 39 - 7		R\$5-0910-000	34 - 17	GEAR, 127/30T		
RF5-2491-000		SHAFT, PAPER FEED	R\$5-0911-000	22 - 8	GEAR, 19T		
RF5-2495-020	32 - 13	ROLLER, PAPER FEED	R\$5-0912-000	37 - 13	GEAR, 37T/48T		
RF5-2496-000	22 - 9	PLATE	RS5-0913-000	37 - 14	GEAR, 49T		
RF5-2661-000	34 - 6	GUIDE, TRANSFER, UPPER	RS5-0914-000	37 - 12	GEAR, SIT		
RF5-2760-000	40 - 28	PLATE, LENGTH ADJUSTMENT	RS5-0915-000	37 - 11	GEAR, 19T/63T		
RG1-3801-000	54 - 10	ADAPTER PCB ASS'Y	R\$5-0915-000	37 - 10	GEAR, 39T		
RG5-2642-000	21 · 14	SENSOR ASSY	R\$5-0917-000	37 - 17	GEAR, 537/61T		
RG5-2645-000	20 - 10	FRONT INNER COVER ASSY	RS5-0919-000	37 - 20	GEAR, 22T/23T		
RG5-2649-000	28 - 7	DELIVERY ROLLER ASS'Y	RS5-0919-000	31 - 12	GEAR, 33T		
	29 - 5		RS5-0922-000	31 - 13	GEAR, 34T		
RG5-2657-000	19 - 3	FIXING ASS'Y	RS5-0923-000	31 - 14	GEAR, 16T/18T		
RG5-2670-000	38 - 3	LOWER FRAME ASS'Y		31 - 15			
RG5-2671-000	38 - 16	UPPER FRAME ASS'Y	RS5-0924-000	31 - 15	GEAR, 21T		
RG5-2673-000	38 - 13	PAPER SIZE DETECTION PCB ASS'Y	R\$5-0925-000	36 - 2	GEAR, 26T		
RG5-2699-000	40 • 27	LEFT SIDE PLATE ASS'Y	RS5-0926-000		GEAR, 14T/14T		
RG5-2705-000	29 · 11	MIDDLE DELIVERY ROLLER ASSY	RS5-0927-000	36 - 3 36 - 4	GEAR, 31T		
RG5-2721-000	30 - 5	ENTRANCE PAPER GUIDE ASS'Y	RS5-0928-000	1 * ·	GEAR, 30T		
RG5-2722-000	30 - 1	UPPER PAPER GUIDE ASS'Y	RS5-0929-000	28 - 1	GEAR, 18T		
RG5-2726-000	28 - 6	DELIVERY ROLLER ASS'Y		29 - 1			
	29 - 4		RS5-0930-000	39 - 11	GEAR, 17T/38T		
RG5-3409-000	31 - 25	FIXING CABLE	RS5-0931-000	39 - 12	GEAR, 41T		
RG5-3411-000	31 - 26	FIXING DC CABLE	R\$5-0932-000	39 - 13	GEAR, 23T/27T		
RG5-3697-000	42 - 5	FIXING CABLE	RS5-0933-000	39 - 14	GEAR, 27T		
RG5-3698-000	42 - 9	DUPLEXING UNIT CABLE	RS5-0934-000	39 - 15	GEAR, 49T		
RG5-3700-000	20 - 13	MP TRAY PAPER SENSOR CABLE	RS5-0935-000	39 - 16	GEAR, 31T/39T		
RG5-3703-000	20 - 3	CLUTCH/SOLENOID CABLE	RS5-0936-000	39 - 17	GEAR, 31T		
RG5-3704-000	20 - 6	ENVELOPE FEEDER CABLE	RS5-0937-000	39 - 18	GEAR, 18T		
RG5-3705-000	20 · 4	DOOR SWITCH CABLE	RS5-0938-000	39 - 19	GEAR, 53T		
RG5-3706-000	21 - 20	PRE-FEED/TOP SENSOR CABLE	RS5-0939-000	39 - 20	GEAR, 141/187		
RG5-3709-000	23 - 4	MAIN MOTOR CABLE	RS5-0940-000	39 - 21	GEAR, 20T		
RG5-3710-000	21 - 22	PAPER PICK-UP CABLE	R\$5-0941-000	39 - 22	GEAR, 29T		
RG5-3711-000	38 - 8	PAPER SENSOR CABLE	R\$5-0948-000	22 • 12	GEAR, 18T		
RG5-3712-000	38 - 9	PAPER FEEDER CABLE	RS5-0959-000	33 - 19	GEAR, 14T/19T		
RG5-3718-000	33 - 26	MP TRAY PICK-UP ROLLER ASS'Y	RS5-1286-020	34 - 15	BUSHING		
RG5-3876-000	21 - 13	LASER/SCANNER UNIT CABLE		35 - 2			
RG5-4290-080	31 - 27	FIXING FILM ASS'Y	R\$5-1290-000	34 - 10	BUSHING		
RG5-4401-000	40 - 25	RIGHT SIDE PLATE ASSY	RS5-1291-000	35 - 8	BUSHING		
RG5-4537-000	19 - 9	MULTI-PURPOSE TRAY ASS'Y	R\$5-1292-000	35 - 13	BUSHING		
RG5-4545-000	38 - 14	LEFT FRAME ASSY	RS5-1295-000	31 - 17	BUSHING		
RG5-4546-000	40 - 23	CASSETTE FRONT COVER ASS'Y	RS5-1296-000	31 - 18	BUSHING		
RG5-5005-000	29 - 12	MIDDLE DELIVERY ROLLER ASSY 2	RS5-1297-000	31 · 19	BUSHING		
RG9-1371-000	29 - 12	LASER/SCANNER ASSY	R\$5-1303-020	33 - 21	BUSHING		

PART NUMBER	FIGURE & KEY NO.	DESCRIPTION	PART NUMBER	FIGURE & KEY NO.	DESCRIPTION		
RS5-1307-000	39 - 2	BUSHING	WT2-5031-000	8- D	CLIP, CABLE		
R\$5-1308-000	39 - 3	BUSHING	WT2-5035-000	54 - 13	CLIP, CORD		
RS5-1310-020	31 - 11	BUSHING	WT2-5070-000	8 - A	CLIP, CABLE		
RS5-1416-000	28 - 2	BUSHING		54 - 14			
	29 - 2		WT2-5632-000	8 - B	HOLDER, PCB		
RS5-2621-000	40 - 4	SPRING, COMPRESSION	WT2-5633-000	8-F	CLIP, FLAT CABLE		
R\$5-2622-020	40 - 6	SPRING, TENSION	XA9-0258-000	54 - 15	SCREW, BINDING HEAD MACHINE		
RS5-2623-000	40 - 42	SPRING, COMPRESSION	XA9-0267-000	37 - 21	SCREW, TP, M3X6		
R\$5-2624-000	40 - 9	SPRING, TENSION	XA9-0326-000	30 • 12	SCREW, TP, M3X4		
RS5-2625-000	40 - 34	SPRING, COMPRESSION		31 - 20			
RS5-2627-000	35 - 9	SPRING, TENSION	XA9-0429-000	48 - 4	SCREW (W)		
RS5-2628-000	34 - 2	SPRING, TENSION	XA9-0434-000	23 - 5	SCREW, TP, M3X4		
RS5-2629-000	37 - 16	SPRING, TENSION	XA9-0476-000	6 - 15	SCREW, TP M3X8		
RS5-2630-000	32 - 1	SPRING, COMPRESSION		7 - 15			
RS5-2631-000	37 - 2	SPRING, COMPRESSION		13 - 27			
RS5-2632-000	39 - 24	SPRING, TENSION	XA9-0591-000	6 - 14	SCREW, M3X8		
RS5-2633-000	39 - 25	SPRING, COMPRESSION		7 - 14			
RS5-2635-000	30 - 11	SPRING, COMPRESSION		13 - 25			
RS5-2636-000	33 - 22	SPRING, COMPRESSION		14 - 30			
RS5-2637-000	33 - 23	SPRING, COMPRESSION		15 - 19			
RS5-2638-000	33 - 24	SPRING, COMPRESSION		16 - 11			
RS5-2639-000	28 - 12	SPRING, COMPRESSION		25 - 6			
103-2033-000	29 • 10	SPHING, COMPRESSION	XA9-0592-000	13 - 26	SCREW, M4X6		
RS5-2652-000	38 - 15	SPRING, COMPRESSION	XA9-0605-000	33 - 27	SCREW, M4X8		
R\$5-8380-000	30 - 15	LABEL, "CAUTION"	XA9-0606-000	22 - 3	SCREW, M4X10		
RS6-2146-000	33 - 34	SPRING, TENSION		40 - 24			
RY9-0122-000	57 - T1		XA9-0614-000	24 - 6	SCREW, M3X8		
RY9-0123-000	57 - T2	GAUGE, GAP, 0.7MM	XA9-0640-000	39 - 35	SCREW, W/WASHER, M3X12		
RY9-0123-000	57 · T2	GAUGE, GAP, 1,6MM	XA9-0664-000	41 - 3	SCREW, W/WASHERS, M3X8		
	8 · C	PRINTER DRIVER TESTER	XA9-0772-000	48 - 5	SCREW, M3X10		
VT2-5027-006	51 - 10	SPACER	XA9-0780-000	4 - 9	SCREW, M4X12		
1	51 - 10	0	XX3-0700-000	5 - 4	SCHEW, M4X12		
UT0 5407 040	54 • 11 6 - 10			20 - 8			
VT2-5167-018	7 - 10	SPACER		21 - 5			
				21 - 3			
- C	8-E		XA9-0870-000	5-5			
	51 - 11		XA9-0870-000	8.6	SCREW, M4X10		
WC4-5139-000	20 - 11	MICROSWITCH		18-2			
WG8-5362-000	15 - 8	PHOTO-INTERRUPTER TLP1241		20 - 7			
	28 - 16			20 - 7			
	33 - 25			22 • 14			
	36 - 5			22 • 14			
	38 - 10						
WG8-5382-000	21 - 15	PHOTO INTERRUPTER TLP 1242		26 - 5			
	31 · 21			28 - 26			
WK1-5101-000	41 - BAT2	LITHIUM BATTERY, VL2330/G1A		29 - 30			
WK1-5117-000	41 - BAT1	BATTERY, LITHIUM, CR2450THE		38 - 2			
WS1-5397-000	41 - 2	PLUG, JUMPER		39 - 26			
WT2-0317-000	8 · H	CLIP, CABLE	XA9-0872-000	31 - 28	SCREW, W/WASHER, M3X8		
	54 · 12		XA9-0903-000	40 - 37	SCREW, M3X5		
WT2-5018-000	8 - J	CLIP, CABLE	XA9-0904-000	20 - 2	SCREW, M3X6		
	16 - 9	L	XA9-0915-000	38 - 7	SCREW, M3X6		
WT2-5026-000	8-G	CLIP, CABLE	XA9-0917-000	38 - 1	SCREW, M3X16		
	13 - 5	1	XB1-1300-607	54 - 16	SCREW, PH3X10 (S)		

PART NUMBER	FIGURE & KEY NO.	DESCRIPTION
		DESCRIPTION SCREW, BH3X4 (S) SCREW, BH3X6(S) SCREW, TAP, BH2.6X6 SCREW, TAP TIGHT, BINDING HEAD SCREW, TAP TIGHT, BINDING HEAD SCREW, TAP TIGHT, BINDING HEAD SCREW, BH, M3X8 (S) SHIM, CIRCULAR PIN, SPRING, D=1.6, L=10 PIN, DOWEL RING, E RING, E RING, E
XF2-1616-540	15 - 10	BELT, COGGED



Part 2

Options Common to LBP



DUPLEX UNIT

DUPLEX UNIT DU-52 [R73-5004]


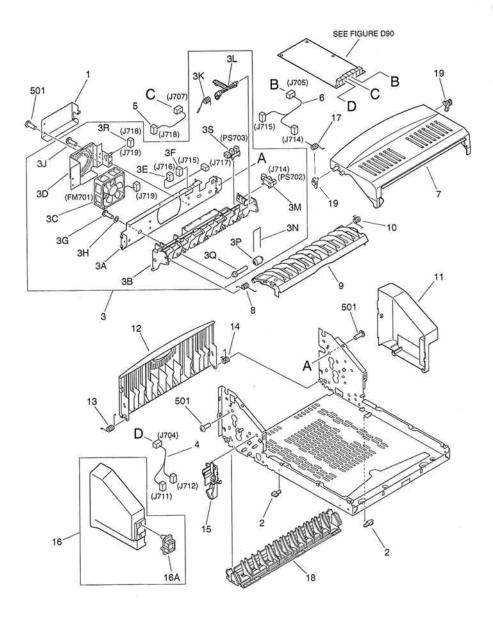


FIGURE D10 INTERNAL COMPONENTS 1



& KEY NO.	PART NUMBER	RANK	Q' T Y	DESCRIPTION	SERIAL NUMBER / REMARKS
10 -	NPN	()()	RF	INTERNAL COMPONENTS 1	
1	RB1-9071-000		1	COVER, CONNECTOR	
2	RB1-9054-000		2	CHIP, CLICK	
3	RG5-2719-000		1	FAN ASS'Y	
ЗA	RB1-9069-000		1	CROSSMEMBER	
3B	RB1-9040-000		a l	GUIDE, SENSOR HOLDER	
зC	RH7-1361-000		1	FAN	FM701, J719
ЗD	RB1-9070-000		3	SHIELD, FAN	
ЗE	RG5-3834-000		1	REVERSE SENSOR CABLE	J716, J717
ЗF	VS1-5057-004		1	CONNECTOR, 4P	J715, J716
3G	XA9-0935-000		2	SCREW, TP, M4X6	
зн	XD1-0168-000		2	WASHER, WAVE	
зJ	XB6-7300-607		2	SCREW, TP, M3X6	
ЗK	RB1-9065-000		1	SPRING, TORSION	
3L	RB1-9049-000		1	LEVER, REVERSE SENSOR	
зм	WG8-5362-000		1	IC, TLP1241, PHOTO-INTERRUPTER	PS702, J714
ЗN	RB1-9062-000		4	RETAINER, ROLLER	
3P	RB1-9055-000		4	ROLLER	
3Q	RB1-9082-000		2	SHAFT, ROLLER	1
3R	VS1-5352-003		1	CONNECTOR, 3P	J718, J719
38	WG8-5362-000		1-	IC, TLP1241, PHOTO-INTERRUPTER	PS703, J717
4	RG5-3837-000		1	DUPLEX CONNECTION CABLE	J704, J711, J712
5	RG5-3835-000		1	FAN MOTOR CABLE	J707, J718
6	RG5-3833-000		1	REVERSE/FACE-UP SENSOR CABLE	J705, J714, J715
-			i	COVER, TOP	0,00,0114,0110
7	RB2-3838-000		1.1.1	SPRING, TORSION	
8	RB1-9081-000		1		
9	RB1-9039-000		1	GUIDE, REVERSE, UPPER	
10	RB1-9075-000		1	SPRING, TORSION	
11	RB2-3841-000		1	COVER, RIGHT	
12	RB2-3839-000		1.	PANEL, REAR	
13	RB1-9066-000		1	SPRING, TORSION	
14	RB1-9068-000		1	SPRING, TORSION	
15	RB1-9080-000		1	GUIDE, CABLE	
16	RF5-2801-000		1	COVER, LEFT	
16A	VS1-6175-006		1	CONNECTOR, 6P	
17	RB1-9061-000		1	SPRING, TORSION	
18	RB2-3842-000		1	GUIDE, DELIVERY	
19	RB1-9076-000		2	BUSHING, TOP COVER	
501	XB6-7300-607		3	SCREW, TP, M3X6	
			+		
			1		

FIGURE D11 INTERNAL COMPONENTS 2

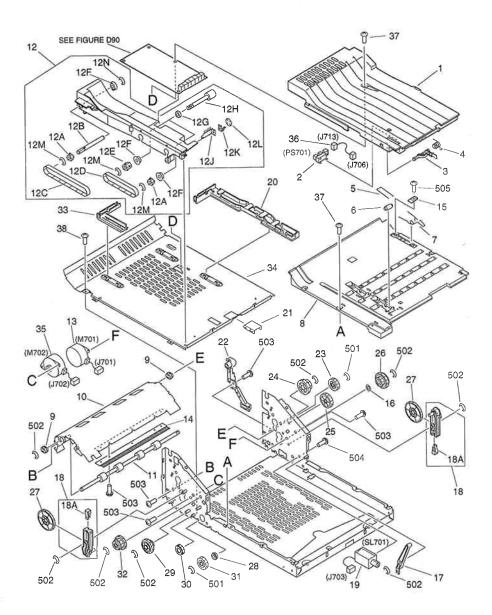


FIGURE & KEY NO.	PART NUMBER	RANK	Q* T Y	DESCRIPTION	SERIAL NUMBER / REMARKS
D11 -	NPN		RF	INTERNAL COMPONENTS 2	
1	RB1-9036-000		1	GUIDE, PAPER FEED, LOWER	
2	WG8-5362-000		1	IC, TLP1241, PHOTO-INTERRUPTER	PS701, J713
3	RB1-9048-000		1	LEVER, SENSOR	
4	RB1-9064-000		1	SPRING, TORSION	
5	RB1-9063-000		2	RETAINER, ROLLER	
6	RB1-9056-000		2	ROLLER	
7	RB1-9052-000		1	SPRING, TORSION	
8	RB1-9037-000		1	GUIDE, PAPER FEED, UPPER	
9	RS5-1304-000	I.,	2	BUSHING	
10	RB1-9041-000		1	GUIDE, REVERSE, LÓWER	
11	RB1-9038-000		1	ROLLER	21
12	RG5-2718-000		1	SIDE REGISTRATION GUIDE ASS'Y	
12A	RS5-3133-000		2	PULLEY, 14T	
12B	RB1-9060-000		1	SHAFT, DRIVE	
12C	XF9-0640-000		1	BELT, TIMING	
120 12D	XF9-0639-000		1	BELT, TIMING	
12E	RS5-3134-000		1	PULLEY, 14T/14T	
12F	RB1-8239-020		3	BUSHING	
12F	R\$5-1298-000		2	BUSHING	
12U	RF5-1879-000	1	2	ROLLER, PAPER FEED	
12J	RB1-9078-000		1	BRUSH, STATIC CHARGE ELIMINATOR	
125 12K	RB1-9079-000			PLATE, GROUNDING	
12K 12L	XA9-0134-000		l'i	NUT, PUSH	
12L	XD2-1100-322		3	RING, E	
12N	XD2-1100-502		1	RING, E	
13	RH7-1366-000		1	MOTOR, STEPPING, DC24V	M701, J701
13	RB1-9084-000			STATIC CHARGE ELIMINATOR	
14	RB2-3659-000	1	1	PLATE, GROUNDING	
	1			WASHER, WAVE	
16 17	RS5-6239-000 RB1-9051-000		1-	LEVER, FACE-UP	
	RF5-1883-000		2	ARM, SWING	
18	1		1	SPRING, LEAF	
18A	RB1-9067-000			SOLENOID	SL701, J703
19	RH7-5199-000		ų – .		
20	RB1-9072-000		1	GUIDE, PCB, RIGHT	
21	RB1-9074-000		1	GUARD, EDGE HOLDER, CABLE	
22	RB1-9050-000		1		
23	RS5-0949-000		1	GEAR, 24T	
24	RS5-0950-000	1	1	GEAR, 307/35T	
25	RS5-0951-000		1-	GEAR, 31T	
26	R\$5-0952-000		1	GEAR, 207/497	16
27	RS5-0958-000		2	GEAR, 69T	
28	RS5-1300-000		1	BUSHING	
29	RS5-0955-000		1	GEAR, 15T/45T	
30	RS5-0954-000		1	GEAR, 21T	
31	RS5-0953-000		1	GEAR, 28T	
32	RS5-0956-000		1	GEAR, 31T/31T	
33	RB1-9073-000	1	1	GUIDE, PCB, LEFT	- ×
34	RB1-9042-000		1	MOUNT, GUIDE	
35	RH7-1360-000		1	MOTOR, STEPPING, DC24V	M702, J702

KE	NO.	PART NUMBER	RANK	Q' T Y	DESCRIPTION	SERIAL NUMBER / REMARKS
11 -	36	RG5-3836-000		1	DUPLEX PICK-UP SENSOR CABLE	J706, J713
	37	XA9-0547-000		6	SCREW, TP, M3X6	
	38	XA9-0957-000		3	SCREW, TP, M3X4	
	501	XD2-1100-322		2	RING, E	
	502	XD2-1100-502		8	RING, E	
	503	XB6-7300-607		11	SCREW, TP, M3X6	
	504	XB1-2300-407		2	SCREW, MACH., TRUSS HEAD, M3X4	
	505	XB2-6300-807		1	SCREW, W/WASHER, M3X8	
			1			
				+		
					=;	
			-	-		
		*				
		1		1		

FIGURE D90 PCB ASS'Y LOCATION DIAGRAM

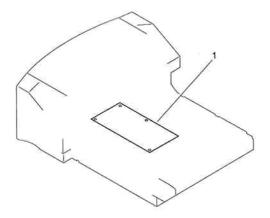


FIGURE & KEY NO.	PART NUMBER	RANK	Q" T Y	DESCRIPTION	SERIAL NUMBER / REMARKS
D90 -	NPN		RF	PCB ASS'Y LOCATION DIAGRAM	
1	RG5-3832-000		1	DUPLEX DRIVER PCB ASS'Y	
		1.0			
		1	1		
			1		
			0		
	+	1			



ENVELOPE FEEDER

ENVELOPE FEEDER EF-52 [R73-5005]


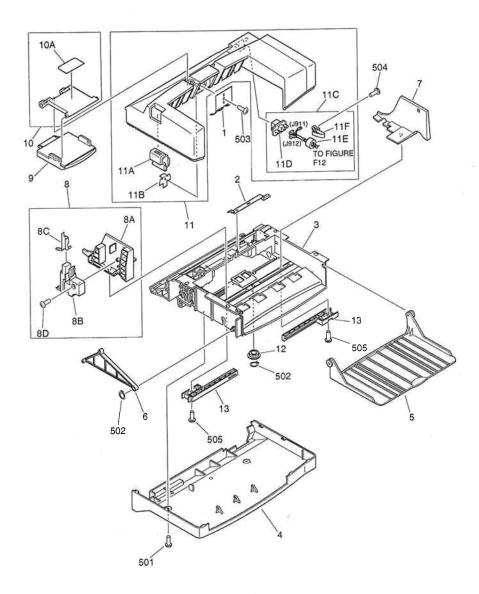


FIGURE F10 EXTERNAL COVERS, PANELS, ETC.



F10-1

FIGURE & KEY NO.	PART NUMBER	EAZK	Q [†] T Y	DESCRIPTION	SERIAL NUMBER / REMARKS
10 -	NPN		RF	EXTERNAL COVERS, PANELS, ETC	
1	RA2-1575-020		1	PLATE, SEPARATION GUIDE	
2	RB1-9117-000		1	PLATE, GROUNDING	
з	RB2-3827-000	Ν	1	FRAME	
4	RB2-3830-000		1	COVER, LOWER	
5	RB2-3834-000		1	TRAY, EXTENSION	
6	RB1-9119-000		1	LEVER, LOCK	
7	RB2-3837-000		1	PLATE, SIDE GUIDE, RIGHT	
8	RG5-4553-000		1	LEFT SIDE GUIDE PLATE ASS'Y	
8A	RB2-3835-000		1	PLATE, SIDE GUIDE, LEFT	
8B	RB2-3836-000		1	LEVER, RELEASE	
8C	RB1-9121-000		1	PLATE, SUPPORT	
8D	XB4-7400-806		1	SCREW, TAPPING, TRUSS HEAD, M4X8	
9	RF5-2799-000		1	WEIGHT	
10	RF5-2800-000		1	ARM, WEIGHT	
10A	RS6-8154-000		1	LABEL, "TRAY"	
11	RG5-4551-000		9	TOP COVER ASS'Y	
11A	RB2-3829-000		1	BUTTON, LOCK	
11B	RB1-9118-000		1	PLATE, GUIDE	
11C	RG5-3831-000		1	ENVELOPE FEEDER CABLE	J901, J911, J912
11D	VS1-6174-006		1	CONNECTOR, 6P	
11E	WE8-5107-000		1	FERRITE CORE	
11F	WT2-5077-000		1	TIE, CABLE	
12	RS5-0973-000		1	GEAR, 16T	
13	RB1-9122-000		2	RACK	
501	XB4-7400-807		5	SCREW, TAPPING, TRUSS HEAD, M4X8	
502	XD2-2100-402		2	RING, GRIP	
503	XB6-7300-807		1	SCREW, TP, M3X8	
504	XB4-7301-009		1	SCREW, TAPPING, TRUSS HEAD, M3X10	
505	XB4-7300-807		2	SCREW, TAPPING, TRUSS HEAD, M3X8	
	1				

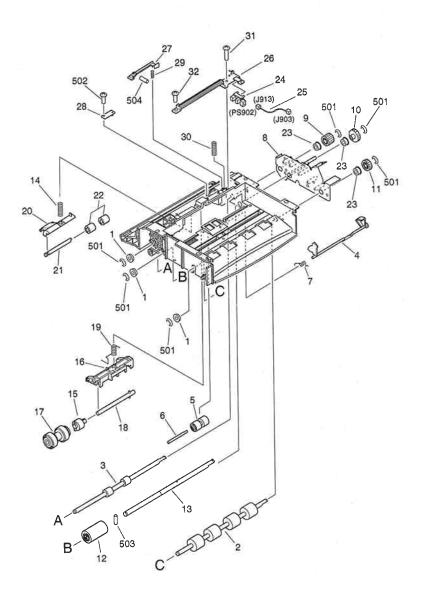


FIGURE & KEY NO,	PART NUMBER	RAZX	Q'TY	DESCRIPTION	SERIAL NUMBER / REMARKS
-11 -	NPN		RF	INTERNAL COMPONENTS 1	
1	RS5-1075-000		3	BUSHING	
2	RB1-9100-000		1	ROLLER, PICK-UP	
3	RB1-9101-000		1	ROLLER, PAPER FEED	
4	RB1-9115-000		3	ARM, PAPER SENSOR	
5	RB1-9123-000		1	ROLLER	
6	RB1-9124-000		1	SHAFT, ROLLER	
7	RB2-2407-000		1	SPRING, TORSION	
8	RF5-2510-000	N	1	PLATE, DRIVE	
9	RS5-0962-000		1	GEAR, 16T	1-11-17 particle Participants \$12.57
10	R\$5-0968-000		1	GEAR, 22T	
11	RS5-0971-000		1	GEAR, 22T	
12	RF5-2513-000		1	ROLLER, PAPER FEED	
13	RB1-9105-000		1	SHAFT, PAPER FEED	
14	RS5-2654-000		1	SPRING, COMPRESSION	
15	RA2-1582-030		1	LIMITER, TORQUE	
16	RB1-9108-000		1	HOLDER, SEPARATION	
17	RF1-3548-000		1	ROLLER, SEPARATION	
18	RF5-2639-000		1	SHAFT, SEPARATION	
19	RS5-2655-000		1	SPRING, COMPRESSION	
20	RB1-9102-000		1-	HOLDER	
21	RB1-9103-000		1	SHAFT	
22	RB1-9104-000		2	ROLLER	
23	RS1-1053-000		3	BUSHING	
24	WG8-5375-000		1	IC, EE-SX1235A-P1, PHOTO INT,	P\$902, J913
25	RG5-4299-000		1	SENSOR CABLE	J903, J913
26	RB2-3491-000		1	HOLDER, SENSOR	
27	RB2-3492-000		1	LEVER, SENSOR	
28	RB2-3493-000		1	PLATE, SUPPORT	
29	RS6-2066-000		1	SPRING, COMPRESSION	
30	RS6-2067-000		1	SPRING, COMPRESSIÓN	
31	XA9-0969-000		1	SCREW, M3X25	
32	XA9-0466-000			SCREW, TP, M3X8	
501	XD2-1100-402		6	RING, E	
502	XB4-7300-809		1	SCREW,TAPPING,TRUSS HEAD,M3X8	
502	XD3-2200-122			PIN, DOWEL	
503	XD3-2200-122 XD3-2300-102			PIN, DOWEL	
00 4	AB0-2000-102				
	- 1			-	



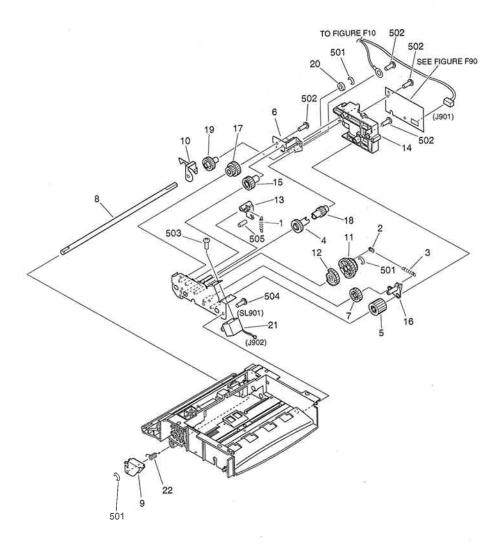


FIGURE & KEY NO.	PART NUMBER	ĤANK	Q T Y	DESCRIPTION	SERIAL NUMBER / REMARKS
-12 -	NPN		RF	INTERNAL COMPONENTS 2	
1	RS5-2657-000		1	SPRING, TENSION	
2	RB1-2190-000		1	COLLAR, SPRING	
3	RS5-2656-000		1	SPRING, TENSION	
4	RS5-0974-000		1	GEAR, 20T	
5	RS5-0970-000		1	GEAR, 24T	1
6	RB1-9090-000		1	PLATE, DRIVE	
7	RS5-0969-000		1	GEAR, 27T	
8	RB1-9096-000		1	SHAFT, LOCK ARM	
9	RB1-9097-000		1	ARM, LOCK, LEFT	
10	RB1-9098-000		1	ARM, LOCK, RIGHT	1
11	RS5-0966-000		1	GEAR, 18T/27T	
12	RS5-0965-000		1	GEAR, 26T	
13	RB1-9112-000		1	CLAW	
14	RB1-9114-000		1	HOLDER, PCB	
15	RS5-0964-000		1	GEAR, 21T	
16	RB1-9116-000		1	HOLDER, SPRING	
17	RS5-0963-000		1	GEAR, 157/24T	
18	RS5-0961-000		1	GEAR, 15T	
19	RS5-0960-000		1	GEAR, 20T	
20	RS1-1053-000		1	BUSHING	
21	RH7-5198-000		1	SOLENOID	SL901, J902
22	RB2-2406-000		4	SPRING, TORSION	
501	XD2-1100-402		3	RING, E	
502	XB6-7300-607		5	SCREW, TP, M3X6	
503	XB6-7300-407		2	SCREW, TP, M3X4	
504	XB4-7400-807		3	SCREW, TAPPING, TRUSS HEAD, M4X8	
505	XD3-1300-802		Ĭ,	PIN, SPRING	
000	XD3-1000-002		Ľ		
		1	1		
		Ι.			
			1		
	1	1	1		
	1				
	1				
	1				1

FIGURE F90 PCB ASS'Y LOCATION DIAGRAM

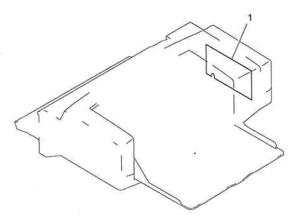


FIGURE & KEY NO.	PART NUMBER	RANK	Q T Y	DESCRIPTION	SERIAL NUMBER / REMARKS
F90 -	NPN		RF	PCB ASS'Y LOCATION DIAGRAM	
1	RG5-3830-000		1	ENVELOPE FEEDER PCB ASS'Y	
		1.000			
			1		
			1		
					· · · · · · · · · · · · · · · · · · ·
		155	127		
	1				

PAPER FEEDER

PAPER FEED UNIT PF-52 [R73-5006]

FIGURE EA ASSEMBLY LOCATION DIAGRAM

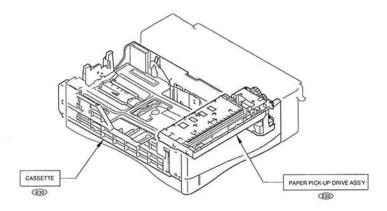
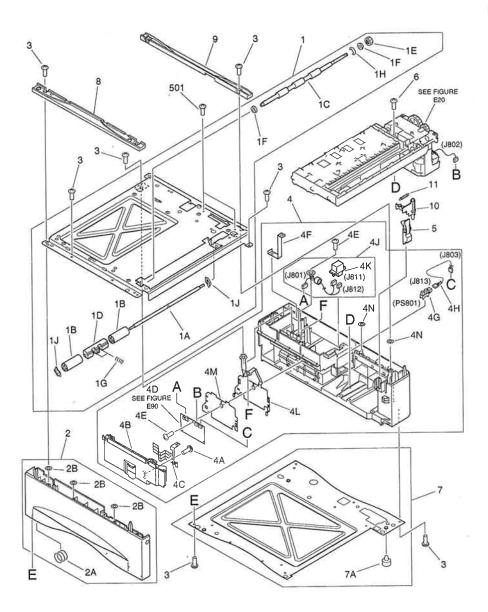
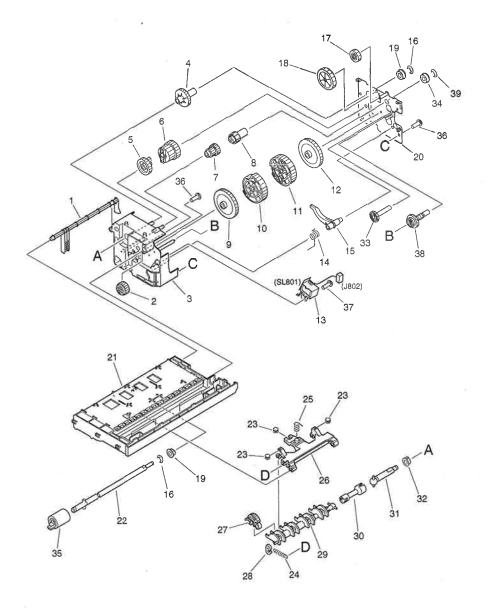


FIGURE E11 INTERNAL COMPONENTS



E11-1

	URE & / NO.	PART NUMBER	XZY:	Q [*] TY	DESCRIPTION	SERIAL NUMBER / REMARKS
11 -		NPN		RF	INTERNAL COMPONENTS	
	1	RG5-2689-000		1	UPPER FRAME ASS'Y	
	1A	RB1-8921-000		1	SHAFT	
	1B	RB1-8922-000		2	ROLLER	
	1C	RB1-8923-000		1	ROLLER, PAPER FEED	
	1D	RB1-8926-000		1	BUSHING	
	1E	RS5-0946-000		1	GEAR, 14T	
	1F	RS5-1309-000		2	BUSHING	
	1G	R\$5-2653-000		2	SPRING, COMPRESSION	
	1H 1	XD2-1100-502		1	RING, E	
	1J	RB1-8934-000		2	BUSHING	
	2	RG5-4669-000		1	LEFT FRAME ASS'Y	
	2A	RS5-2652-000		1	SPRING, COMPRESSION	
	2B	RL6-0002-000		3	WASHER	
	3	FA9-2753-000		19	SCREW, M4X10	
	4	RG5-4668-000		1	RIGHT FRAME ASS'Y	
	4A	XA9-0915-000			SCREW, M3X6	
	4B	RB1-8886-000			COVER, PCB	
	4C	RB1-8887-000			SPRING, LEAF	
	40 4D	RG5-3821-000		1	PAPER FEEDER DRIVER PCB ASS'Y	SEE FIGURE E90
	40 4E	FA9-2753-000		2	SCREW, M4X10	
	4E	RB1-9397-000	1	1	PLATE, GROUNDING, 1	
	4G	WG8-5362-000		1	IC. TLP1241, PHOTO-INTERRUPTER	PS801, J813
	40 4H	RG5-3711-000			PAPER SENSOR CABLE	J803, J813
	4J	RG5-3822-000			PAPER FEEDER CABLE	J801, J811, J812
	40 4K	VS1-6175-006		Ľ	CONNECTOR, 6P	J811, J812
	4K 4L	RB2-3733-000		Ľ.	PLATE, GROUNDING, 2	
	4M	RB2-3734-000		li.	SHEET, INSULATING	
	4N	RL6-0002-000		2	WASHER	
		1			LEVER, RELEASE	
1111	5 6	RB2-3497-000 XA9-0917-000		1-	SCREW, M3X16	
	7	RG5-2670-000		1	LOWER FRAME ASS'Y	
	7 7A	RB1-8107-000	1	3	FOOT	
		RB2-2756-000		1	COVER, GRIP, FRONT	
	8	1		Ji.	COVER, GRIP, REAR	
	9	RB2-2757-000 RB2-2412-000		Ľ.	LEVER, 1	
	10	RS5-2658-000		1	SPRING, TENSION	
	11				SCREW, CT, M3X6	
	501	XB5-2300-609		Ľ	SCREW, CT, MISAG	
			+	÷		
					1	
		1				1

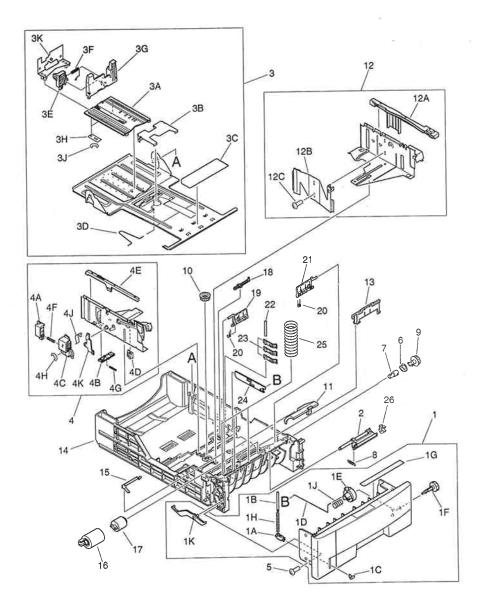


E20-1

1 RB 2 RS 3 RB 4 RS 5 RS 6 RS 7 RS 8 RS 9 RS 10 RS 11 RS 12 RS 13 RH 14 RB 15 RB 16 XD	5-2690-000 1-8879-000 5-0940-000 1-8919-000 5-0938-000 5-0932-000 5-0932-000 5-0935-000 5-0935-000 5-0935-000 5-0934-000 5-5934-000 7-5174-000		1 1 1 1 1 1 1 1	PAPER PICK-UP DRIVE ASS'Y LEVER, SENSOR GEAR, 20T BLOCK, DRIVE GEAR, 31T GEAR, 27T GEAR, 23T/27T GEAR, 14T/18T GEAR, 18T	
2 RS(3 RB 4 RS) 5 RS(6 RS) 7 RS(8 RS) 9 RS(9 RS) 10 RS(11 RS) 12 RS(13 RH 14 RB 15 RB 16 XD	5-0940-000 1-8919-000 5-0936-000 5-0933-000 5-0932-000 5-0939-000 5-0935-000 5-0935-000 5-0934-000 5-0931-000		1 1 1 1 1 1 1	GEAR, 20T BLOCK, DRIVE GEAR, 31T GEAR, 27T GEAR, 23T/27T GEAR, 14T/18T	
3 RB 4 RS: 5 RS: 6 RS: 7 RS: 8 RS: 9 RS: 10 RS: 11 RS: 12 RS: 13 RH 14 RB 15 RB 16 XD	1-8919-000 5-0936-000 5-0932-000 5-0932-000 5-0939-000 5-0935-000 5-0935-000 5-0935-000 5-0934-000 5-0931-000		1 1 1 1 1	BLOCK, DRIVE GEAR, 31T GEAR, 27T GEAR, 23T/27T GEAR, 14T/18T	
4 RS: 5 RS: 6 RS: 7 RS: 8 RS: 9 RS: 10 RS: 11 RS: 12 RS: 13 RH 14 RB 15 RB 16 XD	5-0936-000 5-0933-000 5-0932-000 5-0939-000 5-0975-000 5-0938-000 5-0935-000 5-0934-000 5-0931-000		1 1 1 1	GEAR, 31T GEAR, 27T GEAR, 23T/27T GEAR, 14T/18T	k:
5 RS: 6 RS: 7 RS: 8 RS: 9 RS: 10 RS: 11 RS: 12 RS: 13 RH 14 RB 15 RB 16 XD	5-0933-000 5-0932-000 5-0939-000 5-0975-000 5-0938-000 5-0938-000 5-0934-000 5-0931-000		1 1 1 1	GEAR, 27T GEAR, 23T/27T GEAR, 14T/18T	k:
6 RS: 7 RS: 8 RS: 9 RS: 10 RS: 11 RS: 12 RS: 13 RH 14 RB 15 RB 16 XD	5-0932-000 5-0939-000 5-0975-000 5-0938-000 5-0938-000 5-0934-000 5-0931-000		1 1 1	GEAR, 23T/27T GEAR, 14T/18T	
7 RS: 8 RS: 9 RS: 10 RS: 11 RS: 12 RS: 13 RH 14 RB 15 RB 16 XD	5-0939-000 5-0975-000 5-0938-000 5-0935-000 5-0934-000 5-0931-000		1 1	GEAR, 14T/18T	
8 RS 9 RS 10 RS 11 RS 12 RS 13 RH 14 RB 15 RB 16 XD	5-0975-000 5-0938-000 5-0935-000 5-0934-000 5-0931-000		1		
9 PS: 10 RS: 11 RS: 12 RS: 13 RH 14 RB 15 RB 16 XD	5-0938-000 5-0935-000 5-0934-000 5-0931-000		22 1	GEAR 18T	
10 RS 11 RS 12 RS 13 RH 14 RB 15 RB 16 XD	5-0935-000 5-0934-000 5-0931-000		1	GERH, 101	1
11 RS 12 RS 13 RH 14 RB 15 RB 16 XD	5-0934-000 5-0931-000			GEAR, 53T	
12 RS 13 RH 14 RB 15 RB 16 XD	5-0931-000		1	GEAR, 31T/39T	
13 RH 14 RB 15 RB 16 XD			1	GEAR, 49T	
14 RB 15 RB 16 XD	7-5174-000		3	GEAR, 41T	
15 RB 16 XD			1	SOLENOID	SL801, J802
16 XD	1-8881-000		9	SPRING, TORSION	
	1-8880-000		1	LEVER	
	9-0135-000		2	RING, E	
17 RS	5-0942-000		1	GEAR, 16T	
	5-0943-000		1	GEAR, 31T	
	5-1307-000		2	BUSHING	
20 RF	5-2859-000		1	PLATE, DRIVE	
21 RB	1-8918-000		1	GUIDE	
22 RF	5-2491-000		1	SHAFT, PAPER FEED	
	1-8883-000		3	DAMPER	
	5-2632-000		1	SPRING, TENSION	
	5-2633-000		1	SPRING, COMPRESSION	
	1-8866-000		1	ARM	
	1-8865-000		4	ROLLER	
	1-2190-000		1	COLLAR, SPRING	
	1-8867-000		1	SHAFT, ROLLER	
	1-8877-000	127	11	JOINT	
	31-8868-000		1	SHAFT, DRIVE	
	5-1293-000		1	BUSHING	
	5-0944-000		1	GEAR, 19T	
	35-1308-000		1	BUSHING	
	5-2490-000		1	ROLLER	
1	9-0870-000		5	SCREW, M4X10	
	9-0917-000		1	SCREW, M3X16	
	-5-2512-000		Ľ.	GEAR, RATCHET	
39 XC	09-0134-000		1	RING, E	

COPYRIGHT © 1998 CANON INC.

FIGURE E30 CASSETTE



E30-1

FIGURE & KEY NO,	PART NUMBER	RAZK	Q* T Y	DESCRIPTION	SERIAL NUMBER / REMARKS
E30 -	NPN		RF	CASSETTE	
1	RG5-4671-000		1	FRONT COVER ASS'Y	
1A	RB1-8967-000		1	HOLDER, BLOCK	
1B	RB1-8968-000		1	SHAFT, SENSOR ARM	
1C	RB2-2773-000		1	BLOCK, SENSOR	
1D	RB1-9382-000		1	ROD, SIZE	
1E	RB1-9383-000		1	CLICK, SIZE	
1F	RB1-9384-000		1	DIAL, SIZE	
1G	RS6-8005-000		1	LABEL, SIZE	
1H	RS5-2625-000		1	SPRING, COMPRESSION	
1J	RS5-2982-000		1	SPRING, COMPRESSION	
١K	RB1-8966-000		1	ARM, SENSOR	
2	RF5-2489-000		1	HOLDER	
3	RG5-4672-000		1	PAPER LIFTING PLATE ASS'Y	
ЗA	RB1-9393-000		1	PLATE, GUIDE	
3B	RB1-9372-000		1	PLATE, LENGTH ADJUSTMENT (A5)	
3C	RB1-9394-020		1	SHEET, OPERATION	
30 3D	RB1-9392-000		l.	ROD	
3D 3E	RB1-9374-000		i.	STOPPER	
			1	SPRING, COMPRESSION	
3F 3G	RS5-2981-000 RB1-9371-000		1-	PLATE, LENGTH ADJUSTMENT	
			2	PLATE, REAR	
зH	RB1-8983-000		4		
3J	XD9-0134-000			RING, E	
зк	RF5-2793-000		1	PLATE, SUPPORT, REAR	
4	RG5-2694-000		1		
4A	RB1-9375-000		1	LEVER, SIDE	
4B	RB1-9387-000		1	CLICK, SIDE	
4C	RB1-9389-000		1	LEVER, SIDE STOPPER	-
4D	RB1-8892-000		1	HOLDER, CLAW	
4E	RB1-9388-000		11.	COVER, SIDE	
4F	RS5-2672-000		1	SPRING, COMPRESSION	
4G	RS5-2674-000		1	SPRING, COMPRESSION	
4H	XD9-0136-000		2	RING, E	
4.J	RB1-8981-000		11	SPRING, LEAF	
4K	RB1-8985-000		1	PLATE, STOP, SIDE	
5	XA9-0606-000		2	SCREW, M4X10	
6	RB1-8946-000		1	BUSHING	
7	RB1-8945-000		1	JOINT	
8	RS5-2622-020		1	SPRING, TENSION	1
9	RB1-8948-000		1	GEAR, 22T	
10	RB1-8970-000	T	1	GEAR, 20T	
11	RB2-2775-000		1	COVER	
12	RG5-4288-000		1	RIGHT SIDE LIMIT PLATE ASS'Y	
12A	RB1-9395-000		1	COVER, SIDE	
12B	RB1-9379-000		1	SPRING, LEAF	
12C	XA9-0903-000		2	SCREW, M3X5	
13	RB2-2754-000		1	HOLDER, REAR	
14	RB2-2774-000	N	13	BODY, CASSETTE	
15	RB1-8972-000		1	SPRING, LEAF	
/ 16	RF5-2490-000		1	ROLLER	

FIG	AURE & Y NO.	PART NUMBER	RANK	Q' T Y	DESCRIPTION	SERIAL NUMBER / REMARKS
E30 -	17	RB1-8974-000		1	LIMITER, TORQUE	
	18	RB1-9380-000		1	LEVER, SIZE CAM	
	19	RB1-8961-000		1	ARM, LIFTER, LEFT	
	20	RB1-8973-000		2	SPRING, TORSION	
	21	RB1-8962-000		1	ARM, LIFTER, RIGHT	
	22	RB1-8964-000		1	SHAFT, SIZE ARM	1
	23	RB1-8963-000		3	ARM, SIZE	
	24	RB1-9381-000		1	PLATE	
	25	RS5-2621-000		3	SPRING, COMPRSSION	
	26	RB1-8956-000		1	STOPPER, REAR	
	20	HB1-0350-000				
						-
		25489882552220003	1000	1000		
				<u>-</u>		
				t		1
				1		
				1		
			1			1 2
				+		
						3
		1				1
						· · · ·
		1			1	

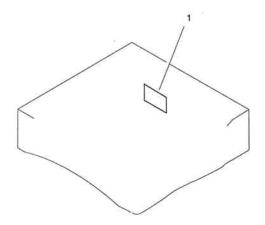


FIGURE & KEY NO.	PART NUMBER	RANK	Q' T Y	DESCRIPTION	SERIAL NUMBER / REMARKS
E90 •	NPN		BF	PCB ASS'Y LOCATION DIAGRAM	
1	RG5-3821-000		1	PAPER FEEDER DRIVER PCB ASS'Y	
					56
			ļ		
		1			





This publication is printed on 100% recycled paper.

